LEA Name : Highlands SD Address : 1500 Pacific Avenue Natrona Heights , PA 15065 County : Allegheny AUN Number : 103024753 LEA Type : SD

Annual Financial Report

Accuracy Certification Statement

For Fiscal Year Ending

6/30/2024

Pennsylvania Department of Education

&

Office of Comptroller Operations

PDE-2056: Intermediate Unit

PDE-2057: School District, AVTS/CTC, Charter School, and Special Program Jointure

CERTIFICATION: By signing this page I agree that the electronic data submitted is a complete and accurate statement of the financial operations and status of the local education agency for the fiscal year. It has been prepared in accordance with generally accepted accounting principles and established Commonwealth of PA reporting guidelines.

Chief School Administrator Signature

Board Secretary Signature

Date (2.18.24 Date

Paul Paradise

Contact Person

(724)226-2400 Ext :5620

Contact Person Telephone Number

pparadise@goldenrams.com

Contact Person E-mail Address

Contact Person Fax Number

Audit Certification

Annual Financial Report:

For Fiscal Year Ending 6/30/2024

(Pursuant to PA School Code Section 218(b))

LEA Name :	Highlands SD
AUN Number :	103024753
County :	Alleghenv

Audit Certification Due: 12/31/2024

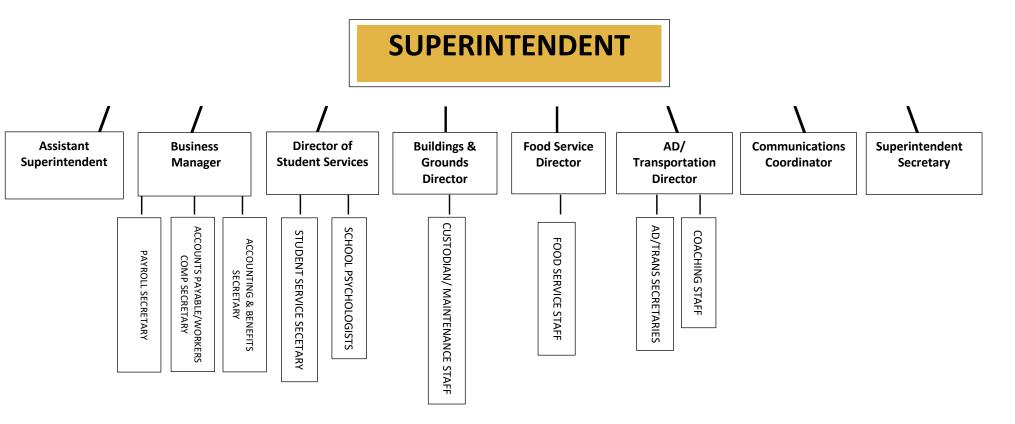
This certification is applicable to the Annual Financial Report data submitted through the Consolidated Financial Reporting System (CFRS).

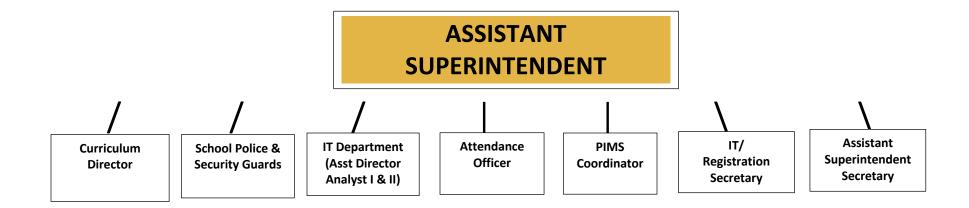
CERTIFICATION: By signing this page I agree that the financial statements of the school have been properly audited as noted above pursuant to Article XXIV, and in the auditor's professional opinion, the Annual Financial Report (PDE-2057) submitted through CFRS is materially consistent with the audited financial statements.

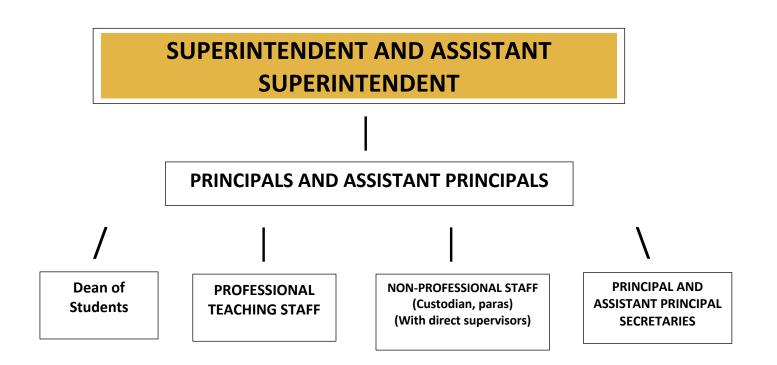
Chief School Administrat	A /	12 8 7 4 Date	Board Secretary		<u> 2.18.24</u> Date
	Paul Paradise			(724)226-2400	Ext :5620
	Contact Person			Contact Person Teleph	none Number
	pparadise@golde	enrams.com			
	Contact Person E-ma	ail Address		Contact Person Fax N	umber



HIGHLANDS SCHOOL DISTRICT ADMINISTRATION ORGANIZATIONAL CHART







12/3/2020

Book	Policy Manual
Section	600 Finances
Title	GASB Statement 34
Code	622
Status	Active
Adopted	February 20, 2017

Purpose

The Board recognizes the need to implement the required accounting and financial reporting standards stipulated by the Pennsylvania Department of Education.

The primary objectives of implementing the Governmental Accounting Standards Board (GASB) Statement 34 are to assure compliance with state requirements, and properly account for both the financial and economic resources of the district.

<u>Authority</u>

Participation of the school district in any such activity shall be in accordance with Board policy.[1][2]

Delegation of Responsibility

The responsibility to coordinate the compilation and preparation of all information necessary to implement this policy is delegated to the Business Manager.

The designated individual shall be responsible for implementing the necessary procedures to establish and maintain a fixed asset inventory, including depreciation schedules. Depreciation shall be computed on a straight-line basis over the useful lives of the assets, using an averaging convention. Normal maintenance and repairs shall be charged to expense as incurred; major renewals and betterments that materially extend the life or increase the value of the asset shall be capitalized. A schedule of accumulated depreciation shall be consistent from year to year. The basis for depreciation, including groups of assets and useful lives, shall be in writing and submitted for review to the Board.

The Business Manager shall prepare the required Management Discussion and Analysis (MD&A). The MD&A shall be in the form required by GASB Statement 34 and shall be submitted to the Board for approval, prior to publication.

Prior to submission of the MD&A for Board approval, the district's independent auditors shall review the MD&A, in accordance with SAS No. 52, "Required Supplementary Information".

Legal

1. 24 P.S. 218 2. 24 P.S. 613

Governmental Accounting Standards Board, Statement No. 34

LEA : 103024753 Highlands SD

Printed 12/30/2024 10:09:59 AM

Val Number	Description	<u>Ju</u>
42330	Expenditure Detail: AFR amount must equal or exceed PDE FAI System amount. 1000-562, AFR Exp Detail: \$2,221,424.00 1000-562, PDE FAI System: \$2,332,920.68	Th pa rep ac 23
50410	SESS - 2140 Psychological Services: SESS Schedule amounts for Special Education vary from prior year by 40% or more. Correct the data or enter a justification.	Th ps 20

SESS Schedule 2140: \$13,848.00 Prior Year SESS Schedule 2140: \$9,743.00

50440 SESS - 2260 Instruction and Curriculum Development Services: SESS Schedule amounts for Special Education vary from prior year by 40% or more. Correct the data or enter a justification.

SESS Schedule 2260: \$25,471.00 Prior Year SESS Schedule 2260: \$17,792.00 **Justification**

The PDE amounts reported for charter school payments is on the cash basis and the amounts reported as expenditures in the AFR is on the accrual basis, portion of amounts withheld in 23/24 were expenditures in the prior year.

The district incurred additional costs for psychological services as fully staffed in 2023/2024.

The district incurred additional costs for curriculum services as fully staffed in 2023/2024.

LEA : 103024753 Highlands SD

Printed 12/30/2024 10:08:08 AM

Page - 1 of 6

Amounts Expressed in Whole Dollars	<u>General Fund</u> (10)	<u>Student Sponsored</u> <u>Activity Fund</u> (21)	Public Purpose Trust (27)	Other Compt Approved (28)	<u>Athletic / Activity</u> (29)
Assets And Deferred Outflows Of Resources					
Assets					
0100 Cash and Cash Equivalents	32,640,692				
0110 Investments					
0120 Taxes Receivable	10,078,945				
0130 Due From Other Funds	1,971,066				
0141 Due From Other Governments	930,211				
0142 State Revenue Receivable	2,334,827				
0143 Federal Revenue Receivable	894,607				
0145 Other Intergovernmental Revenue Receivable					
0146 Due from Primary Government					
0147 Due from Component Unit					
0150 Other Receivables	39,626				
0170 Inventories					
0180 Prepaid Expenses (Expenditures)	410,842				
0190 Other Current Assets					
Total Assets	\$49,300,816				
0910 Deferred Outflows of Resources					
Total Assets And Deferred Outflows Of Resources	\$49,300,816				

LEA : 103024753 Highlands SD

Printed 12/30/2024 10:08:08 AM

Page - 2 of 6

Amounts Expressed in Whole Dollars	<u>Capital Reserve (690, 1850)</u> (<u>31)</u>	<u>Capital Reserve (1431)</u> (32)	<u>Other Capital Projects</u> <u>Fund</u> (39)	<u>Debt Service</u> (40)	<u>Permanent</u> (90)
Assets And Deferred Outflows Of Resources					
Assets					
0100 Cash and Cash Equivalents			5,696,286		
0110 Investments					
0120 Taxes Receivable					
0130 Due From Other Funds					
0141 Due From Other Governments					
0142 State Revenue Receivable					
0143 Federal Revenue Receivable					
0145 Other Intergovernmental Revenue Receivable					
0146 Due from Primary Government					
0147 Due from Component Unit					
0150 Other Receivables					
0170 Inventories					
0180 Prepaid Expenses (Expenditures)					
0190 Other Current Assets					
Total Assets			\$5,696,286		
0910 Deferred Outflows of Resources					
Total Assets And Deferred Outflows Of Resources			\$5,696,286		

LEA: 103024753 Highlands SD

Printed 12/30/2024 10:08:08 AM

Amounts Expressed in Whole Dollars	<u>Total Governmental</u> <u>Funds</u>
Assets And Deferred Outflows Of Resources	
Assets	
0100 Cash and Cash Equivalents	38,336,978
0110 Investments	
0120 Taxes Receivable	10,078,945
0130 Due From Other Funds	1,971,066
0141 Due From Other Governments	930,211
0142 State Revenue Receivable	2,334,827
0143 Federal Revenue Receivable	894,607
0145 Other Intergovernmental Revenue Receivable	
0146 Due from Primary Government	
0147 Due from Component Unit	
0150 Other Receivables	39,626
0170 Inventories	
0180 Prepaid Expenses (Expenditures)	410,842
0190 Other Current Assets	
Total Assets	\$54,997,102
0910 Deferred Outflows of Resources	
Total Assets And Deferred Outflows Of Resources	\$54,997,102

Page - 3 of 6

LEA : 103024753 Highlands SD

Printed 12/30/2024 10:08:08 AM

Page - 4 of 6

Amounts Expressed in Whole Dollars	<u>General Fund</u> (10)	<u>Student Sponsored</u> <u>Activity Fund</u> (21)	Public Purpose Trust (27)	Other Compt Approved (28)	<u>Athletic / Activity</u> (29)
Liabilities And Deferred Inflows Of Resources And Fund Balances		<u> </u>			
Liabilities					
0400 Due to Other Funds	108,315				
0411 Due to Other Governments					
0412 Due to Primary Government					
0413 Due to Component Unit					
0420 Accounts Payable	633,546				
0430 Contracts Payable					
0440 Current Portion of Long-Term Debt					
0450 Short-Term Payables					
0461 Accrued Salaries and Benefits	3,342,738				
0462 Payroll Deductions and Withholding	1,489,998				
0480 Unearned Revenues	700,301				
0490 Other Current Liabilities					
Total Liabilities	\$6,274,898				
0950 Deferred Inflows of Resources	9,846,103				
Fund Balances					
0810 Nonspendable Fund Balance	410,842				
0820 Restricted Fund Balance					
0830 Committed Fund Balance	3,572,031				
0840 Assigned Fund Balance	14,915,341				
0850 Unassigned Fund Balance	14,281,601				
Total Fund Balances	\$33,179,815				
Total Liabilities, Deferred Inflows Of Resources And Fund Balances	\$\$49,300,816				

LEA: 103024753 Highlands SD

Printed 12/30/2024 10:08:08 AM

Page - 5 of 6

Amounts Expressed in Whole Dollars	<u>Capital Reserve (690, 1850)</u> (<u>31)</u> (31)	Capital Reserve (1431) (32)	<u>Other Capital Projects</u> <u>Fund</u> (39)	<u>Debt Service</u> (40)	<u>Permanent</u> (90)
Liabilities And Deferred Inflows Of Resources And Fund Balances					
Liabilities					
0400 Due to Other Funds			1,971,066		
0411 Due to Other Governments					
0412 Due to Primary Government					
0413 Due to Component Unit					
0420 Accounts Payable					
0430 Contracts Payable			733,100		
0440 Current Portion of Long-Term Debt					
0450 Short-Term Payables					
0461 Accrued Salaries and Benefits					
0462 Payroll Deductions and Withholding					
0480 Unearned Revenues					
0490 Other Current Liabilities					
Total Liabilities			\$2,704,166		
0950 Deferred Inflows of Resources					
Fund Balances					
0810 Nonspendable Fund Balance					
0820 Restricted Fund Balance			2,992,120		
0830 Committed Fund Balance					
0840 Assigned Fund Balance					
0850 Unassigned Fund Balance					
Total Fund Balances			\$2,992,120		
Total Liabilities, Deferred Inflows Of Resources And Fund Balances			\$5,696,286		

LEA: 103024753 Highlands SD

Printed 12/30/2024 10:08:08 AM

Liabilities Lofferred Inflows Of Resources And Fund Balances Liabilities Liabilities 0400 Due to Other Funds 2,079,381 0411 Due to Other Governments 2,079,381 0412 Due to Other Governments 2,079,381 0413 Due to Other Government 413 0414 Due to Component Unit 633,546 0420 Accounts Payable 633,546 0430 Contracts Payable 733,100 0440 Current Portion of Long-Term Debt 733,100 0450 Short-Term Payables 3,342,738 0461 Accrued Salaries and Benefits 3,342,738 0462 Payroll Deductions and Withholding 1,489,998 0463 Unearned Revenues 700,301 0490 Other Current Liabilities \$8,979,064 Fund Liabilities \$8,879,064 0950 Deferred Inflows of Resources 9,846,103 Fund Balance 410,842 0810 Nonspendable Fund Balance 410,842 0820 Restricted Fund Balance 2,992,120 0830 Committed Fund Balance 3,572,031 0840 Assigned Fund Balance 3,572,031	Amounts Expressed in Whole Dollars	<u>Total Governmental</u> <u>Funds</u>
Automatication2,079,3810400Due to Other Funds2,079,3810411Due to Other Governments40412Due to Primary Government50413Due to Component Unit50420Accounts Payable633,5460430Contracts Payable733,1000440Current Portion of Long-Term Debt733,1000450Short-Term Payables3,342,7380461Accrued Salaries and Benefits3,342,7380462Payroll Deductions and Withholding1,489,9980480Unearned Revenues700,3010490Other Current Liabilities\$8,979,064Fund Liabilities\$8,979,0640950Deferred Inflows of Resources9,846,103Fund Balance0810Nonspendable Fund Balance410,8420820Restricted Fund Balance2,992,1200830Committed Fund Balance3,572,031		
0411Due to Other Governments0412Due to Primary Government0413Due to Component Unit0420Accounts Payable0430Contracts Payable0440Current Portion of Long-Term Debt0450Short-Term Payables0461Accrued Salaries and Benefits0462Payroll Deductions and Withholding0480Unearned Revenues0490Other Current Liabilities\$8,979,0640950Deferred Inflows of Resources9,846,103\$4,9930810Nonspendable Fund Balance410,8420820Restricted Fund Balance2,992,1200830Committed Fund Balance3,572,031		
0412Due to Primary Government0413Due to Component Unit0420Accounts Payable633,5460430Contracts Payable733,1000440Current Portion of Long-Term Debt733,1000450Short-Term Payables733,1000461Accrued Salaries and Benefits3,342,7380462Payroll Deductions and Withholding1,489,9980480Unearned Revenues700,3010490Other Current Liabilities \$8,979,064 Fund Liabilities\$8,979,0640950Deferred Inflows of Resources9,846,103Fund Balances0810Nonspendable Fund Balance410,8420820Restricted Fund Balance2,992,1200830Committed Fund Balance3,572,031	0400 Due to Other Funds	2,079,381
0413Due to Component Unit0420Accounts Payable633,5460430Contracts Payable733,1000440Current Portion of Long-Term Debt700,0000450Short-Term Payables3,342,7380461Accrued Salaries and Benefits3,342,7380462Payroll Deductions and Withholding1,489,9980460Unearned Revenues700,3010490Other Current Liabilities88,979,064Fortal Liabilities\$8,979,0640950Deferred Inflows of Resources9,846,103Fund Balance410,8420810Nonspendable Fund Balance410,8420820Restricted Fund Balance2,992,1200830Committed Fund Balance3,572,031	0411 Due to Other Governments	
0420Accounts Payable633,5460430Contracts Payable733,1000440Current Portion of Long-Term Debt733,1000450Short-Term Payables3,342,7380461Accrued Salaries and Benefits3,342,7380462Payroll Deductions and Withholding1,489,9980462Payroll Deductions and Withholding700,3010490Other Current Liabilities700,3010490Other Current Liabilities\$8,979,0640950Deferred Inflows of Resources9,846,103Fund Balance410,8420810Nonspendable Fund Balance410,8420820Restricted Fund Balance2,992,1200830Committed Fund Balance3,572,031	0412 Due to Primary Government	
0430Contracts Payable733,1000440Current Portion of Long-Term Debt	0413 Due to Component Unit	
0440Current Portion of Long-Term Debt0450Short-Term Payables0461Accrued Salaries and Benefits0462Payroll Deductions and Withholding0462Payroll Deductions and Withholding0480Unearned Revenues0490Other Current Liabilities Stort Form PayablesStort Form Payables 0461Accrued Salaries and Benefits0462Payroll Deductions and Withholding0480Unearned Revenues0480Unearned Revenues0490Other Current Liabilities Stort Form PayablesStort Form PayablesStort Form PayablesStort Form PayablesOther Current LiabilitiesStort Form PayablesOther Current LiabilitiesStort Ford Balances 9,846,103 Fund Balances 0810Nonspendable Fund Balance0820Restricted Fund Balance0830Committed Fund Balance0830Committed Fund Balance0830Committed Fund Balance	0420 Accounts Payable	633,546
0450Short-Term Payables0461Accrued Salaries and Benefits3,342,7380462Payroll Deductions and Withholding1,489,9980480Unearned Revenues700,3010490Other Current Liabilities700,301 Total LiabilitiesSk979,064 0950Deferred Inflows of Resources9,846,103 Fund Balances 0810Nonspendable Fund Balance410,8420820Restricted Fund Balance2,992,1200830Committed Fund Balance3,572,031	0430 Contracts Payable	733,100
0461 Accrued Salaries and Benefits3,342,7380462 Payroll Deductions and Withholding1,489,9980480 Unearned Revenues700,3010490 Other Current Liabilities700,301 Total Liabilities\$8,979,064 0950 Deferred Inflows of Resources9,846,103 Fund Balances 0810 Nonspendable Fund Balance410,8420820 Restricted Fund Balance2,992,1200830 Committed Fund Balance3,572,031	0440 Current Portion of Long-Term Debt	
0462Payroll Deductions and Withholding1,489,9980480Unearned Revenues700,3010490Other Current Liabilities700,301 Total LiabilitiesStatus\$8,979,064 0950Deferred Inflows of Resources9,846,103 Fund Balances 0810Nonspendable Fund Balance410,8420820Restricted Fund Balance2,992,1200830Committed Fund Balance3,572,031	0450 Short-Term Payables	
0480 Unearned Revenues700,3010490 Other Current Liabilities\$8,979,0640950 Deferred Inflows of Resources9,846,103Fund Balances910,8420810 Nonspendable Fund Balance410,8420820 Restricted Fund Balance2,992,1200830 Committed Fund Balance3,572,031	0461 Accrued Salaries and Benefits	3,342,738
0490 Other Current LiabilitiesTotal Liabilities\$8,979,0640950 Deferred Inflows of Resources9,846,103Fund Balances410,8420810 Nonspendable Fund Balance2,992,1200820 Restricted Fund Balance2,992,1200830 Committed Fund Balance3,572,031	0462 Payroll Deductions and Withholding	1,489,998
Total Liabilities\$8,979,0640950 Deferred Inflows of Resources9,846,103Fund Balances410,8420810 Nonspendable Fund Balance410,8420820 Restricted Fund Balance2,992,1200830 Committed Fund Balance3,572,031	0480 Unearned Revenues	700,301
0950 Deferred Inflows of Resources9,846,103Fund Balances410,8420810 Nonspendable Fund Balance410,8420820 Restricted Fund Balance2,992,1200830 Committed Fund Balance3,572,031	0490 Other Current Liabilities	
Fund Balances0810 Nonspendable Fund Balance410,8420820 Restricted Fund Balance2,992,1200830 Committed Fund Balance3,572,031	Total Liabilities	\$8,979,064
0810Nonspendable Fund Balance410,8420820Restricted Fund Balance2,992,1200830Committed Fund Balance3,572,031	0950 Deferred Inflows of Resources	9,846,103
0820 Restricted Fund Balance2,992,1200830 Committed Fund Balance3,572,031	Fund Balances	
0830 Committed Fund Balance3,572,031	0810 Nonspendable Fund Balance	410,842
	0820 Restricted Fund Balance	2,992,120
0840 Assigned Fund Balance 14,915,341	0830 Committed Fund Balance	3,572,031
	0840 Assigned Fund Balance	14,915,341
0850 Unassigned Fund Balance 14,281,601	0850 Unassigned Fund Balance	14,281,601
Total Fund Balances \$36,171,935		\$36,171,935
Total Liabilities, Deferred Inflows Of Resources And Fund Balances \$54,997,102	Total Liabilities, Deferred Inflows Of Resources And Fund Balances	\$54,997,102

Page - 6 of 6

LEA : 103024753 Highlands SD

Printed 12/30/2024 10:08:17 AM

Page - 1 of 6

Amounts Expressed in Whole Dollars	<u>General Fund</u> (10)	<u>Student Sponsored</u> <u>Activity Fund</u> (21)	Public Purpose Trust (27)	<u>Other Compt Approved</u> (28)	<u>Athletic / Activity</u> (29)
Revenues		<u>(21)</u>			
6000 Revenue from Local Sources	23,772,612				
7000 Revenue from State Sources	27,345,693				
8000 Revenue from Federal Sources	7,731,557				
Total Revenues	\$58,849,862				
Expenditures					
1000 Instruction	30,194,529				
2000 Support Services	15,529,040				
3000 Operation of Non-Instructional Services	791,135				
4000 Facilities Acquisition, Construction and Improvement Services	1,630,450				
5110 Debt Service	3,734,783				
5130 Refund of Prior Year Revenues / Receipts	12,544				
5140 Leases and Other Right-to-Use Arrangements	182,398				
Total Expenditures	\$52,074,879				
Excess (Deficiency) Of Revenues Over Expenditures	\$6,774,983				
Other Financing Sources (Uses)					

9110 Face Value of Bonds Issued

9120 Proceeds from Refunding of Bonds

9130 Bond Premiums

9200 Proceeds from Extended Term Financing, Leases, and Other Rightto-Use Arrangements

9300 Interfund Transfers - IN

9400 Sale of or Compensation for Loss of Fixed Assets

9710 Transfers from Component Units

9720 Transfers from Primary Governments

9910 Other Financing Sources Not Listed in the 9000 Series

9990 Insurance Recoveries

5120 Debt Service – Refunded Bonds

5150 Bond Discounts

5200 Interfund Transfers - Out

5300 Transfers Out to Component Units/Primary Governments

Total Other Financing Sources (Uses)

LEA : 103024753 Highlands SD Printed 12/30/2024 10:08:17 AM

Page - 2 of 6

Amounts Expressed in Whole Dollars	<u>Capital Reserve (690.</u> <u>1850)</u> (<u>31)</u>	<u>Capital Reserve (1431)</u> (<u>32)</u>	<u>Other Capital Projects</u> <u>Fund</u> (39)	<u>Debt Service</u> (40)	<u>Permanent</u> (90)
Revenues					
6000 Revenue from Local Sources			609,972		
7000 Revenue from State Sources					
8000 Revenue from Federal Sources			854,522		
Total Revenues			\$1,464,494		
Expenditures					
1000 Instruction					
2000 Support Services					
3000 Operation of Non-Instructional Services					
4000 Facilities Acquisition, Construction and Improvement Services			20,227,251		
5110 Debt Service					
5130 Refund of Prior Year Revenues / Receipts					
5140 Leases and Other Right-to-Use Arrangements					
Total Expenditures			\$20,227,251		
Excess (Deficiency) Of Revenues Over Expenditures			(\$18,762,757)		
Other Financing Sources (Uses)					
9110 Face Value of Bonds Issued					
9120 Proceeds from Refunding of Bonds					
9130 Bond Premiums					
9200 Proceeds from Extended Term Financing, Leases, and Other Right- to-Use Arrangements					
9300 Interfund Transfers - IN					
9400 Sale of or Compensation for Loss of Fixed Assets					
9710 Transfers from Component Units					
9720 Transfers from Primary Governments					
9910 Other Financing Sources Not Listed in the 9000 Series					
9990 Insurance Recoveries					
5120 Debt Service – Refunded Bonds					
5150 Bond Discounts					
5200 Interfund Transfers – Out					
5300 Transfers Out to Component Units/Primary Governments					
Total Other Financing Sources (Uses)					

LEA: 103024753 Highlands SD

Printed 12/30/2024 10:08:17 AM

Page - 3 of 6

Amounts Expressed in Whole Dollars	<u>Total Governmental</u> <u>Funds</u>
Revenues	
6000 Revenue from Local Sources	24,382,584
7000 Revenue from State Sources	27,345,693
8000 Revenue from Federal Sources	8,586,079
Total Revenues	\$60,314,356
Expenditures	
1000 Instruction	30,194,529
2000 Support Services	15,529,040
3000 Operation of Non-Instructional Services	791,135
4000 Facilities Acquisition, Construction and Improvement Services	21,857,701
5110 Debt Service	3,734,783
5130 Refund of Prior Year Revenues / Receipts	12,544
5140 Leases and Other Right-to-Use Arrangements	182,398
Total Expenditures	\$72,302,130
Excess (Deficiency) Of Revenues Over Expenditures	(\$11,987,774)

Other Financing Sources (Uses)

9110 Face Value of Bonds Issued

9120 Proceeds from Refunding of Bonds

9130 Bond Premiums

9200 Proceeds from Extended Term Financing, Leases, and Other Rightto-Use Arrangements

9300 Interfund Transfers - IN

9400 Sale of or Compensation for Loss of Fixed Assets

- 9710 Transfers from Component Units
- 9720 Transfers from Primary Governments

9910 Other Financing Sources Not Listed in the 9000 Series

- 9990 Insurance Recoveries
- 5120 Debt Service Refunded Bonds
- 5150 Bond Discounts
- 5200 Interfund Transfers Out
- 5300 Transfers Out to Component Units/Primary Governments

Total Other Financing Sources (Uses)

LEA: 103024753 Highlands SD

Printed 12/30/2024 10:08:17 AM

Statement of Revenues, Expenditures, and Changes in Fund Balances - Governmental Funds (REG)

Page - 4 of 6

Amounts Expressed in Whole Dollars	<u>General Fund</u> (10)	Student Sponsored Activity Fund (21)	Public Purpose Trust (27)	Other Compt Approved (28)	<u>Athletic / Activity</u> (29)
Special And Extraordinary Items					
9920 Special Items – Gains					
9930 Extraordinary Items – Gains					
5520 Special Items – Losses					
5530 Extraordinary Items – Losses					
Net Channe In Fund Delances	¢c 774 000				
Net Change In Fund Balances	\$6,774,983				
Fund Balance					

0001 Fund Balance - Beginning of Fiscal Year	26,404,832
Fund Balance - End Of Year	\$33,179,815

Page 16

- 5 of 6

Printed 12/30/2024 10:08:17 AM					Page - 5 of 6
Amounts Expressed in Whole Dollars	<u>Capital Reserve (690, 1850)</u> (31)	<u>Capital Reserve (1431)</u> (<u>32)</u>	<u>Other Capital Projects</u> <u>Fund</u> (39)	<u>Debt Service</u> (40)	<u>Permanent</u> (90)
Special And Extraordinary Items					

Special And Extraordinary Items

LEA: 103024753 Highlands SD

- 9920 Special Items Gains
- 9930 Extraordinary Items Gains
- 5520 Special Items Losses
- 5530 Extraordinary Items Losses

Net Change In Fund Balances	(\$18,762,757)
Fund Balance	
0001 Fund Balance - Beginning of Fiscal Year	21,754,877
Fund Balance - End Of Year	\$2,992,120

LEA: 103024753 Highlands SD

Printed 12/30/2024 10:08:17 AM

Page - 6 of 6

Amounts Expressed in Whole Dollars	<u>Total Governmental</u> <u>Funds</u>
Special And Extraordinary Items	
9920 Special Items – Gains	
9930 Extraordinary Items – Gains	
5520 Special Items – Losses	
5530 Extraordinary Items – Losses	
Net Change In Fund Balances	(\$11,987,774)
Fund Balance	
0001 Fund Balance - Beginning of Fiscal Year	48,159,709
Fund Balance - End Of Year	\$36,171,935

LEA : 103024753 Highlands SD

Printed 12/30/2024 10:08:19 AM

Page - 1 of 2

Amounts Expressed in Whole Dollars	Food Service (51)	<u>Child Care</u> <u>Other</u> Operations (52)	Enterprise TOTAL (58)	Internal Service (60)
Assets And Deferred Outflows Of Resources		—		
Current Assets				
0100 Cash and Cash Equivalents	92,936		92,936	
0110 Investments				
0130 Due From Other Funds	108,315		108,315	
0141 Due From Other Governments				
0142 State Revenue Receivable	8,780		8,780	
0143 Federal Revenue Receivable	212,360		212,360	
0146 Due from Primary Government				
0147 Due from Component Unit				
0150 Other Receivables				
0170 Inventories	27,417		27,417	
0180 Prepaid Expenses (Expenditures)				
0190 Other Current Assets				
Total Current Assets	\$449,808		\$449,808	
Noncurrent Assets				
0211 Land				
0212 Site Improvements (Net)				
0220 Buildings and Building Improvements (Net)				
0230 Tangible Property and Intangible Right-To-Use Assets (Net)	68,970		68,970	
0250 Construction in Progress				
0260 Long Term Prepayments				
0290 Other Noncurrent Assets				
Total Noncurrent Assets	\$68,970		\$68,970	
0910 Deferred Outflows of Resources	214,792		214,792	
Total Assets And Deferred Outflows Of Resources	\$733,570		\$733,570	

LEA: 103024753 Highlands SD

Printed 12/30/2024 10:08:19 AM

Page - 2 of 2

Amounts Expressed in Whole Dollars	Food Service (51)	<u>Child Care</u> <u>Operations</u> (52)	<u>Other Enterprise</u> (58)	TOTAL	Internal Service (60)
Liabilities And Deferred Inflows Of Resources And Net Position					
Current Liabilities					
0400 Due to Other Funds					
0411 Due to Other Governments					
0413 Due to Component Unit					
0420 Accounts Payable	10,593			10,593	
0430 Contracts Payable					
0440 Current Portion of Long-Term Debt					
0450 Short-Term Payables					
0461 Accrued Salaries and Benefits	74,246			74,246	
0462 Payroll Deductions and Withholding					
0480 Unearned Revenues	6,839			6,839	
0490 Other Current Liabilities	2,799			2,799	
Total Current Liabilities	\$94,477			\$94,477	
Noncurrent Liabilities					
0510 Bonds Payable					
0520 Extended-Term Financing Agreements Payable					
0530 Lease and Other Right-To-Use Obligations					
0540 Accumulated Compensated Absences					
0550 Authority Lease Obligations					
0560 Other Post-Employment Benefits (OPEB)	48,147			48,147	
0570 Net Pension Liability	1,188,954			1,188,954	
0599 Other Noncurrent Liabilities					
Total Noncurrent Liabilities	\$1,237,101			\$1,237,101	
Total Liabilities	\$1,331,578			\$1,331,578	
0950 Deferred Inflows of Resources	160,621			160,621	
Net Position					
0791 Net Investment in Capital Assets	68,970			68,970	
0008 Restricted Net Position (0792 – 0798)					
0799 Unrestricted Net Position	(827,599)			(827,599)	
Total Net Position	(\$758,629)			(\$758,629)	
Total Liabilities And Deferred Inflows Of Resources And Net Position	\$733,570			\$733,570	

LEA : 103024753 Highlands SD Printed 12/30/2024 10:08:21 AM

Page - 1 of 2

Amounts Expressed in Whole Dollars	<u>Food Service</u> (<u>51)</u>	<u>Child Care Operations</u> (52)	<u>Other Enterprise</u> (58)	TOTAL	Internal Service (60)
Operating Revenues					
6600 Food Service Revenue	34,343			34,343	
0071 Charges for Services					
0072 Other Operating Revenue					
Total Operating Revenues	\$34,343			\$34,343	
Operating Expenses					
100 Personnel Services – Salaries	434,606			434,606	
200 Personnel Services – Employee Benefits	209,063			209,063	
300 Purchased Professional and Technical Services	5,171			5,171	
400 Purchased Property Services	35,229			35,229	
500 Other Purchased Services					
600 Supplies	752,894			752,894	
740 Depreciation	14,085			14,085	
770 Amortization Expense					
810 Dues and Fees	928			928	
880 Refunds of Prior Years' Receipts	83,061			83,061	
890 Miscellaneous Expenditures					
Total Operating Expenses	\$1,535,037			\$1,535,037	
Operating Income (Loss)	(\$1,500,694)			(\$1,500,694)	
Non Operating Revenues (Expenses)					
6500 Earnings on Investments					
6830 Federal Revenue from Intermediary Sources					
6920 Contributions and Donations from Private Sources					
6930 Gains or Losses on Sale of Fixed Assets					
6991 Refunds of a Prior Year Expenditure					
7000 Revenue from State Sources	136,855			136,855	
8000 Revenue from Federal Sources	1,583,790			1,583,790	
9990 Insurance Recoveries					
820 Claims and Judgments Against the LEA					
830 Interest					
TOTAL Non Operating Revenues (Expenses)	\$1,720,645			\$1,720,645	
Income (Loss) Before Contributions And Transfers	\$219,951			\$219,951	

Highlands SD

LEA: 103024753

Printed 12/30/2024 10:08:21 AM

Statement of Revenues, Expenses, and Changes in Fund Net Position - Proprietary Funds (REP)

Page - 2 of 2

Amounts Expressed in Whole Dollars	<u>Food Service</u> (51)	Child Care Operations (52)	<u>Other Enterprise</u> (58)	TOTAL	Internal Service (60)
Contributions, Transfers, and Special and Extraordinary Items	·		·		
5200 Interfund Transfers – Out					
5300 Transfers Out to Component Units/Primary Governments					
5520 Special Items – Losses					ļ
5530 Extraordinary Items – Losses					
9300 Interfund Transfers - IN					
9500 Capital Contributions					
9700 Transfers IN From Component Units/Primary Governments					
9920 Special Items – Gains					
9930 Extraordinary Items – Gains					
Change In Net Position	\$219,951			\$219,951	
0002 Net Position - Beginning of Fiscal Year	(978,580)			(978,580)	
0003 Accounting Changes / Residual Equity Transfers					
Net Position - End Of Year	(\$758,629)			(\$758,629)	

0044 Proceeds from Sale and Maturity of Inv Securities

Statement of Cash Flows - Proprietary Funds (CFP)

Page - 1 of 4

LEA: 103024753 Highlands SD

Printed 12/30/2024 10:08:30 AM

Amounts Expressed in Whole Dollars	Food Service (51)	Child Care Operations (52)	<u>Other Enterprise</u> (58)	TOTAL	Internal Service(60)
Cash Flows From Operating Activities					
0011 Cash Receipts From Users	33,665			33,665	
0012 Cash Receipts From Assessments Made to Other Funds					
0013 Cash Receipts From Earnings on Investments					
0014 Cash Receipts From Other Operating Revenue					
0015 Cash Payments To Employees For Services	661,409			661,409	
0016 Cash Payments For Insurance Claims					
0017 Cash Payments To Suppliers For Goods and Services	682,053			682,053	
0018 Cash Payments For Other Operating Expenses	928			928	
Net Cash Provided By (Used For) Operating Activities	(\$1,310,725)			(\$1,310,725)	
Cash Flows From Non-Capital Financing Activities					
0021 Receipts From Local Sources - 6000					
0022 Receipts From State Sources - 7000	130,351			130,351	
0023 Receipts From Federal Sources -8000	1,293,105			1,293,105	
0024 Notes and Loans Received (Repaid)					
0025 Interest Paid on Notes/Loans - 5100-830					
0026 Operating Transfers In (Out)/Residual Equity Trans					
0027 Operating Transfers In (Out) Primary Government / Comp Unit					
0028 Receipts From Refund of Prior Year Expenditures - 6991					
0029 Special and Extraordinary Gains (losses)					
0030 Receipts from Insurance Recoveries -9990					
Net Cash Prov By (Used for) Non-Capital Financing Activities	\$1,423,456			\$1,423,456	
Cash Flows From Capital and Related Financing Activities					
0031 Payments For Fac Acq, Const, and Imp - 4000	(14,000)			(14,000)	
0032 Proceeds from Disposal of Capital Assets					
0033 Proceeds From Extended Term Financing - 9200					
0034 Principal Paid on Financing Agreements					
0035 Interest Paid on Financing Agreements - 5100-830					
0036 (Inc) Dec in Contributed Capital					
Net Cash Prov By (Used for) Capital and Related Financing Activities	(\$14,000)			(\$14,000)	
Cash Flows From Investing Activities					
0041 Earnings on Investments - 6500					
0042 Purchase of Inv Securities / Deposits to Inv Pools					
0043 Receipts From Investment Pool Withdrawals					

2023-2024 PDE-2057 Annual Financial Report - 06/30/2024 Fiscal Year	End	Statement of Cash Flows - Proprietary Funds (CFP)
LEA : 103024753 Highlands SD		
Printed 12/30/2024 10:08:30 AM		Page - 2 of 4
0045 Loans Received (Paid)	(67,529)	(67,529)
Net Cash Prov By (Used for) Investing Activities	(\$67,529)	(\$67,529)

LEA : 103024753 Highlands SD

Printed 12/30/2024 10:08:30 AM

Page - 3 of 4

Number Reserve Decreases (in Cash and Cash Equivalents Beginning of Year 31,202 60.004 631,734 61,734 Cash and Cash Equivalents Beginning of Year 61,734 61,734 62,733 Cash and Cash Equivalents at Year End 592,936 592,936 592,936 Reconcilitation of Operating Income (Loss) To Net Cash Provided by (Yued For) Operating Activities (1,500,694) (1,500,694) Adjustments 14,085 14,085 14,085 0005 Operating Income (Loss) per REP (1,500,694) 122,384 122,384 0005 Operating no Net Amorization 14,085 122,384 122,384 0005 (Inc) Decin Inventories (0120-0150) 0056 (Inc) Decin Inventories (0120-0150) 0056 (Inc) Decin Prepaid Equivalents 40,085 0005 (Inc) Decin Inventories (0170) (6,047) (6,047) 0005 (Inc) Decin Prepaid Equivalents Assets 0059 (Inc) Decin Inventories (0170) (17,740) 0005 Inc (Dec) In Accounts Recearble (0120-0150) (5,096) (5,096) (5,096) 0005 (Inc) Decin Trepaid Equivalents Assets 0059 (Inc) Decin Prepaid Equivalent Assets (17,740) (17,740) (17,740) (17,740) (17,740) (17,740)		<u>Food Service</u> (51)	Child Care Operations (52)	<u>Other Enterprise</u> (58)	<u>TOTAL</u>	Internal Service (60)
Cash and Cash Equivalents at Year End \$92,936 \$92,936 Reconciliation of Operating Income (Loss) To Net Cash Provided by Usead For) Operating Activities (1,500,694) (1,500,694) 0005 Operating Income (Loss) to Net Cash Provided by Usead For) Operating Activities (1,500,694) (1,500,694) Adjustments (1,500,694) (1,500,694) (1,500,694) 005 Operating Income (Loss) to Net Cash Provision for Uncollectible Accounts (1,600,694) (1,600,694) 005 Oher Adjustments 12,234 12,234 (1,600,694) Effect of Changes in Assets, Liabilities, Deferred Outflows and Deferred Inflows (6,047) (6,047) 0055 (Inc) Dec In Netorios (0170) (6,047) (6,047) 0055 (Inc) Dec In Netorios (0170) (6,047) (6,047) 0055 (Inc) Dec In Oreguid Expenses (0180) (5,066) (5,066) 0056 (Inc) Dec In Oreguid Expenses (0180) (5,066) (6,047) 0055 Incole in Accounts Payable (0400-0450) (5,066) (5,066) (6,07) 0056 Inc) Dec In Orter Orter Noncurrent Assets (7,740) (7,740) (7,7	Net Increase (Decrease) in Cash Flows	31,202			31,202	
Percentiliation of Operating Income (Loss) To Net Cash Provided Bry Operating Income (Loss) For REP (1.500.694) Adjustments 14.085 0051 Depreciation and Net Amorizzation 14.085 0052 Provision for Uncollecible Accounts 122.384 0053 Other Adjustments 122.384 0053 Other Adjustments 122.384 0053 Other Adjustments 122.384 0054 (Inc) Dec In Accounts Receivable (0120-0150) 055 0055 Advances to Other Funds 66.047) 0056 (Inc) Dec In Inventories (0170) (6.047) 0055 (Inc) Dec In Inventories (0170) (6.047) 0056 (Inc) Dec In Onner Current or Noncurrent Assetts 066 0056 (Inc) Dec In Accounts Receivable (0120-0150) (5.096) 0056 (Inc) Dec In Current or Noncurrent Assetts 066 0056 (Inc) Dec In Current or Noncurrent Assetts 066 0056 (Inc) Dec In Accounts Papable (0400-0450) (5.096) (5.096) 0056 (Inc) Dec) In Accrued Salaries/Benefits (0461) (17.740) (17.740) 0056 (Inc) Dec) In Oner C	0004 Cash and Cash Equivalents Beginning of Year	61,734			61,734	
Provided For Operating Activities (150,694) (150,694) 005 Operating Income (Loss) per REP (150,694) (1,00,694) Abjustments 14,085 14,085 005 Depreciation and Net Amoritzation 14,085 14,085 0053 Other Adjustments 122,384 22,384 Effect of Langes in Assets, Liabilities, Deferred Outlows and Deferred 6,047 6,047 0055 Achacousts Receivable (0120-0150) (6,047) (6,047) 0055 (Inc) Dec In Accounts Receivable (0120-0150) (6,047) (6,047) 0055 (Inc) Dec In Inventories (0170) (6,047) (6,047) 0055 (Inc) Dec In Other Funds (5,066) (6,047) 0055 (Inc) Dec In Other Consten Statisties (5,066) (5,066) 0055 (Inc) Dec In Other Consten Statisties (0570) 78,281 (74,740) (74,740) 0056 Inc (Dec) In Net Pension Liabilities (0570) 78,281 (76,78) (76,78) (76,78) (76,78) (76,78) (76,78) (76,78) (76,78) (76,78) (76,78) (76,78) (76,78) (76,78) (76,78) (76,78) </td <td>Cash and Cash Equivalents at Year End</td> <td>\$92,936</td> <td></td> <td></td> <td>\$92,936</td> <td></td>	Cash and Cash Equivalents at Year End	\$92,936			\$92,936	
Provided For Operating Activities (150,694) (150,694) 005 Operating Income (Loss) per REP (150,694) (1,00,694) Abjustments 14,085 14,085 005 Depreciation and Net Amoritzation 14,085 14,085 0053 Other Adjustments 122,384 22,384 Effect of Langes in Assets, Liabilities, Deferred Outlows and Deferred 6,047 6,047 0055 Achacousts Receivable (0120-0150) (6,047) (6,047) 0055 (Inc) Dec In Accounts Receivable (0120-0150) (6,047) (6,047) 0055 (Inc) Dec In Inventories (0170) (6,047) (6,047) 0055 (Inc) Dec In Other Funds (5,066) (6,047) 0055 (Inc) Dec In Other Consten Statisties (5,066) (5,066) 0055 (Inc) Dec In Other Consten Statisties (0570) 78,281 (74,740) (74,740) 0056 Inc (Dec) In Net Pension Liabilities (0570) 78,281 (76,78) (76,78) (76,78) (76,78) (76,78) (76,78) (76,78) (76,78) (76,78) (76,78) (76,78) (76,78) (76,78) (76,78) (76,78) </td <td></td> <td></td> <td></td> <td></td> <td></td> <td></td>						
Adjustments Image: Control of Control	Reconciliation of Operating Income (Loss) To Net Cash Provided by (Used For) Operating Activities					
0051 Depreciation and Net Amortization 14,085 14,085 0052 Provision for Uncollectible Accounts 22,384 122,384 0053 Other Adjustments 122,384 122,384 Fifted: Unsages in Assets, Liabilities, Defered Outflows and Defered 0054 (Inc) Dec In Accounts Reseivable (0120-0150) 6,6047 0055 Advances to Other Funds 6,6047 0055 (Inc) Dec In Inventories (0170) (6,047) (6,047) 0054 (Inc) Dec In Orecounts Reseivable (0120-0150) (6,047) (6,047) 0055 Inclo Dec In Inventories (0170) (6,047) (6,047) 0055 Inclo Dec In Inventories (0170) (5,096) (5,096) 0056 Inc Dec) In Accounds Baarles/Bonefits (0461) (17,740) (17,740) 0056 Inc Dec) In Net Pension Liabilities (0570) 78,281 78,281 0056 Inc Dec) In Outer Postemp Benefit Oblig (0560) 4,780 4,780 0056 Inc Dec) In Outer Postemp Benefit Oblig (0560) 4,780 4,780 0056 Inc Dec) In Outer Postemp Benefit Oblig (0560) 4,780 4,780 0056 Inc Dec) In O	0005 Operating Income (Loss) per REP	(1,500,694)			(1,500,694)	
0052 Provision for Uncollectible Accounts 0053 Other Adjustments 122,384 Effective Charges in Assets, Liabilities, Deferred Outflows and Deferred 0054 Inc) Dec In Accounts Receivable (0120-0150) 0055 Advances to Other Funds 6,647 0056 Inc) Dec in Inventories (0170) (6,047) 0057 Inc) Dec in Other Current or Noncurrent Assets 6,647 0058 Inc) Dec in Other Current or Noncurrent Assets 6,647 0059 Inc Dec) in Accounts Payable (0400-0450) (5,096) 0050 Inc Dec) in Accounts Payable (0400-0450) (5,096) 0050 Inc Dec) in Accounts Payable (0400-0450) (5,096) 0050 Inc Dec) in Net Pension Liabilities (0570) 78,281 0050 Inc Dec) in Other Postemp Denet Itility (0462) (678) 0051 Inc Dec) in Other Current or Noncurrent Liabilities (678) 0052 Inc Dec) in Other Current or Noncurrent Liabilities <t< td=""><td>Adjustments</td><td></td><td></td><td></td><td></td><td></td></t<>	Adjustments					
0053 Other Adjustments 122,384 122,384 Bit Assets, Liabilities, Defered Outflows and Defered 0054 (Inc) Dec In Ascounts Receivable (0120-0150)	0051 Depreciation and Net Amortization	14,085			14,085	
Effect of Langes in Assets, Liabilities, Deferred Outflows and Deferred 0054 (inc) Dec in Accounts Receivable (0120-0150) 0055 Advances to Other Funds 0056 (inc) Dec in Inventories (0170) (6,047) 0057 (inc) Dec in Inventories (0170) (6,047) 0058 (inc) Dec in Inventories (0170) (6,047) 0057 (inc) Dec in Other Current or Noncurrent Assets (inc) Dec in Other Current or Noncurrent Assets 0059 Inc Dec in Accounts Payable (0400-0450) (5,096) (5,096) 0060 Inc Dec in Accured Salaries/Benefits (0461) (17,740) (17,740) 0061 Inc Dec in Other Ponsion Liabilities (0570) 78,281 78,281 0062 Inc Dec in Other Ponsion Benefit Oblig (0560) 4,780 78,281 0061 Inc Dec in Other Current or Noncurrent Liabilities (678) (678) 0062 Inc Dec in Unearend Revenue (0480) (678) (678) 0063 Inc Dec in Other Current or Noncurrent Liabilities (678) (678) 0063 Inc Dec in Other Current or Noncurrent Liabilities (678) (678) 0063 Inc Dec in Other Current or Noncurrent Liabilities (678)	0052 Provision for Uncollectible Accounts					
Inflows 0054 (inc) Dec in Accounts Receivable (0120-0150) 0055 Advances to Other Funds 0056 (inc) Dec in Inventories (0170) (6,047) 0057 (inc) Dec in Inventories (0170) (6,047) 0058 (inc) Dec in Inventories (0170) (6,047) 0059 (inc) Dec in Inventories (0170) (6,047) 0058 (inc) Dec in Other Current or Noncurrent Assets (6,047) 0059 Inc (Dec) in Accounts Payable (0400-0450) (5,096) 0050 Inc (Dec) in Accounts Payable (0400-0450) (5,096) 0050 Inc (Dec) in Accrued Salaries/Benefits (0461) (17,740) 0050 Inc (Dec) in Net Pension Liabilities (0570) 78,281 0050 Inc (Dec) in Other Postemp Benefit Oblig (0560) 4,780 0051 Inc (Dec) in Other Revenue (0480) (678) 0052 Inc (Dec) in Unearned Revenue (0480) (678) 0053 In (Dec) in Other Current or Noncurrent Liabilities (678) 0053 Inc (Dec) in Other Current or Noncurrent Liabilities (678) 0053 Inc (Dec) in Other Current or Noncurrent Liabilities (678) 0050 Inc (0053 Other Adjustments	122,384			122,384	
0055 Advances to Other Funds (6,047) 0056 (Inc) Dec in Inventories (0170) (6,047) 0057 (Inc) Dec in Prepaid Expenses (0180) (6,047) 0058 (Inc) Dec in Other Current or Noncurrent Assets (6,047) 0059 Deferred Outflows (0910) (5,096) 0059 Inc (Dec) in Accounts Payable (0400-0450) (5,096) 0050 Inc (Dec) in Accounts Payable (0400-0450) (17,740) 0056 Inc (Dec) in Net Pension Liabilities (0570) 78,281 0056 Inc (Dec) in Other Postemp Benefit Oblig (0560) 4,780 0051 Inc (Dec) in Payroll Deductions/Withholding (0462) (678) 0052 Inc (Dec) in Other Current or Noncurrent Liabilities (678) 0053 Inc (Dec) in Other Current or Noncurrent Liabilities (678) 0053 Inc (Dec) in Other Current or Noncurrent Liabilities (678) 0053 Inc (Dec) in Other Current or Noncurrent Liabilities (678) 0054 Deferred Inflows (0950) (5189,66)						
0056 (nc) Dec in Inventories (0170) (6,047) 0057 (nc) Dec in Prepaid Expenses (0180) (7 0058 (nc) Dec in Other Current or Noncurrent Assets (7 0064 Deferred Outflows (0910) (5,096) 0059 Inc (Dec in Accounts Payable (0400-0450) (5,096) 0060 Inc (Dec in Accounts Payable (0400-0450) (17,740) 0061 Inc (Dec in Net Pension Liabilities (0570) 78,281 0066 Inc (Dec in Other Postemp Benefit Oblig (0560) 4,780 0061 Inc (Dec in Net Pension Liabilities (0570) (678) 0062 Inc (Dec in Unearned Revenue (0480) (678) 0063 Inc (Dec in Other Current or Noncurrent Liabilities (678) 0063 Inc (Dec in Other Current or Noncurrent Liabilities (678) 0063 Inc (Dec in Other Current or Noncurrent Liabilities (678) 0063 Inc (Dec in Other Current or Noncurrent Liabilities (678) 0063 Inc (Dec in Other Current or Noncurrent Liabilities (678) 0064 Inc (Dec) in Other Current or Noncurrent Liabilities (678) 0065 Inc (Dec) in Other Current or Noncurrent Liabilities (678)	0054 (Inc) Dec In Accounts Receivable (0120-0150)					
0057 (Inc) Dec in Prepaid Expenses (0180)	0055 Advances to Other Funds					
0058(Inc) Dec in Other Current or Noncurrent Assets0064Deferred Outflows (0910)0059Inc (Dec) in Accounts Payable (0400-0450)(5,096)0060Inc (Dec) in Accound Salaries/Benefits (0461)(17,740)0061Inc (Dec) in Net Pension Liabilities (0570)78,2810066Inc (Dec) in Other Postemp Benefit Oblig (0560)4,7800061Inc (Dec) in Other Postemp Benefit Oblig (0560)(678)0062Inc (Dec) in Unearned Revenue (0480)(678)0063Inc (Dec) in Other Current or Noncurrent Liabilities0065Inc (Dec) in Other Current or Noncurrent Liabilities0067Deferred Inflows (0950)	0056 (Inc) Dec in Inventories (0170)	(6,047)			(6,047)	
0064Deferred Outflows (0910)0059Inc (Dec) in Accounts Payable (0400-0450)(5,096)0060Inc (Dec) in Accrued Salaries/Benefits (0461)(17,740)0065Inc (Dec) in Net Pension Liabilities (0570)78,2810066Inc (Dec) in Other Postemp Benefit Oblig (0560)4,7800061Inc (Dec) in Other Postemp Benefit Oblig (0560)4,7800062Inc (Dec) in Payroll Deductions/Withholding (0462)0063Inc (Dec) in Unearned Revenue (0480)(678)0063Inc (Dec) in Other Current or Noncurrent Liabilities0067Deferred Inflows (0950)	0057 (Inc) Dec in Prepaid Expenses (0180)					
0059Inc (Dec) in Accounts Payable (0400-0450)(5,096)(5,096)0060Inc (Dec) in Accrued Salaries/Benefits (0461)(17,740)(17,740)0065Inc (Dec) in Net Pension Liabilities (0570)78,28178,2810066Inc (Dec) in Other Postemp Benefit Oblig (0560)4,7804,7800061Inc (Dec) in Payroll Deductions/Withholding (0462)(678)(678)0062Inc (Dec) in Other Current or Noncurrent Liabilities(678)(678)0063Inc (Dec) in Other Current or Noncurrent Liabilities(748)(748)0064Deferred Inflows (0950)(678)(678)007Deferred Inflows (0950)\$189,969\$189,969	0058 (Inc) Dec in Other Current or Noncurrent Assets					
0060 Inc (Dec) in Accrued Salaries/Benefits (0461) (17,740) (17,740) 0065 Inc (Dec) in Net Pension Liabilities (0570) 78,281 78,281 0066 Inc (Dec) in Other Postemp Benefit Oblig (0560) 4,780 4,780 0061 Inc (Dec) in Payroll Deductions/Withholding (0462) (678) (678) 0063 Inc (Dec) in Other Current or Noncurrent Liabilities (678) (678) 0063 Inc (Dec) in Other Current or Noncurrent Liabilities (678) (678) 0067 Deferred Inflows (0950) \$189,969 \$189,969	0064 Deferred Outflows (0910)					
0065Inc (Dec) in Net Pension Liabilities (0570)78,28178,2810066Inc (Dec) in Other Postemp Benefit Oblig (0560)4,7804,7800061Inc (Dec) in Payroll Deductions/Withholding (0462)(678)(678)0062Inc (Dec) in Unearned Revenue (0480)(678)(678)0063Inc (Dec) in Other Current or Noncurrent Liabilities(678)(678)0067Deferred Inflows (0950)\$189,969\$189,969	0059 Inc (Dec) in Accounts Payable (0400-0450)	(5,096)			(5,096)	
0066Inc (Dec) in Other Postemp Benefit Oblig (0560)4,7800061Inc (Dec) in Payroll Deductions/Withholding (0462)0062Inc (Dec) in Unearned Revenue (0480)(678)0063Inc (Dec) in Other Current or Noncurrent Liabilities0067Deferred Inflows (0950) Total Adjustments 0068\$189,969	0060 Inc (Dec) in Accrued Salaries/Benefits (0461)	(17,740)			(17,740)	
0061Inc (Dec) in Payroll Deductions/Withholding (0462)0062Inc (Dec) in Unearned Revenue (0480)0063Inc (Dec) in Other Current or Noncurrent Liabilities0067Deferred Inflows (0950)Total Adjustments1005\$189,969	0065 Inc (Dec) in Net Pension Liabilities (0570)	78,281			78,281	
0062Inc (Dec) in Unearned Revenue (0480)(678)0063Inc (Dec) in Other Current or Noncurrent Liabilities 0067(678)0067Deferred Inflows (0950)\$189,969\$189,969	0066 Inc (Dec) in Other Postemp Benefit Oblig (0560)	4,780			4,780	
0063 Inc (Dec) in Other Current or Noncurrent Liabilities 0067 Deferred Inflows (0950) Total Adjustments \$189,969	0061 Inc (Dec) in Payroll Deductions/Withholding (0462)					
0067 Deferred Inflows (0950) Total Adjustments \$189,969 \$189,969	0062 Inc (Dec) in Unearned Revenue (0480)	(678)			(678)	
Total Adjustments \$189,969 \$189,969	0063 Inc (Dec) in Other Current or Noncurrent Liabilities					
	0067 Deferred Inflows (0950)					
Cash Provided By (Used for) Total (\$1,310,725) (\$1,310,725)	Total Adjustments	\$189,969			\$189,969	
	Cash Provided By (Used for) Total	(\$1,310,725)			(\$1,310,725)	

LEA : 103024753 Highlands SD

Printed 12/30/2024 10:08:30 AM

Page - 4 of 4

COMBINED STATEMENT OF CASH FLOWS

SCHEDULE OF NONCASH INVESTING, CAPITAL, AND FINANCING ACTIVITIES

Explanation of Transaction and Balance Sheet Effect	Amount
During the year ended June 30, 2024 the School District received \$121,759 of USDA Donated Commodities in the food service fund	121,759
Total	\$121,759

LEA: 103024753 Highlands SD

Printed 12/30/2024 10:08:34 AM

Page -	1	of 4	
--------	---	------	--

Amounts Expressed in Whole Dollars	Private Purpose Trust (71)	Investment Trust (72)	Pension Trust (73)	Student Activity Custodial (81)
Assets And Deferred Outflows Of Resources				
Assets				
0100 Cash and Cash Equivalents	14,248			47,262
0110 Investments				
0130 Due From Other Funds				
0140 Due from Other Governments, Primary Government and Component Units				
0150 Other Receivables				
0170 Inventories				
0180 Prepaid Expenses (Expenditures)				
0190 Other Current Assets				
0220 Buildings and Building Improvements (Net)				
0230 Tangible Property and Intangible Right-To-Use Assets (Net)				
Total Assets	\$14,248			\$47,262
0910 Deferred Outflows of Resources				
Total Assets And Deferred Outflows Of Resources	\$14,248			\$47,262

LEA : 103024753 Highlands SD

Printed 12/30/2024 10:08:34 AM

Amounts Expressed in Whole Dollars	<u>Other Custodial</u> (89)	Fiduciary Component Units (98)	Total Fiduciary Funds
Assets And Deferred Outflows Of Resources			
Assets			
0100 Cash and Cash Equivalents			61,510
0110 Investments			
0130 Due From Other Funds			
0140 Due from Other Governments, Primary Government and Component Units			
0150 Other Receivables			
0170 Inventories			
0180 Prepaid Expenses (Expenditures)			
0190 Other Current Assets			
0220 Buildings and Building Improvements (Net)			
0230 Tangible Property and Intangible Right-To-Use Assets (Net)			
Total Assets			\$61,510
0910 Deferred Outflows of Resources			
Total Assets And Deferred Outflows Of Resources			\$61,510

Page - 2 of 4

LEA: 103024753 Highlands SD

Page - 3 of 4

Printed 12/30/2024 10:08:34 AM				Page - 3 of 4
Amounts Expressed in Whole Dollars	Private Purpose Trust (71)	Investment Trust (72)	Pension Trust (73)	Student Activity Custodial (81)
Liabilities, Deferred Inflows Of Resources And Net Position				
Liabilities				
0400 Due to Other Funds				
0410 Due to Other Governments, Primary Government and Com Units	ponent			
0420 Accounts Payable				
0430 Contracts Payable				
0450 Short-Term Payables				
0460 Payroll Accruals and Withholdings				
0480 Unearned Revenues				
0490 Other Current Liabilities				
Total Liabilities				
0950 Deferred Inflows of Resources				
Net Position				
0791 Net Investment in Capital Assets				
0009 Restricted Net Position (0792 – 0798)	14,248			47,262
0799 Unrestricted Net Position				
Total Net Position	\$14,248			\$47,262
Total Liabilities, Deferred Inflows Of Resources And Net Position	\$14,248			\$47,262

Page - 4 of 4

LEA: 103024753 Highlands SD

Printed 12/30/2024 10:08:34 AM

Amounts Expressed in Whole Dollars	<u>Other Custodial</u> (89)	<u>Fiduciary Component Units</u> (<u>98)</u>	Total Fiduciary Funds
Liabilities, Deferred Inflows Of Resources And Net Position			
Liabilities			
0400 Due to Other Funds			
0410 Due to Other Governments, Primary Government and Component Units			
0420 Accounts Payable			
0430 Contracts Payable			
0450 Short-Term Payables			
0460 Payroll Accruals and Withholdings			
0480 Unearned Revenues			
0490 Other Current Liabilities			
Total Liabilities			
0950 Deferred Inflows of Resources			
Net Position			
0791 Net Investment in Capital Assets			
0009 Restricted Net Position (0792 – 0798)			61,510
0799 Unrestricted Net Position			
Total Net Position			\$61,510
Total Liabilities, Deferred Inflows Of Resources And Net Position			\$61,510

LEA: 103024753 Highlands SD

Printed 12/30/2024 10:08:35 AM

Amounts Expressed in Whole Dollars	Private Purpose Trust (71)	<u>Investment Trust</u> <u>(72)</u>	<u>Pension Trust</u> (73)	<u>Student Activity</u> <u>Custodial</u> (81)	Other Custodial Fiduciary Co (89)	<u>mponent</u> <u>Units</u> (98)
Additions						
0091 Gifts and Contributions						
0095 Net Investment Earnings				359		
0092 Other Additions				79,967		
Deductions						
0093 Scholarships Awarded						
0094 Other Deductions				80,666		
Change In Net Position				(\$340)		
0006 Net Position – Beginning of Fiscal Year	14,248			47,602		
0007 Net Position Held in Trust for Pension Benefits						
Net Position - End of Fiscal Year	\$14,248			\$47,262		

LEA: 103024753 Highlands SD

Printed 12/30/2024 10:08:35 AM

Amounts Expressed in Whole Dollars	<u>Total Fiduciary</u> <u>Funds</u>
Additions	
0091 Gifts and Contributions	
0095 Net Investment Earnings	359
0092 Other Additions	79,967
Deductions	
0093 Scholarships Awarded	
0094 Other Deductions	80,666
Change In Net Position	(\$340)
0006 Net Position – Beginning of Fiscal Year	61,850
0007 Net Position Held in Trust for Pension Benefits	
Net Position - End of Fiscal Year	\$61,510

Page - 2 of 2

Detail of Governmental Fund Revenues and Other Financing Sources - (REV)

LEA: 103024753 Highlands SD

Printed 12/30/2024 10:08:37 AM

Page - 1 of 3

	Revenue Reported In Current Year	Current Year <u>Tax Accrual</u>	Prior Year <u>Tax Accrual</u>	Taxes Collected In Current Year
Revenue from Local Sources				
6111 Current Real Estate Taxes	17,078,616.00		92,754.00	17,171,370.00
6113 Public Utility Realty Taxes	19,812.00			19,812.00
6114 Payments in Lieu of Current Taxes - State / Local	36,684.00			36,684.00
6120 Current Per Capita Taxes, Section 679	46,061.00			46,061.00
6141 Current Act 511 Per Capita Taxes	44,248.00			44,248.00
6143 Current Act 511 Local Services Taxes	30,863.00	109.00	99.00	30,853.00
6151 Current Act 511 Earned Income Taxes	2,434,498.00	15,601.00	10,718.00	2,429,615.00
6153 Current Act 511 Real Estate Transfer Taxes	199,416.00	18,079.00	22,357.00	203,694.00
6411 Delinquent Real Estate Taxes	1,171,288.00	199,053.00	534,323.00	1,506,558.00
6500 Earnings on Investments	1,504,849.00			
6700 Revenues from LEA Activities	40,944.00			
6831 Federal Revenue Received from Other Pennsylvania Public LEAs	223,928.00			
6832 Federal IDEA Revenue Received as Pass Through	597,930.00			
6890 Other Revenue from Intermediary Sources	12,524.00			
6910 Rentals	2,079.00			
6920 Contributions and Donations from Private Sources	86,820.00			
6942 Summer School Tuition	12,208.00			
6961 Transportation Services Provided Other Pennsylvania LEAs	80,894.00			
6991 Refunds of a Prior Year Expenditure	88,322.00			
6999 Other Revenues Not Specified Above	60,628.00			
TOTAL Revenue from Local Sources	\$23,772,612.00	\$232,842.00	\$660,251.00	\$21,488,895.00

Revenue Reported In Current Year

Revenue from State Sources		
7111 Basic Education Funding-Formula	14,593,625.00	
7160 Tuition for Orphans Subsidy	117,626.00	
7271 Special Education funds for School-Aged Pupils	2,644,228.00	
7292 Pre-K Counts	620,298.00	
7311 Pupil Transportation Subsidy	1,117,595.00	
7312 Nonpublic and Charter School Pupil Transportation Subsidy	60,060.00	
7330 Health Services (Medical, Dental, Nurse, Act 25)	41,876.00	
7340 State Property Tax Reduction Allocation	1,633,927.00	
7361 School Safety and Security Grants	211,810.00	
7369 Other Safe School Grants	60,000.00	
7505 Ready to Learn Block Grant	460,757.00	
7599 Other State Revenue Not Listed Elsewhere in the 7000 Series	50,000.00	
7810 State Share of Social Security and Medicare Taxes	967,066.00	
7820 State Share of Retirement Contributions	4,766,825.00	
TOTAL Revenue from State Sources	\$27,345,693.00	

Revenue Reported In Current Year

Revenue from Federal Sources				
8514 Title I - Improving the Academic Achievement of the Disadvantaged	1,045,559.00			
8515 Title II - Preparing, Training, and Recruiting High Quality Teachers and Principals	46,902.00			
8517 Title IV - 21st Century Schools	74,884.00			
8743 ESSER II - Elementary and Secondary School Emergency Relief Fund	1,226,850.00			
8744 ARP ESSER - Elementary and Secondary School Emergency Relief Fund	5,065,130.00			
8751 ARP ESSER Learning Loss	87,060.00			
8752 ARP ESSER Summer Programs	68,153.00			
8753 ARP ESSER Afterschool Programs	68,153.00			
8755 ARP ESSER Emergency Relief for Other Educational Entities	41,781.00			
8820 Medical Assistance Reimbursement for Administrative Claiming (Quarterly) Program	7,085.00			
TOTAL Revenue from Federal Sources	\$7,731,557.00			
TOTAL FROM ALL SOURCES	\$58,849,862.00	\$232,842.00	\$660,251.00	\$21,488,895.00

LEA: 103024753 Highlands SD

Printed 12/30/2024 10:08:39 AM

	<u>General Fund (10)</u>	Student Sponsored Activity Fund (21)	<u>Public Purpose</u> <u>Trust (27)</u>	Other Compt Approved (28)	<u>Athletic / Activity</u> (29)	<u>Capital Reserve</u> (690, 1850) (31)
6000 Revenue from Local Sources						
6111 Current Real Estate Taxes	17,078,616.00					
6113 Public Utility Realty Taxes	19,812.00					
6114 Payments in Lieu of Current Taxes - State / Local	36,684.00					
6120 Current Per Capita Taxes, Section 679	46,061.00					
6141 Current Act 511 Per Capita Taxes	44,248.00					
6143 Current Act 511 Local Services Taxes	30,863.00					
6151 Current Act 511 Earned Income Taxes	2,434,498.00					
6153 Current Act 511 Real Estate Transfer Taxes	199,416.00					
6411 Delinquent Real Estate Taxes	1,171,288.00					
6500 Earnings on Investments	1,504,849.00					
6700 Revenues from LEA Activities	40,944.00					
6831 Federal Revenue Received from Other Pennsylvania Public LEAs	223,928.00					
6832 Federal IDEA Revenue Received as Pass Through	597,930.00					
6890 Other Revenue from Intermediary Sources	12,524.00					
6910 Rentals	2,079.00					
6920 Contributions and Donations from Private Sources	86,820.00					
6942 Summer School Tuition	12,208.00					
6961 Transportation Services Provided Other Pennsylvania LEAs	80,894.00					
6991 Refunds of a Prior Year Expenditure	88,322.00					
6999 Other Revenues Not Specified Above	60,628.00					
6000 Total Revenue from Local Sources	\$23,772,612.00					
7000 Revenue from State Sources						
7111 Basic Education Funding-Formula	14,593,625.00					
7160 Tuition for Orphans Subsidy	117,626.00					
7271 Special Education funds for School-Aged Pupils	2,644,228.00					
7292 Pre-K Counts	620,298.00					
7311 Pupil Transportation Subsidy	1,117,595.00					
7312 Nonpublic and Charter School Pupil Transportation Subsidy	60,060.00					
7330 Health Services (Medical, Dental, Nurse, Act 25)	41,876.00					
7340 State Property Tax Reduction Allocation	1,633,927.00					
7361 School Safety and Security Grants	211,810.00					
7369 Other Safe School Grants	60,000.00					
7505 Ready to Learn Block Grant	460,757.00					
7599 Other State Revenue Not Listed Elsewhere in the 7000 Series	50,000.00					
7810 State Share of Social Security and Medicare Taxes	967,066.00					

LEA : 103024753 Highlands SD

Printed 12/30/2024 10:08:39 AM

	<u>Capital Reserve</u> (1431) (32)	Other Capital Projects Fund (39)	Debt Service (40)	Permanent (90)	<u>Total</u>
6000 Revenue from Local Sources					
6111 Current Real Estate Taxes					17,078,616.00
6113 Public Utility Realty Taxes					19,812.00
6114 Payments in Lieu of Current Taxes - State / Local					36,684.00
6120 Current Per Capita Taxes, Section 679					46,061.00
6141 Current Act 511 Per Capita Taxes					44,248.00
6143 Current Act 511 Local Services Taxes					30,863.00
6151 Current Act 511 Earned Income Taxes					2,434,498.00
6153 Current Act 511 Real Estate Transfer Taxes					199,416.00
6411 Delinquent Real Estate Taxes					1,171,288.00
6500 Earnings on Investments		609,972.00			2,114,821.00
6700 Revenues from LEA Activities					40,944.00
6831 Federal Revenue Received from Other Pennsylvania Public LEAs					223,928.00
6832 Federal IDEA Revenue Received as Pass Through					597,930.00
6890 Other Revenue from Intermediary Sources					12,524.00
6910 Rentals					2,079.00
6920 Contributions and Donations from Private Sources					86,820.00
6942 Summer School Tuition					12,208.00
6961 Transportation Services Provided Other Pennsylvania LEAs					80,894.00
6991 Refunds of a Prior Year Expenditure					88,322.00
6999 Other Revenues Not Specified Above					60,628.00
6000 Total Revenue from Local Sources		\$609,972.00			\$24,382,584.00
7000 Revenue from State Sources					
7111 Basic Education Funding-Formula					14,593,625.00
7160 Tuition for Orphans Subsidy					117,626.00
7271 Special Education funds for School-Aged Pupils					2,644,228.00
7292 Pre-K Counts					620,298.00
7311 Pupil Transportation Subsidy					1,117,595.00
7312 Nonpublic and Charter School Pupil Transportation Subsidy					60,060.00
7330 Health Services (Medical, Dental, Nurse, Act 25)					41,876.00
7340 State Property Tax Reduction Allocation					1,633,927.00
7361 School Safety and Security Grants					211,810.00
7369 Other Safe School Grants					60,000.00
7505 Ready to Learn Block Grant					460,757.00
7599 Other State Revenue Not Listed Elsewhere in the 7000 Series					50,000.00
7810 State Share of Social Security and Medicare Taxes					967,066.00

LEA : 103024753 Highlands SD

Printed 12/30/2024 10:08:39 AM

Page -	3 of 4
--------	--------

	General Fund (10)	Student Sponsored Activity Fund (21)	Public Purpose Trust (27)	Other Compt Approved (28)	<u>Athletic / Activity</u> (29)	<u>Capital Reserve</u> (690, 1850) (31)
7000 Revenue from State Sources						
7820 State Share of Retirement Contributions	4,766,825.00					
7000 Total Revenue from State Sources	\$27,345,693.00					
8000 Revenue from Federal Sources						
8514 Title I - Improving the Academic Achievement of the Disadvantaged	1,045,559.00					
8515 Title II - Preparing, Training, and Recruiting High Quality Teachers and Principals	46,902.00					
8517 Title IV - 21st Century Schools	74,884.00					
8743 ESSER II - Elementary and Secondary School Emergency Relief Fund	1,226,850.00					
8744 ARP ESSER - Elementary and Secondary School Emergency Relief Fund	5,065,130.00					
8751 ARP ESSER Learning Loss	87,060.00					
8752 ARP ESSER Summer Programs	68,153.00					
8753 ARP ESSER Afterschool Programs	68,153.00					
8755 ARP ESSER Emergency Relief for Other Educational Entities	41,781.00					
8820 Medical Assistance Reimbursement for Administrative Claiming (Quarterly) Program	7,085.00					
8000 Total Revenue from Federal Sources	\$7,731,557.00					
Total From All Sources	\$58,849,862.00					

LEA : 103024753 Highlands SD

Printed 12/30/2024 10:08:39 AM

	<u>Capital Reserve</u> (1431) (32)	Other Capital Projects Fund (39)	Debt Service (40)	Permanent (90)	Total
7000 Revenue from State Sources					
7820 State Share of Retirement Contributions					4,766,825.00
7000 Total Revenue from State Sources					\$27,345,693.00
8000 Revenue from Federal Sources					
8514 Title I - Improving the Academic Achievement of the Disadvantaged					1,045,559.00
8515 Title II - Preparing, Training, and Recruiting High Quality Teachers and Principals					46,902.00
8517 Title IV - 21st Century Schools					74,884.00
8743 ESSER II - Elementary and Secondary School Emergency Relief Fund		854,522.00			2,081,372.00
8744 ARP ESSER - Elementary and Secondary School Emergency Relief Fund					5,065,130.00
8751 ARP ESSER Learning Loss					87,060.00
8752 ARP ESSER Summer Programs					68,153.00
8753 ARP ESSER Afterschool Programs					68,153.00
8755 ARP ESSER Emergency Relief for Other Educational Entities					41,781.00
8820 Medical Assistance Reimbursement for Administrative Claiming (Quarterly) Program					7,085.00
8000 Total Revenue from Federal Sources		\$854,522.00			\$8,586,079.00
Total From All Sources		\$1,464,494.00			\$60,314,356.00

LEA: 103024753 Highlands SD

Printed 12/30/2024 10:08:42 AM

Page -	1	of	2
. age		•••	_

	<u>General Fund (10)</u>	Student Sponsored Activity Fund (21)	Public Purpose Trust (27)	<u>Other Compt Approved</u> (28)	Athletic / Activity (29)	<u>Capital Reserve (690, 1850) (31)</u>
Revenue from Local Sources	23,772,612.00					
Revenue from State Sources	27,345,693.00					
Revenue from Federal Sources	7,731,557.00					
Total From All Sources	\$58,849,862.00					

LEA: 103024753 Highlands SD

Printed 12/30/2024 10:08:42 AM

Page -	2	of	2
--------	---	----	---

	<u>Capital Reserve (1431)</u> (<u>32)</u>	<u>Other Capital Projects</u> <u>Fund (39)</u>	<u>Debt Service (40)</u>	Permanent (90)	<u>Total</u>
Revenue from Local Sources		609,972.00			24,382,584.00
Revenue from State Sources					27,345,693.00
Revenue from Federal Sources		854,522.00			8,586,079.00
Total From All Sources		\$1,464,494.00			\$60,314,356.00

LEA: 103024753 Highlands SD

Printed 12/30/2024 10:08:46 AM	Page - 1 of 20
General Fund (10)	
1000 Instruction	Total
100 <u>Personnel Services – Salaries</u> 100 Personnel Services – Salaries	14,152,155.00
Total Personnel Services – Salaries	
	\$14,152,155.00
200 <u>Personnel Services – Employee Benefits</u>	0.040.007.00
210 Group Insurance – Contracted Provider 220 Social Security Contributions	3,046,997.00 1,058,072.00
230 PSERS Retirement Contributions	4,779,034.00
250 Unemployment Compensation	10,473.00
260 Workers' Compensation	61,373.00
Total Personnel Services – Employee Benefits	\$8,955,949.00
300 Purchased Professional and Technical Services	
322 Professional Educational Services – Ius	139,327.00
323 Professional Educational Services – Other Educational Agencies	135,113.00
329 Professional Educational Services – Other	151,321.00
330 Other Professional Services 340 Technical Services	160,879.00 1,000.00
350 Security / Safety Services	14,580.00
360 Employee Training and Development Services	4,038.00
390 Other Purchased Professional and Technical Services	153,520.00
Total Purchased Professional and Technical Services	\$759,778.00
400 Purchased Property Services	
430 Repairs and Maintenance Services	5,542.00
Total Purchased Property Services	\$5,542.00
500 Other Purchased Services	
510 Student Transportation Services	20,099.00
561 Tuition To Other School Districts Within the State 562 Tuition To Pennsylvania Charter Schools	101,850.00 2,221,424.00
563 Tuition To Nonpublic Schools	2,221,424.00
	2 009 537 00
	2,009,537.00 483.376.00
564 Tuition To Career and Technology Centers 567 Tuition To Approved Private Schools (APS) and PA Chartered Schools for the Deaf and Blind	2,009,537.00 483,376.00 546,254.00
564 Tuition To Career and Technology Centers	483,376.00
564 Tuition To Career and Technology Centers 567 Tuition To Approved Private Schools (APS) and PA Chartered Schools for the Deaf and Blind	483,376.00 546,254.00
 564 Tuition To Career and Technology Centers 567 Tuition To Approved Private Schools (APS) and PA Chartered Schools for the Deaf and Blind 580 Travel 	483,376.00 546,254.00 11,386.00
 564 Tuition To Career and Technology Centers 567 Tuition To Approved Private Schools (APS) and PA Chartered Schools for the Deaf and Blind 580 Travel 599 Other Miscellaneous Purchased Services Total Other Purchased Services 600 <u>Supplies</u>	483,376.00 546,254.00 11,386.00 2,400.00 \$5,396,326.00
 564 Tuition To Career and Technology Centers 567 Tuition To Approved Private Schools (APS) and PA Chartered Schools for the Deaf and Blind 580 Travel 599 Other Miscellaneous Purchased Services Total Other Purchased Services 600 <u>Supplies</u> 610 General Supplies	483,376.00 546,254.00 11,386.00 2,400.00 \$5,396,326.00 462,533.00
 564 Tuition To Career and Technology Centers 567 Tuition To Approved Private Schools (APS) and PA Chartered Schools for the Deaf and Blind 580 Travel 599 Other Miscellaneous Purchased Services Total Other Purchased Services 600 <u>Supplies</u> 610 General Supplies 640 Books and Periodicals 	483,376.00 546,254.00 11,386.00 2,400.00 \$5,396,326.00 462,533.00 6,992.00
 564 Tuition To Career and Technology Centers 567 Tuition To Approved Private Schools (APS) and PA Chartered Schools for the Deaf and Blind 580 Travel 599 Other Miscellaneous Purchased Services Total Other Purchased Services 600 Supplies 610 General Supplies 640 Books and Periodicals 650 Supplies & Fees – Technology Related 	483,376.00 546,254.00 11,386.00 2,400.00 \$5,396,326.00 462,533.00 6,992.00 212,409.00
564 Tuition To Career and Technology Centers 567 Tuition To Approved Private Schools (APS) and PA Chartered Schools for the Deaf and Blind 580 Travel 599 Other Miscellaneous Purchased Services Total Other Purchased Services 600 Supplies 610 General Supplies 640 Books and Periodicals 650 Supplies & Fees – Technology Related Total Supplies	483,376.00 546,254.00 11,386.00 2,400.00 \$5,396,326.00 462,533.00 6,992.00
 564 Tuition To Career and Technology Centers 567 Tuition To Approved Private Schools (APS) and PA Chartered Schools for the Deaf and Blind 580 Travel 599 Other Miscellaneous Purchased Services Total Other Purchased Services 600 Supplies 610 General Supplies 640 Books and Periodicals 650 Supplies & Fees – Technology Related Total Supplies Total Supplies	483,376.00 546,254.00 11,386.00 2,400.00 \$5,396,326.00 462,533.00 6,992.00 212,409.00 \$681,934.00
 564 Tuition To Career and Technology Centers 567 Tuition To Approved Private Schools (APS) and PA Chartered Schools for the Deaf and Blind 580 Travel 599 Other Miscellaneous Purchased Services Total Other Purchased Services 610 General Supplies 610 General Supplies 640 Books and Periodicals 650 Supplies & Fees – Technology Related Total Supplies 700 Property 752 Capital Equipment – Original and Additional 	483,376.00 546,254.00 11,386.00 2,400.00 \$5,396,326.00 462,533.00 6,992.00 212,409.00 \$681,934.00 68,041.00
 564 Tuition To Career and Technology Centers 567 Tuition To Approved Private Schools (APS) and PA Chartered Schools for the Deaf and Blind 580 Travel 599 Other Miscellaneous Purchased Services Total Other Purchased Services 600 Supplies 610 General Supplies 640 Books and Periodicals 650 Supplies & Fees – Technology Related Total Supplies 700 Property	483,376.00 546,254.00 11,386.00 2,400.00 \$5,396,326.00 462,533.00 6,992.00 212,409.00 \$681,934.00

LEA : 103024753 Highlands SD

Printed 12/30/2024 10:08:46 AM	Page - 2 of 20
General Fund (10)	
1000 Instruction	<u>Total</u>
800 Other Objects	
810 Dues and Fees	90.00
890 Miscellaneous Expenditures	6,163.00
Total Other Objects	\$6,253.00
Total 1000 Instruction	\$30,194,529.00

LEA : 103024753 Highlands SD

Printed 12/30/2024 10:08:46 AM

General Fund (10)

Page - 3 of 20

1100 Regular Programs – Elementary / Secondary	Elementary	<u>Secondary</u>	<u>Federal</u>	<u>Total</u>
100 Personnel Services – Salaries				
100 Personnel Services – Salaries	2,980,731.00	2,745,311.00	5,013,137.00	10,739,179.00
Total Personnel Services – Salaries	\$2,980,731.00	\$2,745,311.00	\$5,013,137.00	\$10,739,179.00
200 Personnel Services – Employee Benefits				
210 Group Insurance – Contracted Provider	1,216,417.00	1,092,130.00	95,744.00	2,404,291.00
220 Social Security Contributions	397,807.00	367,291.00	37,847.00	802,945.00
230 PSERS Retirement Contributions	1,835,727.00	1,698,003.00	94,831.00	3,628,561.00
250 Unemployment Compensation 260 Workers' Compensation	1,486.00 17,746.00	736.00 17,543.00	1,307.00 3,934.00	3,529.00 39,223.00
Total Personnel Services – Employee Benefits	\$3,469,183.00	\$3,175,703.00	\$233,663.00	\$6,878,549.00
300 Purchased Professional and Technical Services				.,,,
322 Professional Educational Services – lus	74,731.00	640.00		75,371.00
329 Professional Educational Services – Other	.,,,,,,,,,,,,,,,,,,,,,,,,,,,,,,,,,,,,,,	0.000	117,131.00	117,131.00
330 Other Professional Services	240.00		155,676.00	155,916.00
340 Technical Services		1,000.00		1,000.00
350 Security / Safety Services			13,550.00	13,550.00
Total Purchased Professional and Technical Services	\$74,971.00	\$1,640.00	\$286,357.00	\$362,968.00
400 Purchased Property Services				
430 Repairs and Maintenance Services	344.00	5,198.00		5,542.00
Total Purchased Property Services	\$344.00	\$5,198.00		\$5,542.00
500 Other Purchased Services				
510 Student Transportation Services	273.00	9,505.00		9,778.00
562 Tuition To Pennsylvania Charter Schools	314,984.00	492,666.00		807,650.00
580 Travel	472.00	8,198.00	676.00	9,346.00
599 Other Miscellaneous Purchased Services			2,400.00	2,400.00
Total Other Purchased Services	\$315,729.00	\$510,369.00	\$3,076.00	\$829,174.00
600 <u>Supplies</u>				
610 General Supplies	85,207.00	174,934.00	123,620.00	383,761.00
640 Books and Periodicals	799.00	6,193.00		6,992.00
650 Supplies & Fees – Technology Related	43,211.00	36,921.00	130,176.00	210,308.00
Total Supplies	\$129,217.00	\$218,048.00	\$253,796.00	\$601,061.00
700 Property				
752 Capital Equipment – Original and Additional	29,128.00	37,373.00		66,501.00
Total Property	\$29,128.00	\$37,373.00		\$66,501.00
800 Other Objects				
890 Miscellaneous Expenditures		2,586.00	3,060.00	5,646.00
Total Other Objects		\$2,586.00	\$3,060.00	\$5,646.00
Total 1100 Regular Programs – Elementary / Secondary	\$6,999,303.00	\$6,696,228.00	\$5,793,089.00	\$19,488,620.00

LEA : 103024753 Highlands SD

Printed 12/30/2024 10:08:46 AM

General Fund (10)

Page - 4 of 20

1110 Regular Programs	Elementary	<u>Secondary</u>	<u>Federal</u>	<u>Total</u>
100 Personnel Services – Salaries				
100 Personnel Services – Salaries	2,980,731.00	2,745,311.00	5,013,137.00	10,739,179.00
Total Personnel Services – Salaries	\$2,980,731.00	\$2,745,311.00	\$5,013,137.00	\$10,739,179.00
200 Personnel Services – Employee Benefits				
210 Group Insurance – Contracted Provider	1,216,417.00	1,092,130.00	95,744.00	2,404,291.00
220 Social Security Contributions	397,807.00	367,291.00	37,847.00	802,945.00
230 PSERS Retirement Contributions	1,835,727.00	1,698,003.00	94,831.00	3,628,561.00
250 Unemployment Compensation	1,486.00	736.00	1,307.00	3,529.00
260 Workers' Compensation Total Personnel Services – Employee Benefits	17,746.00 \$3,469,183.00	17,543.00 \$3,175,703.00	3,934.00 \$233,663.00	39,223.00 \$6,878,549.00
	\$3,403,103.00	\$5,175,705.00	\$255,005.00	\$0,070,549.00
300 Purchased Professional and Technical Services 322 Professional Educational Services – lus	74,731.00	640.00		75,371.00
329 Professional Educational Services – Jus	74,751.00	040.00	117,131.00	117,131.00
330 Other Professional Services	240.00		155,676.00	155,916.00
340 Technical Services	2.000	1,000.00	,	1,000.00
350 Security / Safety Services		,	13,550.00	13,550.00
Total Purchased Professional and Technical Services	\$74,971.00	\$1,640.00	\$286,357.00	\$362,968.00
400 Purchased Property Services				
430 Repairs and Maintenance Services	344.00	5,198.00		5,542.00
Total Purchased Property Services	\$344.00	\$5,198.00		\$5,542.00
500 Other Purchased Services				
510 Student Transportation Services	273.00	9,505.00		9,778.00
562 Tuition To Pennsylvania Charter Schools	314,984.00	492,666.00		807,650.00
580 Travel	472.00	8,198.00	676.00	9,346.00
599 Other Miscellaneous Purchased Services			2,400.00	2,400.00
Total Other Purchased Services	\$315,729.00	\$510,369.00	\$3,076.00	\$829,174.00
600 <u>Supplies</u>				
610 General Supplies	85,207.00	174,934.00	123,620.00	383,761.00
640 Books and Periodicals	799.00	6,193.00		6,992.00
650 Supplies & Fees – Technology Related	43,211.00	36,921.00	130,176.00	210,308.00
Total Supplies	\$129,217.00	\$218,048.00	\$253,796.00	\$601,061.00
700 Property				
752 Capital Equipment – Original and Additional	29,128.00	37,373.00		66,501.00
Total Property	\$29,128.00	\$37,373.00		\$66,501.00
800 Other Objects				
890 Miscellaneous Expenditures		2,586.00	3,060.00	5,646.00
Total Other Objects		\$2,586.00	\$3,060.00	\$5,646.00
Total 1110 Regular Programs	\$6,999,303.00	\$6,696,228.00	\$5,793,089.00	\$19,488,620.00

LEA : 103024753 Highlands SD

Printed 12/30/2024 10:08:46 AM

General Fund (10)

Page - 5 of 20

1200 Special Programs – Elementary / Secondary	Elementary	<u>Secondary</u>	Federal	<u>Total</u>
100 <u>Personnel Services – Salaries</u>				
100 Personnel Services – Salaries	1,249,061.00	1,179,500.00	557,939.00	2,986,500.00
Total Personnel Services – Salaries	\$1,249,061.00	\$1,179,500.00	\$557,939.00	\$2,986,500.00
200 Personnel Services – Employee Benefits				
210 Group Insurance – Contracted Provider	271,973.00	270,999.00	20,913.00	563,885.00
220 Social Security Contributions	104,721.00	99,132.00	19,209.00	223,062.00
230 PSERS Retirement Contributions	527,971.00	477,266.00	256.00	1,005,493.00
250 Unemployment Compensation	2,909.00	2,828.00	2.00	5,739.00
260 Workers' Compensation	10,102.00	9,262.00	4.00	19,368.00
Total Personnel Services – Employee Benefits	\$917,676.00	\$859,487.00	\$40,384.00	\$1,817,547.00
300 Purchased Professional and Technical Services				
322 Professional Educational Services – Ius	33,257.00	30,699.00		63,956.00
323 Professional Educational Services – Other Educational Agencies	70,259.00	64,854.00		135,113.00
330 Other Professional Services	390.00	360.00		750.00
350 Security / Safety Services	536.00	494.00		1,030.00
390 Other Purchased Professional and Technical Services	79,832.00	73,688.00		153,520.00
Total Purchased Professional and Technical Services	\$184,274.00	\$170,095.00		\$354,369.00
500 Other Purchased Services				
510 Student Transportation Services	6,278.00	4,043.00		10,321.00
561 Tuition To Other School Districts Within the State	52,963.00	48,887.00		101,850.00
562 Tuition To Pennsylvania Charter Schools	409,995.00	1,003,779.00		1,413,774.00
563 Tuition To Nonpublic Schools	1,045,743.00	963,794.00		2,009,537.00
567 Tuition To Approved Private Schools (APS) and PA Chartered Schools for the Deaf and Blind 580 Travel	284,052.00 34.00	262,202.00 673.00		546,254.00 707.00
Total Other Purchased Services	\$1,799,065.00	\$2,283,378.00		\$4,082,443.00
600 <u>Supplies</u>				
610 General Supplies	14,514.00	20,243.00	6,532.00	41,289.00
650 Supplies & Fees – Technology Related	1,137.00	964.00		2,101.00
Total Supplies	\$15,651.00	\$21,207.00	\$6,532.00	\$43,390.00
700 Property				
752 Capital Equipment – Original and Additional	801.00	739.00		1,540.00
758 Capitalized Technology Software - Original			168,551.00	168,551.00
Total Property	\$801.00	\$739.00	\$168,551.00	\$170,091.00
800 Other Objects				
890 Miscellaneous Expenditures	269.00	248.00		517.00
Total Other Objects	\$269.00	\$248.00		\$517.00
Total 1200 Special Programs – Elementary / Secondary	\$4,166,797.00	\$4,514,654.00	\$773,406.00	\$9,454,857.00
	• , - ,	· · · · · · · · · · · · · · · · · · ·	· · · · · · · · ·	

LEA : 103024753 Highlands SD

Printed 12/30/2024 10:08:46 AM

General Fund (10)

Page - 6 of 20

1210 Life Skills Support	Elementary	<u>Secondary</u>	<u>Federal</u>	Total
100 Personnel Services – Salaries				
100 Personnel Services – Salaries	129,004.00	40,908.00	167,084.00	336,996.00
Total Personnel Services – Salaries	\$129,004.00	\$40,908.00	\$167,084.00	\$336,996.00
200 Personnel Services – Employee Benefits				
210 Group Insurance – Contracted Provider	39,651.00	40,071.00		79,722.00
220 Social Security Contributions	16,028.00	8,855.00		24,883.00
230 PSERS Retirement Contributions	72,467.00	41,449.00		113,916.00
250 Unemployment Compensation	578.00	380.00		958.00
260 Workers' Compensation	1,516.00	935.00		2,451.00
Total Personnel Services – Employee Benefits	\$130,240.00	\$91,690.00		\$221,930.00
300 Purchased Professional and Technical Services				
390 Other Purchased Professional and Technical Services	909.00	836.00		1,745.00
Total Purchased Professional and Technical Services	\$909.00	\$836.00		\$1,745.00
500 Other Purchased Services				
510 Student Transportation Services	1,899.00			1,899.00
563 Tuition To Nonpublic Schools	84,298.00	77,811.00		162,109.00
Total Other Purchased Services	\$86,197.00	\$77,811.00		\$164,008.00
600 <u>Supplies</u>				
610 General Supplies	5,804.00	5,357.00		11,161.00
Total Supplies	\$5,804.00	\$5,357.00		\$11,161.00
Total 1210 Life Skills Support	\$352,154.00	\$216,602.00	\$167,084.00	\$735,840.00

LEA : 103024753 Highlands SD

Printed 12/30/2024 10:08:46 AM

General Fund (10)

Page - 7 of 20

1220 Sensory Support	Elementary	<u>Secondary</u>	Federal <u>Total</u>
100 Personnel Services – Salaries			
100 Personnel Services – Salaries	189,021.00	177,997.00	367,018.00
Total Personnel Services – Salaries	\$189,021.00	\$177,997.00	\$367,018.00
200 Personnel Services – Employee Benefits			
210 Group Insurance – Contracted Provider	40,363.00	41,223.00	81,586.00
220 Social Security Contributions	14,133.00	13,291.00	27,424.00
230 PSERS Retirement Contributions	64,268.00	60,519.00	124,787.00
250 Unemployment Compensation	498.00	446.00	944.00
260 Workers' Compensation	1,174.00	1,044.00	2,218.00
Total Personnel Services – Employee Benefits	\$120,436.00	\$116,523.00	\$236,959.00
300 Purchased Professional and Technical Services			
322 Professional Educational Services – lus	32,417.00	29,924.00	62,341.00
Total Purchased Professional and Technical Services	\$32,417.00	\$29,924.00	\$62,341.00
500 Other Purchased Services			
563 Tuition To Nonpublic Schools	26,716.00	24,660.00	51,376.00
Total Other Purchased Services	\$26,716.00	\$24,660.00	\$51,376.00
600 <u>Supplies</u>			
610 General Supplies	343.00	317.00	660.00
650 Supplies & Fees – Technology Related	842.00	518.00	1,360.00
Total Supplies	\$1,185.00	\$835.00	\$2,020.00
800 Other Objects			
890 Miscellaneous Expenditures	269.00	248.00	517.00
Total Other Objects	\$269.00	\$248.00	\$517.00
Total 1220 Sensory Support	\$370,044.00	\$350,187.00	\$720,231.00

LEA : 103024753 Highlands SD

Printed 12/30/2024 10:08:46 AM

General Fund (10)

Page - 8 of 20

100 Personnel Services - Salaries 203,730.00 169,816.00 140,495.00 514,041.00 7 total Personnel Services - Salaries \$203,730.00 \$169,816.00 \$140,495.00 \$514,041.00 7 total Personnel Services - Salaries \$203,730.00 \$169,816.00 \$140,495.00 \$514,041.00 7 total Personnel Services - Employee Benefits \$203,730.00 \$169,816.00 \$140,495.00 \$514,041.00 200 Personnel Services - Employee Benefits \$2,044.00 49,391.00 101,435.00 230 PSERS Retirement Contributions \$20,710.00 17,684.00 \$56.00 38,450.00 250 Unemployment Compensation 745.00 739.90.00 26.00 11,436.00 260 Workers' Compensation 2,021.00 2,022.00 4.00 4,047.00 320 Purchased Professional and Technical Services \$167,658.00 \$148,826.00 \$318.00 \$316,802.00 320 Purchased Professional and Technical Services \$36.00 775.00 \$1,615.00 330 Other Purchased Professional and Technical Services \$36.00 \$77
Total Personnel Services - Salaries \$203,730.00 \$169,816.00 \$140,495.00 \$514,041.00 200 Personnel Services - Employee Benefits \$10,435.00 20,710.00 17,684.00 56.00 38,450.00 230 \$26.00 38,450.00 230 \$140,030 256.00 38,450.00 250 Unemployment Compensation 745.00 739.00 2.00 1,486.00 260 Workers' Compensation 2,021.00 2,022.00 4.00 4,047.
200 Personnel Services – Employee Benefits 52,044.00 49,391.00 101,435.00 210 Group Insurance – Contracted Provider 52,044.00 49,391.00 101,435.00 220 Social Security Contributions 20,710.00 17,684.00 56.00 38,450.00 230 PSERS Retirement Contributions 92,138.00 7890.00 2.00 17,1384.00 250 Unemployment Compensation 745.00 739.00 2.00 1,486.00 260 Workers' Compensation 2,021.00 2,022.00 4.00 4,047.00 7 total Personnel Services – Employee Benefits \$167,658.00 \$148,826.00 \$318.00 \$316,802.00 300 Purchased Professional and Technical Services 840.00 775.00 \$1,615.00 322 Professional and Technical Services 536.00 494.00 1,030.00 350 Security / Safety Services 536.00 76,277.00 70,410.00 \$146,687.00 390 Other Purchased Professional and Technical Services \$77,653.00 \$71,679.00 \$146,687.00 501<
210 Group Insurance - Contracted Provider 52,044.00 49,391.00 101,435.00 220 Social Security Contributions 20,710.00 17,684.00 56.00 38,450.00 230 PSERS Retirement Contributions 92,138.00 78,990.00 2266.00 171,384.00 250 Unemployment Compensation 745.00 739.00 2.00 1,048.00 260 Workers' Compensation 2.021.00 2,022.00 4.00 4,047.00 70tal Personnel Services - Employee Benefits \$167,658.00 \$148,826.00 \$318.00 \$316,802.00 300 Purchased Professional and Technical Services 840.00 775.00 1,615.00 350 Security / Safety Services 536.00 494.00 10,30.00 350 Security / Safety Services 76,277.00 70,410.00 146,687.00 390 Other Purchased Professional and Technical Services \$100,300 \$149,332.00 \$149,332.00 50 Student Transportation Services \$80.00 905.00 1,885.00 510 Student Transportation Services<
220 Social Security Contributions 20,710.00 17,684.00 56.00 38,450.00 230 PSERS Retirement Contributions 92,138.00 78,990.00 256.00 171,384.00 250 Unemployment Compensation 745.00 739.00 2.00 1,486.00 260 Workers' Compensation 2,021.00 2,022.00 4.00 4,047.00 70tal Personnel Services - Employee Benefits \$167,658.00 \$148,826.00 \$318.00 \$316,802.00 300 Purchased Professional and Technical Services 840.00 775.00 \$1,615.00 \$30,300 \$316,802.00 \$300.00
230 PSERS Retirement Contributions 92,138.00 78,990.00 256.00 171,384.00 250 Unemployment Compensation 745.00 739.00 2.00 1,486.00 260 Workers' Compensation 2.021.00 2.002.00 4.00 4,047.00 Total Personnel Services – Employee Benefits \$167,658.00 \$148,826.00 \$318.00 \$316,802.00 300 Purchased Professional and Technical Services 8 9 775.00 1.615.00 322 Professional Educational Services – Lus 840.00 775.00 1,615.00 350 8eurity / Safetty Services 1,030.00 1,030.00 1,030.00 390 0ther Purchased Professional and Technical Services 1,030.00
250 Unemployment Compensation 745.00 739.00 2.00 1,486.00 260 Workers' Compensation 2,021.00 2,022.00 4.00 4,047.00 Total Personnel Services – Employee Benefits \$167,658.00 \$148,826.00 \$318.00 \$316,802.00 300 Purchased Professional and Technical Services 322 Professional Educational Services – Ius 840.00 775.00 1,615.00 350 Security / Safety Services 536.00 494.00 1,030.00 1,030.00 390 Other Purchased Professional and Technical Services 76,277.00 70,410.00 146,687.00 500 Other Purchased Professional and Technical Services \$77,653.00 \$71,679.00 \$148,85.00 500 Other Purchased Professional and Technical Services \$980.00 905.00 \$1,885.00 510 Student Transportation Services \$980.00 905.00 1,885.00 561 Tuition To Other School Districts Within the State \$1,577.00 38,378.00 79,955.00 563 Tuition To Nonpublic Schools \$21,875.00 \$49,458.00 1,771,333.00
260 Workers' Compensation 2,021.00 2,022.00 4.00 4,047.00 Total Personnel Services - Employee Benefits \$167,658.00 \$148,826.00 \$318.00 \$316,802.00 300 Purchased Professional and Technical Services 322 Professional Educational Services - Ius \$400.00 775.00 1,615.00 300 Security / Safety Services 536.00 494.00 1,030.00 1,030.00 1,030.00 146,687.00
Total Personnel Services - Employee Benefits \$167,658.00 \$148,826.00 \$318.00 \$316,802.00 300 Purchased Professional and Technical Services 840.00 775.00 1,615.00 322 Professional Educational Services - Lus 840.00 775.00 1,615.00 350 Security / Safety Services 536.00 494.00 1,030.00 390 Other Purchased Professional and Technical Services 76,277.00 70,410.00 146,687.00 Total Purchased Professional and Technical Services \$77,653.00 \$71,679.00 \$149,332.00 500 Other Purchased Services \$980.00 905.00 1,885.00 510 Student Transportation Services \$980.00 905.00 1,885.00 511 Ution To Other School Districts Within the State \$980.00 \$905.00 1,885.00 563 Tuition To Nonpublic Schools \$21,875.00 \$49,458.00 1,771,333.00
300 Purchased Professional and Technical Services 322 Professional Educational Services – lus 840.00 775.00 1,615.00 350 Security / Safety Services 536.00 494.00 1,030.00 390 Other Purchased Professional and Technical Services 76,277.00 70,410.00 146,687.00 Total Purchased Professional and Technical Services \$77,653.00 \$71,679.00 \$149,332.00 500 Other Purchased Services \$980.00 905.00 1,885.00 510 Student Transportation Services 980.00 905.00 1,885.00 561 Tuition To Other School Districts Within the State 41,577.00 38,378.00 79,955.00 563 Tuition To Nonpublic Schools 921,875.00 849,458.00 1,771,333.00
322 Professional Educational Services – lus 840.00 775.00 1,615.00 350 Security / Safety Services 536.00 494.00 1,030.00 390 Other Purchased Professional and Technical Services 76,277.00 70,410.00 146,687.00 Total Purchased Professional and Technical Services \$77,653.00 \$71,679.00 \$149,332.00 500 Other Purchased Services 510 Student Transportation Services 980.00 905.00 1,885.00 561 Tuition To Other School Districts Within the State 41,577.00 38,378.00 79,955.00 563 Tuition To Nonpublic Schools 921,875.00 849,458.00 1,771,333.00
350 Security / Safety Services 1,030.00 350 Security / Safety Services 536.00 494.00 1,030.00 390 Other Purchased Professional and Technical Services 76,277.00 70,410.00 146,687.00 Total Purchased Professional and Technical Services \$77,653.00 \$71,679.00 \$149,332.00 500 Other Purchased Services \$80.00 905.00 \$1,885.00 511 Student Transportation Services 980.00 905.00 1,885.00 561 Tuition To Other School Districts Within the State 41,577.00 38,378.00 79,955.00 563 Tuition To Nonpublic Schools 921,875.00 849,458.00 1,771,333.00
390 Other Purchased Professional and Technical Services 76,277.00 70,410.00 146,687.00 Total Purchased Professional and Technical Services \$77,653.00 \$71,679.00 \$149,332.00 500 Other Purchased Services 980.00 905.00 1,885.00 510 Student Transportation Services 980.00 905.00 1,885.00 561 Tuition To Other School Districts Within the State 41,577.00 38,378.00 79,955.00 563 Tuition To Nonpublic Schools 921,875.00 849,458.00 1,771,333.00
Total Purchased Professional and Technical Services \$77,653.00 \$71,679.00 \$149,332.00 500 Other Purchased Services 510 Student Transportation Services 980.00 905.00 1,885.00 511 Tuition To Other School Districts Within the State 41,577.00 38,378.00 79,955.00 563 Tuition To Nonpublic Schools 921,875.00 849,458.00 1,771,333.00
500Other Purchased Services510Student Transportation Services980.00905.00561Tuition To Other School Districts Within the State41,577.0038,378.0079,955.00563Tuition To Nonpublic Schools921,875.00849,458.001,771,333.00
510 Student Transportation Services 980.00 905.00 1,885.00 561 Tuition To Other School Districts Within the State 41,577.00 38,378.00 79,955.00 563 Tuition To Nonpublic Schools 921,875.00 849,458.00 1,771,333.00
561 Tuition To Other School Districts Within the State41,577.0038,378.0079,955.00563 Tuition To Nonpublic Schools921,875.00849,458.001,771,333.00
563 Tuition To Nonpublic Schools 921,875.00 849,458.00 1,771,333.00
Total Other Purchased Services \$964,432.00 \$888,741.00 \$1,853,173.00
600 <u>Supplies</u>
610 General Supplies 5,963.00 12,351.00 6,532.00 24,846.00
650 Supplies & Fees – Technology Related 105.00 96.00 201.00
Total Supplies \$6,068.00 \$12,447.00 \$6,532.00 \$25,047.00
700 Property
758 Capitalized Technology Software - Original 168,551.00 168,551.00
Total Property \$168,551.00 \$168,551.00
Total 1230 Emotional Support \$1,419,541.00 \$1,291,509.00 \$315,896.00 \$3,026,946.00

LEA : 103024753 Highlands SD

Printed 12/30/2024 10:08:46 AM

General Fund (10)

Page - 9 of 20

1240 Academic Support	<u>Elementary</u>	<u>Secondary</u>	Federal Total
100 Personnel Services – Salaries			
100 Personnel Services – Salaries	687,328.00	774,168.00	1,461,496.00
Total Personnel Services – Salaries	\$687,328.00	\$774,168.00	\$1,461,496.00
200 Personnel Services – Employee Benefits			
210 Group Insurance – Contracted Provider	101,376.00	121,954.00	223,330.00
220 Social Security Contributions	51,274.00	58,054.00	109,328.00
230 PSERS Retirement Contributions	232,358.00	260,738.00	493,096.00
250 Unemployment Compensation	485.00	1,012.00	1,497.00
260 Workers' Compensation	3,775.00	4,715.00	8,490.00
Total Personnel Services – Employee Benefits	\$389,268.00	\$446,473.00	\$835,741.00
300 Purchased Professional and Technical Services			
390 Other Purchased Professional and Technical Services	2,646.00	2,442.00	5,088.00
Total Purchased Professional and Technical Services	\$2,646.00	\$2,442.00	\$5,088.00
500 Other Purchased Services			
510 Student Transportation Services	3,399.00	3,138.00	6,537.00
561 Tuition To Other School Districts Within the State	10,499.00	9,691.00	20,190.00
563 Tuition To Nonpublic Schools	460.00	425.00	885.00
580 Travel	34.00	673.00	707.00
Total Other Purchased Services	\$14,392.00	\$13,927.00	\$28,319.00
600 <u>Supplies</u>			
610 General Supplies	2,404.00	2,218.00	4,622.00
650 Supplies & Fees – Technology Related	190.00	350.00	540.00
Total Supplies	\$2,594.00	\$2,568.00	\$5,162.00
700 Property			
752 Capital Equipment – Original and Additional	801.00	739.00	1,540.00
Total Property	\$801.00	\$739.00	\$1,540.00
Total 1240 Academic Support	\$1,097,029.00	\$1,240,317.00	\$2,337,346.00

LEA : 103024753 Highlands SD

Printed 12/30/2024 10:08:46 AM

General Fund (10)

Page - 10 of 20

1241 Learning Support – Public	Elementary	<u>Secondary</u>	Federal Total
100 Personnel Services – Salaries			
100 Personnel Services – Salaries	648,661.00	731,199.00	1,379,860.00
Total Personnel Services – Salaries	\$648,661.00	\$731,199.00	\$1,379,860.00
200 Personnel Services – Employee Benefits			
210 Group Insurance – Contracted Provider	90,347.00	103,279.00	193,626.00
220 Social Security Contributions	48,372.00	54,859.00	103,231.00
230 PSERS Retirement Contributions	219,211.00	246,129.00	465,340.00
250 Unemployment Compensation	391.00	827.00	1,218.00
260 Workers' Compensation	3,492.00	4,152.00	7,644.00
Total Personnel Services – Employee Benefits	\$361,813.00	\$409,246.00	\$771,059.00
300 Purchased Professional and Technical Services			
390 Other Purchased Professional and Technical Services	2,646.00	2,442.00	5,088.00
Total Purchased Professional and Technical Services	\$2,646.00	\$2,442.00	\$5,088.00
500 Other Purchased Services			
561 Tuition To Other School Districts Within the State	10,499.00	9,691.00	20,190.00
563 Tuition To Nonpublic Schools	460.00	425.00	885.00
580 Travel		572.00	572.00
Total Other Purchased Services	\$10,959.00	\$10,688.00	\$21,647.00
600 <u>Supplies</u>			
610 General Supplies	2,134.00	1,969.00	4,103.00
650 Supplies & Fees – Technology Related	190.00	350.00	540.00
Total Supplies	\$2,324.00	\$2,319.00	\$4,643.00
700 Property			
752 Capital Equipment – Original and Additional	801.00	739.00	1,540.00
Total Property	\$801.00	\$739.00	\$1,540.00
Total 1241 Learning Support – Public	\$1,027,204.00	\$1,156,633.00	\$2,183,837.00

LEA: 103024753 Highlands SD

Printed 12/30/2024 10:08:46 AM

General Fund (10)

Page - 11 of 20

1243 Gifted Support	<u>Elementary</u>	<u>Secondary</u>	Federal	<u>Total</u>
100 Personnel Services – Salaries				
100 Personnel Services – Salaries	38,667.00	42,969.00		81,636.00
Total Personnel Services – Salaries	\$38,667.00	\$42,969.00		\$81,636.00
200 Personnel Services – Employee Benefits				
210 Group Insurance – Contracted Provider	11,029.00	18,675.00		29,704.00
220 Social Security Contributions	2,902.00	3,195.00		6,097.00
230 PSERS Retirement Contributions	13,147.00	14,609.00		27,756.00
250 Unemployment Compensation	94.00	185.00		279.00
260 Workers' Compensation	283.00	563.00		846.00
Total Personnel Services – Employee Benefits	\$27,455.00	\$37,227.00		\$64,682.00
500 Other Purchased Services				
510 Student Transportation Services	3,399.00	3,138.00		6,537.00
580 Travel	34.00	101.00		135.00
Total Other Purchased Services	\$3,433.00	\$3,239.00		\$6,672.00
600 <u>Supplies</u>				
610 General Supplies	270.00	249.00		519.00
Total Supplies	\$270.00	\$249.00		\$519.00
Total 1243 Gifted Support	\$69,825.00	\$83,684.00	\$	5153,509.00

LEA : 103024753 Highlands SD

Printed 12/30/2024 10:08:46 AM

General Fund (10)

```
Page - 12 of 20
```

1290 Special Programs - Other Support	Elementary	<u>Secondary</u>	Federal	<u>Total</u>
100 Personnel Services – Salaries				
100 Personnel Services – Salaries	39,978.00	16,611.00	250,360.00	306,949.00
Total Personnel Services – Salaries	\$39,978.00	\$16,611.00	\$250,360.00	\$306,949.00
200 Personnel Services – Employee Benefits				
210 Group Insurance – Contracted Provider	38,539.00	18,360.00	20,913.00	77,812.00
220 Social Security Contributions	2,576.00	1,248.00	19,153.00	22,977.00
230 PSERS Retirement Contributions	66,740.00	35,570.00		102,310.00
250 Unemployment Compensation	603.00	251.00		854.00
260 Workers' Compensation	1,616.00	546.00		2,162.00
Total Personnel Services – Employee Benefits	\$110,074.00	\$55,975.00	\$40,066.00	\$206,115.00
300 Purchased Professional and Technical Services				
323 Professional Educational Services – Other Educational Agencies	70,259.00	64,854.00		135,113.00
330 Other Professional Services	390.00	360.00		750.00
Total Purchased Professional and Technical Services	\$70,649.00	\$65,214.00		\$135,863.00
500 Other Purchased Services				
561 Tuition To Other School Districts Within the State	887.00	818.00		1,705.00
562 Tuition To Pennsylvania Charter Schools	409,995.00	1,003,779.00		1,413,774.00
563 Tuition To Nonpublic Schools	12,394.00	11,440.00		23,834.00
567 Tuition To Approved Private Schools (APS) and PA Chartered Schools for the Deaf and Blind	284,052.00	262,202.00		546,254.00
Total Other Purchased Services	\$707,328.00	\$1,278,239.00		\$1,985,567.00
Total 1290 Special Programs - Other Support	\$928,029.00	\$1,416,039.00	\$290,426.00	\$2,634,494.00

LEA: 103024753 Highlands SD

Printed 12/30/2024 10:08:46 AM

Page - 13 of 20

General Fund (10)				
1300 Vocational Education	Elementary	<u>Secondary</u>	Federal	<u>Total</u>
100 <u>Personnel Services – Salaries</u> 100 Personnel Services – Salaries		325.00		325.00
Total Personnel Services – Salaries		\$325.00		\$325.00
 200 Personnel Services – Employee Benefits 220 Social Security Contributions 230 PSERS Retirement Contributions 260 Workers' Compensation 		25.00 111.00 4.00		25.00 111.00 4.00
Total Personnel Services – Employee Benefits		\$140.00		\$140.00
500 Other Purchased Services 564 Tuition To Career and Technology Centers Total Other Purchased Services		483,376.00 \$483,376.00		483,376.00 \$483,376.00
600 <u>Supplies</u> 610 General Supplies Total Supplies			384.00 \$384.00	384.00 \$384.00
Total 1300 Vocational Education		\$483,841.00	\$384.00	\$484,225.00

LEA : 103024753 Highlands SD

Printed 12/30/2024 10:08:46 AM

General Fund (10)

Page - 14 of 20

1400 Other Instructional Programs – Elementary / Secondary	Elementary	<u>Secondary</u>	<u>Federal</u>	<u>Total</u>
100 Personnel Services – Salaries				
100 Personnel Services – Salaries		1,758.00	106,718.00	108,476.00
Total Personnel Services – Salaries		\$1,758.00	\$106,718.00	\$108,476.00
200 Personnel Services – Employee Benefits				
210 Group Insurance – Contracted Provider		88.00		88.00
220 Social Security Contributions		5,863.00	2,387.00	8,250.00
230 PSERS Retirement Contributions		25,886.00	10,832.00	36,718.00
250 Unemployment Compensation		222.00	92.00	314.00
260 Workers' Compensation		674.00	162.00	836.00
Total Personnel Services – Employee Benefits		\$32,733.00	\$13,473.00	\$46,206.00
600 <u>Supplies</u>				
610 General Supplies			3,969.00	3,969.00
Total Supplies			\$3,969.00	\$3,969.00
Total 1400 Other Instructional Programs – Elementary / Secondary		\$34,491.00	\$124,160.00	\$158,651.00

LEA : 103024753 Highlands SD

Printed 12/30/2024 10:08:46 AM

Page - 15 of 20

General Fund (10)				
1440 Alternative Regular Education Programs	Elementary	Secondary	Federal	<u>Total</u>
100 Personnel Services – Salaries				
100 Personnel Services – Salaries		1,758.00	74,859.00	76,617.00
Total Personnel Services – Salaries		\$1,758.00	\$74,859.00	\$76,617.00
200 Personnel Services – Employee Benefits				
210 Group Insurance – Contracted Provider		88.00		88.00
220 Social Security Contributions		5,863.00		5,863.00
230 PSERS Retirement Contributions		25,886.00		25,886.00
250 Unemployment Compensation		222.00		222.00
260 Workers' Compensation		674.00		674.00
Total Personnel Services – Employee Benefits		\$32,733.00		\$32,733.00
Total 1440 Alternative Regular Education Programs		\$34,491.00	\$74,859.00	\$109,350.00

LEA: 103024753 Highlands SD

Printed 12/30/2024 10:08:46 AM

Page - 16 of 20

General Fund (10)				
1442 Alternative Education Programs	Elementary	<u>Secondary</u>	<u>Federal</u>	<u>Total</u>
100 Personnel Services – Salaries				
100 Personnel Services – Salaries		1,758.00	74,859.00	76,617.00
Total Personnel Services – Salaries		\$1,758.00	\$74,859.00	\$76,617.00
200 Personnel Services – Employee Benefits				
210 Group Insurance – Contracted Provider		88.00		88.00
220 Social Security Contributions		5,863.00		5,863.00
230 PSERS Retirement Contributions		25,886.00		25,886.00
250 Unemployment Compensation		222.00		222.00
260 Workers' Compensation		674.00		674.00
Total Personnel Services – Employee Benefits		\$32,733.00		\$32,733.00
Total 1442 Alternative Education Programs		\$34,491.00	\$74,859.00	\$109,350.00

LEA : 103024753 Highlands SD

Printed 12/30/2024 10:08:46 AM

General Fund (10)

Page - 17 of 20

1450 Instructional Programs Outside the Established School Day	Elementary	Secondary	Federal	Total
100 <u>Personnel Services – Salaries</u> 100 Personnel Services – Salaries			31,859.00	31,859.00
Total Personnel Services – Salaries			\$31,859.00	\$31,859.00
 200 Personnel Services – Employee Benefits 220 Social Security Contributions 230 PSERS Retirement Contributions 250 Unemployment Compensation 260 Workers' Compensation 			2,387.00 10,832.00 92.00 162.00	2,387.00 10,832.00 92.00 162.00
Total Personnel Services – Employee Benefits			\$13,473.00	\$13,473.00
600 <u>Supplies</u> 610 General Supplies			3,969.00	3,969.00
Total Supplies			\$3,969.00	\$3,969.00
Total 1450 Instructional Programs Outside the Established School Day			\$49,301.00	\$49,301.00

LEA : 103024753 Highlands SD

Printed 12/30/2024 10:08:46 AM

Page - 18 of 20

General Fund (10)				
1500 Nonpublic School Programs	Elementary	<u>Secondary</u>	Federal	<u>Total</u>
300 Purchased Professional and Technical Services				
329 Professional Educational Services – Other			34,190.00	34,190.00
360 Employee Training and Development Services				4,038.00
Total Purchased Professional and Technical Services			\$34,190.00	\$38,228.00
Total 1500 Nonpublic School Programs			\$34,190.00	\$38,228.00

Printed 12/30/2024 10:08:46 AM

Page - 19 of 20

General Fund (10)				
1800 Pre-Kindergarten	Elementary	<u>Secondary</u>	<u>Federal</u>	<u>Total</u>
100 Personnel Services – Salaries				
100 Personnel Services – Salaries				317,675.00
Total Personnel Services – Salaries				\$317,675.00
200 Personnel Services – Employee Benefits				
210 Group Insurance – Contracted Provider				78,733.00
220 Social Security Contributions				23,790.00
230 PSERS Retirement Contributions				108,151.00
250 Unemployment Compensation				891.00
260 Workers' Compensation				1,942.00
Total Personnel Services – Employee Benefits				\$213,507.00
300 Purchased Professional and Technical Services				
330 Other Professional Services				4,213.00
Total Purchased Professional and Technical Services				\$4,213.00
500 Other Purchased Services				
580 Travel				1,333.00
Total Other Purchased Services				\$1,333.00
600 <u>Supplies</u>				
610 General Supplies				33,130.00
Total Supplies				\$33,130.00
800 Other Objects				
810 Dues and Fees				90.00
Total Other Objects				\$90.00
Total 1800 Pre-Kindergarten				\$569,948.00

Printed 12/30/2024 10:08:46 AM

Page - 20 of 20

General Fund (10)				
1801 Pre-K Instruction	Elementary	<u>Secondary</u>	Federal	<u>Total</u>
100 Personnel Services – Salaries				
100 Personnel Services – Salaries				317,675.00
Total Personnel Services – Salaries				\$317,675.00
200 <u>Personnel Services – Employee Benefits</u> 210 Group Insurance – Contracted Provider				78,733.00
220 Social Security Contributions				23,790.00
230 PSERS Retirement Contributions				108,151.00
250 Unemployment Compensation				891.00
260 Workers' Compensation				1,942.00
Total Personnel Services – Employee Benefits				\$213,507.00
300 <u>Purchased Professional and Technical Services</u> 330 Other Professional Services				4,213.00
Total Purchased Professional and Technical Services				\$4,213.00
500 Other Purchased Services				
580 Travel				1,333.00
Total Other Purchased Services				\$1,333.00
600 <u>Supplies</u>				
610 General Supplies				33,130.00
Total Supplies				\$33,130.00
800 Other Objects				
810 Dues and Fees				90.00
Total Other Objects				\$90.00
Total 1801 Pre-K Instruction				\$569,948.00

LEA : 103024753 Highlands SD

Printed 12/30/2024 10:08:51 AM	Page - 1 of 46
General Fund (10)	
2000 Support Services	<u>Total</u>
100 Personnel Services – Salaries	
100 Personnel Services – Salaries	5,729,265.00
Total Personnel Services – Salaries	\$5,729,265.00
200 Personnel Services – Employee Benefits	
210 Group Insurance – Contracted Provider	986,718.00
220 Social Security Contributions	425,677.00
230 PSERS Retirement Contributions	1,902,563.00
240 Tuition Reimbursement	26,514.00
250 Unemployment Compensation	11,550.00
260 Workers' Compensation	35,003.00
Total Personnel Services – Employee Benefits	\$3,388,025.00
300 Purchased Professional and Technical Services	
310 Official / Administrative Services	5,673.00
329 Professional Educational Services – Other	1,350.00
330 Other Professional Services 340 Technical Services	576,319.00
350 Security / Safety Services	68,595.00 4,100.00
360 Employee Training and Development Services	9,796.00
390 Other Purchased Professional and Technical Services	109,362.00
Total Purchased Professional and Technical Services	\$775,195.00
400 Purchased Property Services	· · · · · · · ·
410 Cleaning Services	91,967.00
420 Utility Services	48,694.00
430 Repairs and Maintenance Services	258,682.00
440 Rentals	163,683.00
490 Other Purchased Property Services	88.00
Total Purchased Property Services	\$563,114.00
500 Other Purchased Services	
513 Contracted Carriers	3,361,682.00
516 Student Transportation Services From the IU	7,107.00
520 Insurance – General	41,273.00
523 General Property and Liability Insurance	158,035.00
530 Communications	86,564.00
549 Other Advertising/Public Relations	22,215.00
550 Printing and Binding 580 Travel	7,707.00
595 IU Payments By Withholding	35,018.00 22,374.00
Total Other Purchased Services	\$3,741,975.00
	\$3,141,913.00
600 <u>Supplies</u>	244 000 00
610 General Supplies 620 Energy	311,603.00 427,904.00
630 Food	517.00
650 Supplies & Fees – Technology Related	491,586.00

Page - 2 of 46

LEA : 103024753 Highlands SD

Printed 12/30/2024 10:08:51 AM

General Fund (10)

General Fund (10)	
2000 Support Services	Total
Total Supplies	\$1,231,610.00
700 Property	
758 Capitalized Technology Software - Original	44,645.00
762 Capitalized Equipment - Replacement	9,934.00
Total Property	\$54,579.00
800 Other Objects	
810 Dues and Fees	42,177.00
820 Claims and Judgments Against the LEA	3,000.00
890 Miscellaneous Expenditures	100.00
Total Other Objects	\$45,277.00
Total 2000 Support Services	\$15,529,040.00

LEA : 103024753 Highlands SD

Printed 12/30/2024 10:08:51 AM

General Fund (10)

Page - 3 of 46

2100 Support Services – Students	<u>Elementary</u>	<u>Secondary</u>	Federal	<u>Total</u>
100 Personnel Services – Salaries				
100 Personnel Services – Salaries	317,980.00	630,823.00	262,808.00	1,277,917.00
Total Personnel Services – Salaries	\$317,980.00	\$630,823.00	\$262,808.00	\$1,277,917.00
200 Personnel Services – Employee Benefits				
210 Group Insurance – Contracted Provider	85,628.00	109,596.00	62,699.00	257,992.00
220 Social Security Contributions	25,311.00	48,569.00	15,835.00	94,787.00
230 PSERS Retirement Contributions	113,836.00	219,580.00	73,788.00	429,748.00
250 Unemployment Compensation	788.00	1,564.00	629.00	3,173.00
260 Workers' Compensation	1,687.00	3,673.00	1,908.00	7,851.00
Total Personnel Services – Employee Benefits	\$227,250.00	\$382,982.00	\$154,859.00	\$793,551.00
300 Purchased Professional and Technical Services				
350 Security / Safety Services	2,132.00	1,968.00		4,100.00
Total Purchased Professional and Technical Services	\$2,132.00	\$1,968.00		\$4,100.00
500 Other Purchased Services				
530 Communications	471.00	435.00		1,171.00
580 Travel	734.00	678.00		1,412.00
Total Other Purchased Services	\$1,205.00	\$1,113.00		\$2,583.00
600 <u>Supplies</u>				
610 General Supplies	2,300.00	2,121.00	2,102.00	6,523.00
650 Supplies & Fees – Technology Related	19,602.00	18,094.00		37,696.00
Total Supplies	\$21,902.00	\$20,215.00	\$2,102.00	\$44,219.00
800 Other Objects				
810 Dues and Fees	918.00	359.00		1,277.00
Total Other Objects	\$918.00	\$359.00		\$1,277.00
Total 2100 Support Services – Students	\$571,387.00	\$1,037,460.00	\$419,769.00	\$2,123,647.00

LEA : 103024753 Highlands SD

Printed 12/30/2024 10:08:51 AM

General Fund (10)

Page - 4 of 46

2110 Supervision of Student Services	Elementary	<u>Secondary</u>	Federal	Total
100 Personnel Services – Salaries				
100 Personnel Services – Salaries	45,233.00	395,090.00		440,323.00
Total Personnel Services – Salaries	\$45,233.00	\$395,090.00		\$440,323.00
200 Personnel Services – Employee Benefits				
210 Group Insurance – Contracted Provider	14,391.00	55,246.00		69,637.00
220 Social Security Contributions	3,334.00	29,594.00		32,928.00
230 PSERS Retirement Contributions	15,236.00	134,199.00		149,435.00
250 Unemployment Compensation	131.00	827.00		958.00
260 Workers' Compensation	397.00	1,764.00		2,161.00
Total Personnel Services – Employee Benefits	\$33,489.00	\$221,630.00		\$255,119.00
500 Other Purchased Services				
530 Communications	107.00	99.00		206.00
Total Other Purchased Services	\$107.00	\$99.00		\$206.00
600 <u>Supplies</u>				
610 General Supplies	119.00	109.00		228.00
650 Supplies & Fees – Technology Related	11,174.00	10,314.00		21,488.00
Total Supplies	\$11,293.00	\$10,423.00		\$21,716.00
800 <u>Other Objects</u>				
810 Dues and Fees	388.00	359.00		747.00
Total Other Objects	\$388.00	\$359.00		\$747.00
Total 2110 Supervision of Student Services	\$90,510.00	\$627,601.00		\$718,111.00

LEA : 103024753 Highlands SD

Printed 12/30/2024 10:08:51 AM

General Fund (10)

Page - 5 of 46

2111 Supervision of Student Services – Head of Component	Elementary	<u>Secondary</u>	Federal	<u>Total</u>
100 Personnel Services – Salaries				
100 Personnel Services – Salaries	45,233.00	395,090.00		440,323.00
Total Personnel Services – Salaries	\$45,233.00	\$395,090.00		\$440,323.00
200 Personnel Services – Employee Benefits				
210 Group Insurance – Contracted Provider	14,391.00	55,246.00		69,637.00
220 Social Security Contributions	3,334.00	29,594.00		32,928.00
230 PSERS Retirement Contributions	15,236.00	134,199.00		149,435.00
250 Unemployment Compensation	131.00	827.00		958.00
260 Workers' Compensation	397.00	1,764.00		2,161.00
Total Personnel Services – Employee Benefits	\$33,489.00	\$221,630.00		\$255,119.00
500 Other Purchased Services				
530 Communications	107.00	99.00		206.00
Total Other Purchased Services	\$107.00	\$99.00		\$206.00
600 <u>Supplies</u>				
610 General Supplies	119.00	109.00		228.00
650 Supplies & Fees – Technology Related	11,174.00	10,314.00		21,488.00
Total Supplies	\$11,293.00	\$10,423.00		\$21,716.00
800 Other Objects				
810 Dues and Fees	388.00	359.00		747.00
Total Other Objects	\$388.00	\$359.00		\$747.00
Total 2111 Supervision of Student Services – Head of Component	\$90,510.00	\$627,601.00		\$718,111.00

LEA : 103024753 Highlands SD

Printed 12/30/2024 10:08:51 AM

General Fund (10)

Page - 6 of 46

2120 Guidance Services	<u>Elementary</u>	Secondary	Federal	<u>Total</u>
100 Personnel Services – Salaries				
100 Personnel Services – Salaries	180,250.00	204,061.00	219,046.00	603,357.00
Total Personnel Services – Salaries	\$180,250.00	\$204,061.00	\$219,046.00	\$603,357.00
200 Personnel Services – Employee Benefits				
210 Group Insurance – Contracted Provider	52,838.00	45,287.00	62,699.00	160,824.00
220 Social Security Contributions	13,386.00	15,055.00	15,835.00	44,276.00
230 PSERS Retirement Contributions	61,840.00	67,471.00	73,788.00	203,099.00
250 Unemployment Compensation	323.00	584.00	629.00	1,536.00
260 Workers' Compensation	626.00	1,445.00	1,908.00	3,979.00
Total Personnel Services – Employee Benefits	\$129,013.00	\$129,842.00	\$154,859.00	\$413,714.00
300 Purchased Professional and Technical Services				
350 Security / Safety Services	2,132.00	1,968.00		4,100.00
Total Purchased Professional and Technical Services	\$2,132.00	\$1,968.00		\$4,100.00
600 <u>Supplies</u>				
610 General Supplies	1,782.00	1,644.00		3,426.00
650 Supplies & Fees – Technology Related	3,556.00	3,283.00		6,839.00
Total Supplies	\$5,338.00	\$4,927.00		\$10,265.00
Total 2120 Guidance Services	\$316,733.00	\$340,798.00	\$373,905.00	\$1,031,436.00

LEA : 103024753 Highlands SD

Printed 12/30/2024 10:08:51 AM

General Fund (10)				
2130 Attendance Services	Elementary	<u>Secondary</u>	Federal	<u>Total</u>
100 Personnel Services – Salaries 100 Personnel Services – Salaries				66,306.00
Total Personnel Services – Salaries				\$66,306.00
200 Personnel Services – Employee Benefits 210 Group Insurance – Contracted Provider 220 Social Security Contributions 230 PSERS Retirement Contributions 250 Unemployment Compensation 260 Workers' Compensation				69.00 5,072.00 22,544.00 192.00 583.00
Total Personnel Services – Employee Benefits				\$28,460.00
500 Other Purchased Services 530 Communications Total Other Purchased Services				265.00 \$265.00
600 <u>Supplies</u>				
610 General Supplies			2,102.00	2,102.00
Total Supplies			\$2,102.00	\$2,102.00
Total 2130 Attendance Services			\$2,102.00	\$97,133.00

LEA : 103024753 Highlands SD

Printed 12/30/2024 10:08:51 AM

General Fund (10)

Page - 8 of 46

2140 Psychological Services	<u>Elementary</u>	Secondary	Federal	<u>Total</u>
100 Personnel Services – Salaries				
100 Personnel Services – Salaries	92,497.00	31,672.00	43,762.00	167,931.00
Total Personnel Services – Salaries	\$92,497.00	\$31,672.00	\$43,762.00	\$167,931.00
200 Personnel Services – Employee Benefits				
210 Group Insurance – Contracted Provider	18,399.00	9,063.00		27,462.00
220 Social Security Contributions	8,591.00	3,920.00		12,511.00
230 PSERS Retirement Contributions	36,760.00	17,910.00		54,670.00
250 Unemployment Compensation	334.00	153.00		487.00
260 Workers' Compensation	664.00	464.00		1,128.00
Total Personnel Services – Employee Benefits	\$64,748.00	\$31,510.00		\$96,258.00
500 Other Purchased Services				
530 Communications	364.00	336.00		700.00
580 Travel	734.00	678.00		1,412.00
Total Other Purchased Services	\$1,098.00	\$1,014.00		\$2,112.00
600 <u>Supplies</u>				
610 General Supplies	399.00	368.00		767.00
650 Supplies & Fees – Technology Related	4,872.00	4,497.00		9,369.00
Total Supplies	\$5,271.00	\$4,865.00		\$10,136.00
800 Other Objects				
810 Dues and Fees	530.00			530.00
Total Other Objects	\$530.00			\$530.00
Total 2140 Psychological Services	\$164,144.00	\$69,061.00	\$43,762.00	\$276,967.00

LEA : 103024753 Highlands SD

Printed 12/30/2024 10:08:51 AM

General Fund (10)

```
Page - 9 of 46
```

2200 Support Services – Instructional Staff	<u>Elementary</u>	<u>Secondary</u>	<u>Federal</u>	<u>Total</u>
100 Personnel Services – Salaries				
100 Personnel Services – Salaries	118,037.00	278,620.00		396,657.00
Total Personnel Services – Salaries	\$118,037.00	\$278,620.00		\$396,657.00
200 Personnel Services – Employee Benefits				
210 Group Insurance – Contracted Provider	20,098.00	40,179.00		60,277.00
220 Social Security Contributions	8,699.00	21,018.00		29,717.00
230 PSERS Retirement Contributions	39,224.00	93,956.00		133,180.00
240 Tuition Reimbursement	14,507.00	12,007.00		26,514.00
250 Unemployment Compensation	358.00	828.00		1,186.00
260 Workers' Compensation	1,075.00	2,013.00		3,088.00
Total Personnel Services – Employee Benefits	\$83,961.00	\$170,001.00		\$253,962.00
300 Purchased Professional and Technical Services				
329 Professional Educational Services – Other	702.00	648.00		1,350.00
360 Employee Training and Development Services	4,144.00	4,072.00	1,580.00	9,796.00
Total Purchased Professional and Technical Services	\$4,846.00	\$4,720.00	\$1,580.00	\$11,146.00
500 Other Purchased Services				
530 Communications	137.00	127.00		264.00
580 Travel	868.00	359.00	1,836.00	3,063.00
Total Other Purchased Services	\$1,005.00	\$486.00	\$1,836.00	\$3,327.00
600 <u>Supplies</u>				
610 General Supplies	886.00			886.00
650 Supplies & Fees – Technology Related	2,546.00	2,920.00		5,466.00
Total Supplies	\$3,432.00	\$2,920.00		\$6,352.00
800 Other Objects				
810 Dues and Fees	306.00	283.00		589.00
Total Other Objects	\$306.00	\$283.00		\$589.00
Total 2200 Support Services – Instructional Staff	\$211,587.00	\$457,030.00	\$3,416.00	\$672,033.00

LEA: 103024753 Highlands SD

Printed 12/30/2024 10:08:51 AM

Page - 10 of 46

General Fund (10)				
2220 Technology Support Services	Elementary	<u>Secondary</u>	<u>Federal</u>	<u>Total</u>
100 Personnel Services – Salaries				
100 Personnel Services – Salaries	1,792.00	2,000.00	3,7	92.00
Total Personnel Services – Salaries	\$1,792.00	\$2,000.00	\$3,7	92.00
200 Personnel Services – Employee Benefits				
220 Social Security Contributions	73.00	211.00	2	284.00
230 PSERS Retirement Contributions	340.00		3	840.00
250 Unemployment Compensation	3.00	8.00		11.00
260 Workers' Compensation	5.00	15.00	:	20.00
Total Personnel Services – Employee Benefits	\$421.00	\$234.00	\$6	55.00
Total 2220 Technology Support Services	\$2,213.00	\$2,234.00	\$4,4	47.00

LEA : 103024753 Highlands SD

Printed 12/30/2024 10:08:51 AM

Page - 11 of 46

General Fund (10)				
2250 School Library Services	Elementary	<u>Secondary</u>	Federal T	<u>lotal</u>
100 Personnel Services – Salaries				
100 Personnel Services – Salaries	113,205.00	117,537.00	230,74	2.00
Total Personnel Services – Salaries	\$113,205.00	\$117,537.00	\$230,74	2.00
200 Personnel Services – Employee Benefits				
210 Group Insurance – Contracted Provider	20,098.00	16,683.00	36,78	1.00
220 Social Security Contributions	8,470.00	8,839.00	17,30	9.00
230 PSERS Retirement Contributions	38,530.00	39,996.00	78,52	6.00
250 Unemployment Compensation	349.00	355.00	70-	4.00
260 Workers' Compensation	1,060.00	1,077.00	2,13	7.00
Total Personnel Services – Employee Benefits	\$68,507.00	\$66,950.00	\$135,45	7.00
600 <u>Supplies</u>				
610 General Supplies	886.00		88	6.00
650 Supplies & Fees – Technology Related	2,546.00	2,920.00	5,46	6.00
Total Supplies	\$3,432.00	\$2,920.00	\$6,35	2.00
Total 2250 School Library Services	\$185,144.00	\$187,407.00	\$372,55	1.00

LEA : 103024753 Highlands SD

Printed 12/30/2024 10:08:51 AM

General Fund (10)

Page - 12 of 46

2260 Instruction and Curriculum Development Services	Elementary	<u>Secondary</u>	Federal <u>Total</u>
100 <u>Personnel Services – Salaries</u>			
100 Personnel Services – Salaries	3,040.00	159,083.00	162,123.00
Total Personnel Services – Salaries	\$3,040.00	\$159,083.00	\$162,123.00
200 Personnel Services – Employee Benefits			
210 Group Insurance – Contracted Provider		23,496.00	23,496.00
220 Social Security Contributions	156.00	11,968.00	12,124.00
230 PSERS Retirement Contributions	354.00	53,960.00	54,314.00
250 Unemployment Compensation	6.00	465.00	471.00
260 Workers' Compensation	10.00	921.00	931.00
Total Personnel Services – Employee Benefits	\$526.00	\$90,810.00	\$91,336.00
500 Other Purchased Services			
530 Communications	137.00	127.00	264.00
580 Travel	205.00	190.00	395.00
Total Other Purchased Services	\$342.00	\$317.00	\$659.00
800 Other Objects			
810 Dues and Fees	306.00	283.00	589.00
Total Other Objects	\$306.00	\$283.00	\$589.00
Total 2260 Instruction and Curriculum Development Services	\$4,214.00	\$250,493.00	\$254,707.00

LEA : 103024753 Highlands SD

Printed 12/30/2024 10:08:51 AM

General Fund (10)

Page - 13 of 46

2270 Instructional Staff Professional Development Services	Elementary	<u>Secondary</u>	Federal	<u>Total</u>
200 Personnel Services – Employee Benefits				
240 Tuition Reimbursement	14,507.00	12,007.00		26,514.00
Total Personnel Services – Employee Benefits	\$14,507.00	\$12,007.00		\$26,514.00
300 Purchased Professional and Technical Services				
329 Professional Educational Services – Other	702.00	648.00		1,350.00
360 Employee Training and Development Services	4,144.00	4,072.00	1,580.00	9,796.00
Total Purchased Professional and Technical Services	\$4,846.00	\$4,720.00	\$1,580.00	\$11,146.00
500 Other Purchased Services				
580 Travel	663.00	169.00	1,836.00	2,668.00
Total Other Purchased Services	\$663.00	\$169.00	\$1,836.00	\$2,668.00
Total 2270 Instructional Staff Professional Development Services	\$20,016.00	\$16,896.00	\$3,416.00	\$40,328.00

LEA : 103024753 Highlands SD

Printed 12/30/2024 10:08:51 AM

General Fund (10)

Page - 14 of 46

2300 Support Services – Administration	<u>Elementary</u>	<u>Secondary</u>	Federal	<u>Total</u>
100 Personnel Services – Salaries				
100 Personnel Services – Salaries	392,137.00	423,122.00		1,292,216.00
Total Personnel Services – Salaries	\$392,137.00	\$423,122.00		\$1,292,216.00
200 Personnel Services – Employee Benefits				
210 Group Insurance – Contracted Provider	76,336.00	61,026.00		205,358.00
220 Social Security Contributions	29,263.00	31,614.00		95,736.00
230 PSERS Retirement Contributions	128,005.00	140,350.00		412,612.00
250 Unemployment Compensation	1,104.00	844.00		2,075.00
260 Workers' Compensation	2,194.00	1,999.00		5,951.00
Total Personnel Services – Employee Benefits	\$236,902.00	\$235,833.00		\$721,732.00
300 Purchased Professional and Technical Services				
310 Official / Administrative Services				5,673.00
330 Other Professional Services340 Technical Services				207,181.00 1,323.00
Total Purchased Professional and Technical Services				\$214,177.00
400 Purchased Property Services				φ21 4 ,177.00
440 Rentals	748.00	2,338.00		3,086.00
Total Purchased Property Services	\$748.00	\$2,338.00		\$3,086.00
500 Other Purchased Services	• ••••••	+_,		<i>vvvvvvvvvvvvvv</i>
520 Insurance – General				41,273.00
530 Communications	10,587.00	30,258.00		41,109.00
549 Other Advertising/Public Relations		,		22,215.00
580 Travel	9,070.00	6,943.00	311.00	28,490.00
Total Other Purchased Services	\$19,657.00	\$37,201.00	\$311.00	\$133,087.00
600 <u>Supplies</u>				
610 General Supplies	8,581.00	12,508.00	104.00	54,325.00
630 Food	517.00			517.00
650 Supplies & Fees – Technology Related				34,419.00
Total Supplies	\$9,098.00	\$12,508.00	\$104.00	\$89,261.00
800 Other Objects				
810 Dues and Fees	1,840.00	1,375.00		36,775.00
820 Claims and Judgments Against the LEA				3,000.00
890 Miscellaneous Expenditures				100.00
Total Other Objects	\$1,840.00	\$1,375.00		\$39,875.00
Total 2300 Support Services – Administration	\$660,382.00	\$712,377.00	\$415.00	\$2,493,434.00

LEA : 103024753 Highlands SD

General Fund (10)				
2310 Board Services	<u>Elementary</u>	<u>Secondary</u>	Federal	<u>Total</u>
100 <u>Personnel Services – Salaries</u> 100 Personnel Services – Salaries				10,000.00
Total Personnel Services – Salaries				\$10,000.00
 200 Personnel Services – Employee Benefits 220 Social Security Contributions 230 PSERS Retirement Contributions 250 Unemployment Compensation 260 Workers' Compensation 				746.00 3,400.00 29.00 88.00
Total Personnel Services – Employee Benefits				\$4,263.00
300 Purchased Professional and Technical Services 330 Other Professional Services				1,551.00
Total Purchased Professional and Technical Services				\$1,551.00
 500 <u>Other Purchased Services</u> 520 Insurance – General 549 Other Advertising/Public Relations 580 Travel 				41,145.00 22,215.00 2,740.00
Total Other Purchased Services				\$66,100.00
600 <u>Supplies</u> 610 General Supplies 650 Supplies & Fees – Technology Related				3,824.00 2,700.00 \$6,524.00
Total Supplies 800 Other Objects				\$0,524.00
810 Dues and Fees 820 Claims and Judgments Against the LEA 890 Miscellaneous Expenditures				17,080.00 3,000.00 100.00
Total Other Objects				\$20,180.00
Total 2310 Board Services				\$108,618.00

LEA : 103024753 Highlands SD

Printed 12/30/2024 10:08:51 AM

Page - 16 of 46

General Fund (10)				
2330 Tax Assessment and Collection Services	Elementary	<u>Secondary</u>	Federal	<u>Total</u>
100 <u>Personnel Services – Salaries</u> 100 Personnel Services – Salaries				33,738.00
Total Personnel Services – Salaries				\$33,738.00
 200 Personnel Services – Employee Benefits 220 Social Security Contributions 250 Unemployment Compensation 260 Workers' Compensation 				2,581.00 98.00 297.00
Total Personnel Services – Employee Benefits				\$2,976.00
 300 Purchased Professional and Technical Services 310 Official / Administrative Services 330 Other Professional Services 				5,673.00 65,282.00
Total Purchased Professional and Technical Services				\$70,955.00
500 Other Purchased Services 520 Insurance – General 530 Communications				128.00 264.00
Total Other Purchased Services				\$392.00
 600 <u>Supplies</u> 610 General Supplies 650 Supplies & Fees – Technology Related 				1,622.00 4,359.00
Total Supplies				\$5,981.00
Total 2330 Tax Assessment and Collection Services				\$114,042.00

LEA : 103024753 Highlands SD

General Fund (10)				
2350 Legal and Accounting Services	Elementary	Secondary	Federal	<u>Total</u>
300 Purchased Professional and Technical Services				
330 Other Professional Services				140,348.00
Total Purchased Professional and Technical Services				\$140,348.00
Total 2350 Legal and Accounting Services				\$140,348.00

LEA : 103024753 Highlands SD

Printed 12/30/2024 10:08:51 AM

General Fund (10)

Page - 18 of 46

2360 Office of the Superintendent / Executive Director Services	<u>Elementary</u>	<u>Secondary</u>	<u>Federal</u>	<u>Total</u>
100 <u>Personnel Services – Salaries</u>				
100 Personnel Services – Salaries				433,219.00
Total Personnel Services – Salaries				\$433,219.00
200 Personnel Services – Employee Benefits				
210 Group Insurance – Contracted Provider				67,996.00
220 Social Security Contributions				31,532.00
230 PSERS Retirement Contributions				140,857.00
260 Workers' Compensation				1,373.00
Total Personnel Services – Employee Benefits				\$241,758.00
300 Purchased Professional and Technical Services				
340 Technical Services				1,323.00
Total Purchased Professional and Technical Services				\$1,323.00
500 Other Purchased Services				
530 Communications	1,741.00	1,608.00		3,349.00
580 Travel				9,426.00
Total Other Purchased Services	\$1,741.00	\$1,608.00		\$12,775.00
600 <u>Supplies</u>				
610 General Supplies				27,686.00
650 Supplies & Fees – Technology Related				27,360.00
Total Supplies				\$55,046.00
800 Other Objects				
810 Dues and Fees				14,433.00
Total Other Objects				\$14,433.00
Total 2360 Office of the Superintendent / Executive Director Services	\$1,741.00	\$1,608.00		\$758,554.00

LEA : 103024753 Highlands SD

Printed 12/30/2024 10:08:51 AM

General Fund (10)

```
Page - 19 of 46
```

2380 Office of the Principal Services	Elementary	<u>Secondary</u>	Federal	<u>Total</u>
100 Personnel Services – Salaries				
100 Personnel Services – Salaries	392,137.00	423,122.00		815,259.00
Total Personnel Services – Salaries	\$392,137.00	\$423,122.00		\$815,259.00
200 Personnel Services – Employee Benefits				
210 Group Insurance – Contracted Provider	76,336.00	61,026.00		137,362.00
220 Social Security Contributions	29,263.00	31,614.00		60,877.00
230 PSERS Retirement Contributions	128,005.00	140,350.00		268,355.00
250 Unemployment Compensation	1,104.00	844.00		1,948.00
260 Workers' Compensation	2,194.00	1,999.00		4,193.00
Total Personnel Services – Employee Benefits	\$236,902.00	\$235,833.00		\$472,735.00
400 Purchased Property Services				
440 Rentals	748.00	2,338.00		3,086.00
Total Purchased Property Services	\$748.00	\$2,338.00		\$3,086.00
500 Other Purchased Services				
530 Communications	8,846.00	28,650.00		37,496.00
580 Travel	9,070.00	6,943.00	311.00	16,324.00
Total Other Purchased Services	\$17,916.00	\$35,593.00	\$311.00	\$53,820.00
600 <u>Supplies</u>				
610 General Supplies	8,581.00	12,508.00	104.00	21,193.00
630 Food	517.00			517.00
Total Supplies	\$9,098.00	\$12,508.00	\$104.00	\$21,710.00
800 Other Objects				
810 Dues and Fees	1,840.00	1,375.00		3,215.00
Total Other Objects	\$1,840.00	\$1,375.00		\$3,215.00
Total 2380 Office of the Principal Services	\$658,641.00	\$710,769.00	\$415.00	\$1,369,825.00

LEA : 103024753 Highlands SD Printed 12/30/2024 10:08:51 AM				Page - 20 of 46
				1 uge 20 01 40
General Fund (10)				
2390 Other Administration Services	Elementary	<u>Secondary</u>	Federal	<u>Total</u>
800 Other Objects				
810 Dues and Fees				2,047.00
Total Other Objects				\$2,047.00
Total 2390 Other Administration Services				\$2,047.00

LEA : 103024753 Highlands SD

Printed 12/30/2024 10:08:51 AM

General Fund (10)

2400 Support Services – Pupil Health	Elementary	<u>Secondary</u>	Federal	<u>Total</u>
100 Personnel Services – Salaries				
100 Personnel Services – Salaries				225,543.00
Total Personnel Services – Salaries				\$225,543.00
200 Personnel Services – Employee Benefits				
210 Group Insurance – Contracted Provider				28,450.00
220 Social Security Contributions				17,113.00
230 PSERS Retirement Contributions				74,779.00
250 Unemployment Compensation 260 Workers' Compensation				603.00 1,847.00
Total Personnel Services – Employee Benefits				\$122,792.00
				φ122,192.00
300 <u>Purchased Professional and Technical Services</u>				045 007 00
330 Other Professional Services 390 Other Purchased Professional and Technical Services				215,037.00 104,278.00
				,
Total Purchased Professional and Technical Services				\$319,315.00
400 <u>Purchased Property Services</u>				040.00
430 Repairs and Maintenance Services				210.00
Total Purchased Property Services				\$210.00
500 Other Purchased Services				
580 Travel				135.00
Total Other Purchased Services				\$135.00
600 <u>Supplies</u>				
610 General Supplies				2,895.00
650 Supplies & Fees – Technology Related				4,126.00
Total Supplies				\$7,021.00
Total 2400 Support Services – Pupil Health				\$675,016.00

LEA : 103024753 Highlands SD

Printed 12/30/2024 10:08:51 AM

Page - 22 of 46

General Fund (10)				
2420 Medical Services	Elementary	<u>Secondary</u>	<u>Federal</u>	<u>Total</u>
 300 Purchased Professional and Technical Services 330 Other Professional Services 390 Other Purchased Professional and Technical Services 				215,037.00 104,278.00
Total Purchased Professional and Technical Services				\$319,315.00
500 <u>Other Purchased Services</u> 580 Travel				16.00
Total Other Purchased Services				\$16.00
Total 2420 Medical Services				\$319,331.00

LEA : 103024753 Highlands SD

Printed 12/30/2024 10:08:51 AM

Page - 23 of 46

General Fund (10)				
2440 Nursing Services	Elementary	<u>Secondary</u>	<u>Federal</u>	<u>Total</u>
100 Personnel Services – Salaries 100 Personnel Services – Salaries				225,543.00
Total Personnel Services – Salaries				\$225,543.00
 200 Personnel Services – Employee Benefits 210 Group Insurance – Contracted Provider 220 Social Security Contributions 230 PSERS Retirement Contributions 250 Unemployment Compensation 260 Workers' Compensation 				28,450.00 17,113.00 74,779.00 603.00 1,847.00
Total Personnel Services – Employee Benefits				\$122,792.00
400 Purchased Property Services 430 Repairs and Maintenance Services Total Purchased Property Services				210.00 \$210.00
500 <u>Other Purchased Services</u> 580 Travel				119.00
Total Other Purchased Services				\$119.00
 600 <u>Supplies</u> 610 General Supplies 650 Supplies & Fees – Technology Related 				2,895.00 4,126.00
Total Supplies				\$7,021.00
Total 2440 Nursing Services				\$355,685.00

LEA : 103024753 Highlands SD

Printed 12/30/2024 10:08:51 AM

General Fund (10)

2500 Support Services – Business	Elementary	Secondary	Federal	Total
100 Personnel Services – Salaries				0.40,000,00
100 Personnel Services – Salaries				348,966.00
Total Personnel Services – Salaries				\$348,966.00
200 Personnel Services – Employee Benefits 210 Group Insurance – Contracted Provider 220 Social Security Contributions 230 PSERS Retirement Contributions 250 Unemployment Compensation 260 Workers' Compensation				35,728.00 25,993.00 113,120.00 972.00 2,359.00
Total Personnel Services – Employee Benefits				\$178,172.00
300 Purchased Professional and Technical Services 330 Other Professional Services				154,101.00
Total Purchased Professional and Technical Services				\$154,101.00
500 <u>Other Purchased Services</u> 530 Communications Total Other Purchased Services				22,156.00 \$22,156.00
600 <u>Supplies</u>				+ , · • • • • •
610 General Supplies 650 Supplies & Fees – Technology Related				10,026.00 39,100.00
Total Supplies				\$49,126.00
800 <u>Other Objects</u> 810 Dues and Fees				1,223.00
Total Other Objects				\$1,223.00
Total 2500 Support Services – Business				\$753,744.00

Printed 12/30/2024 10:08:51 AM

Page - 25 of 46

General Fund (10)				
2510 Fiscal Services	<u>Elementary</u>	<u>Secondary</u>	<u>Federal</u>	<u>Total</u>
100 Personnel Services – Salaries				
100 Personnel Services – Salaries				274,998.00
Total Personnel Services – Salaries				\$274,998.00
200 Personnel Services – Employee Benefits 210 Group Insurance – Contracted Provider 220 Social Security Contributions 230 PSERS Retirement Contributions 250 Unemployment Compensation 260 Workers' Compensation				1,662.00 20,726.00 88,897.00 757.00 1,712.00
Total Personnel Services – Employee Benefits				\$113,754.00
 300 <u>Purchased Professional and Technical Services</u> 330 Other Professional Services 				154,101.00
Total Purchased Professional and Technical Services				\$154,101.00
500 Other Purchased Services				
530 Communications				22,156.00
Total Other Purchased Services				\$22,156.00
 600 <u>Supplies</u> 610 General Supplies 650 Supplies & Fees – Technology Related 				5,157.00 39,100.00
Total Supplies				\$44,257.00
800 <u>Other Objects</u> 810 Dues and Fees				1,223.00
Total Other Objects				\$1,223.00
Total 2510 Fiscal Services				\$610,489.00

LEA : 103024753 Highlands SD

Printed 12/30/2024 10:08:51 AM

General Fund (10)

Page - 26 of 46

2511 Supervision of Fiscal Services - Head of Component	Elementary	<u>Secondary</u>	<u>Federal</u>	Total
100 Personnel Services – Salaries				
100 Personnel Services – Salaries				274,998.00
Total Personnel Services – Salaries				\$274,998.00
200 Personnel Services – Employee Benefits				
210 Group Insurance – Contracted Provider				1,662.00
220 Social Security Contributions				20,726.00
230 PSERS Retirement Contributions				88,897.00 757.00
250 Unemployment Compensation 260 Workers' Compensation				1,712.00
Total Personnel Services – Employee Benefits				\$113,754.00
300 Purchased Professional and Technical Services				¢110,101100
330 Other Professional Services				154,101.00
Total Purchased Professional and Technical Services				\$154,101.00
500 Other Purchased Services				φ13 4 ,101.00
530 Communications				22,156.00
Total Other Purchased Services				\$22,156.00
600 <u>Supplies</u>				• • • • • • •
610 General Supplies				5,157.00
650 Supplies & Fees – Technology Related				39,100.00
Total Supplies				\$44,257.00
800 Other Objects				
810 Dues and Fees				1,223.00
Total Other Objects				\$1,223.00
Total 2511 Supervision of Fiscal Services - Head of Component				\$610,489.00

LEA : 103024753 Highlands SD

Printed 12/30/2024 10:08:51 AM

Page - 27 of 46

General Fund (10)				
2530 Warehousing and Distributing Services	Elementary	<u>Secondary</u>	<u>Federal</u>	<u>Total</u>
100 Personnel Services – Salaries				
100 Personnel Services – Salaries				6,736.00
Total Personnel Services – Salaries				\$6,736.00
200 Personnel Services – Employee Benefits				
210 Group Insurance – Contracted Provider				4,674.00
220 Social Security Contributions				503.00
230 PSERS Retirement Contributions				1,704.00
250 Unemployment Compensation				20.00
260 Workers' Compensation				59.00
Total Personnel Services – Employee Benefits				\$6,960.00
Total 2530 Warehousing and Distributing Services				\$13,696.00

LEA : 103024753 Highlands SD

Printed 12/30/2024 10:08:51 AM

Page - 28 of 46

General Fund (10)				
2540 Printing, Publishing and Duplicating Services	Elementary	<u>Secondary</u>	Federal	<u>Total</u>
100 <u>Personnel Services – Salaries</u> 100 Personnel Services – Salaries				67,232.00
Total Personnel Services – Salaries				\$67,232.00
200Personnel Services – Employee Benefits210Group Insurance – Contracted Provider220Social Security Contributions230PSERS Retirement Contributions250Unemployment Compensation260Workers' Compensation				29,392.00 4,764.00 22,519.00 195.00 588.00
Total Personnel Services – Employee Benefits				\$57,458.00
600 <u>Supplies</u> 610 General Supplies				4,869.00
Total Supplies				\$4,869.00
Total 2540 Printing, Publishing and Duplicating Services				\$129,559.00

LEA : 103024753 Highlands SD

Printed 12/30/2024 10:08:51 AM

General Fund (10)

Page - 29 of 46

2600 Operation and Maintenance of Plant Services	Elementary	<u>Secondary</u>	Federal	Total
100 Personnel Services – Salaries				
100 Personnel Services – Salaries				1,835,152.00
Total Personnel Services – Salaries				\$1,835,152.00
200 Personnel Services – Employee Benefits 210 Group Insurance – Contracted Provider 220 Social Security Contributions 230 PSERS Retirement Contributions 250 Unemployment Compensation 260 Workers' Compensation				330,503.00 136,033.00 620,266.00 2,530.00 11,400.00
Total Personnel Services – Employee Benefits				\$1,100,732.00
300 Purchased Professional and Technical Services 340 Technical Services				62,614.00
Total Purchased Professional and Technical Services				\$62,614.00
 400 Purchased Property Services 410 Cleaning Services 420 Utility Services 430 Repairs and Maintenance Services 440 Rentals 490 Other Purchased Property Services 				91,882.00 48,694.00 258,472.00 6,804.00 88.00
Total Purchased Property Services				\$405,940.00
 500 Other Purchased Services 523 General Property and Liability Insurance 530 Communications 580 Travel 				158,035.00 4,158.00 190.00
Total Other Purchased Services				\$162,383.00
 600 <u>Supplies</u> 610 General Supplies 620 Energy 650 Supplies & Fees – Technology Related 	97,027.00	91,779.00		188,806.00 427,904.00 14,327.00
Total Supplies	\$97,027.00	\$91,779.00		\$631,037.00
 700 <u>Property</u> 758 Capitalized Technology Software - Original 762 Capitalized Equipment - Replacement 				4,299.00 9,934.00
Total Property				\$14,233.00
800 <u>Other Objects</u> 810 Dues and Fees				2,313.00
Total Other Objects				\$2,313.00
Total 2600 Operation and Maintenance of Plant Services	\$97,027.00	\$91,779.00		\$4,214,404.00

LEA : 103024753 Highlands SD

Printed 12/30/2024 10:08:51 AM

General Fund (10)

Page - 30 of 46

2610 Supervision of Operation and Maintenance of Plant Services	Elementary	<u>Secondary</u>	Federal	Total
100 Personnel Services – Salaries				00 507 00
100 Personnel Services – Salaries				96,597.00
Total Personnel Services – Salaries				\$96,597.00
200 Personnel Services – Employee Benefits				
210 Group Insurance – Contracted Provider				28,248.00
220 Social Security Contributions				7,041.00
230 PSERS Retirement Contributions				32,163.00
250 Unemployment Compensation				280.00
260 Workers' Compensation				843.00
Total Personnel Services – Employee Benefits				\$68,575.00
500 Other Purchased Services				
530 Communications				1,055.00
Total Other Purchased Services				\$1,055.00
600 <u>Supplies</u>				
610 General Supplies	402.00	372.00		774.00
Total Supplies	\$402.00	\$372.00		\$774.00
Total 2610 Supervision of Operation and Maintenance of Plant Services	\$402.00	\$372.00		\$167,001.00

LEA : 103024753 Highlands SD

Page - 31 of 46

2611 Supervision of Operation and Maintenance of Plant Services – Head of Component	Elementary	<u>Secondary</u>	Federal	<u>Total</u>
100 <u>Personnel Services – Salaries</u>				
100 Personnel Services – Salaries				96,597.00
Total Personnel Services – Salaries				\$96,597.00
200 Personnel Services – Employee Benefits				
210 Group Insurance – Contracted Provider				28,248.00
220 Social Security Contributions				7,041.00
230 PSERS Retirement Contributions				32,163.00
250 Unemployment Compensation				280.00
260 Workers' Compensation				843.00
Total Personnel Services – Employee Benefits				\$68,575.00
500 Other Purchased Services				
530 Communications				1,055.00
Total Other Purchased Services				\$1,055.00
600 <u>Supplies</u>				
610 General Supplies	402.00	372.00		774.00
Total Supplies	\$402.00	\$372.00		\$774.00
Total 2611 Supervision of Operation and Maintenance of Plant Services – Head of Component	\$402.00	\$372.00		\$167,001.00

General Fund (10)

Page - 32 of 46

2620 Operation of Buildings Services	<u>Elementary</u>	<u>Secondary</u>	Federal	<u>Total</u>
100 Personnel Services – Salaries				
100 Personnel Services – Salaries				1,234,690.00
Total Personnel Services – Salaries				\$1,234,690.00
200 Personnel Services – Employee Benefits 210 Group Insurance – Contracted Provider 220 Social Security Contributions 230 PSERS Retirement Contributions 250 Unemployment Compensation 260 Workers' Compensation				224,258.00 91,178.00 418,058.00 753.00 7,602.00
Total Personnel Services – Employee Benefits				\$741,849.00
300 Purchased Professional and Technical Services 340 Technical Services				62,614.00
Total Purchased Professional and Technical Services				\$62,614.00
 400 Purchased Property Services 410 Cleaning Services 420 Utility Services 430 Repairs and Maintenance Services 440 Rentals 490 Other Purchased Property Services 				91,882.00 48,694.00 257,788.00 6,804.00 88.00
Total Purchased Property Services				\$405,256.00
 500 Other Purchased Services 523 General Property and Liability Insurance 530 Communications 				158,035.00 2,059.00
Total Other Purchased Services				\$160,094.00
 600 <u>Supplies</u> 610 General Supplies 620 Energy 650 Supplies & Fees – Technology Related 	87,249.00	82,752.00		170,001.00 418,205.00 9,840.00
Total Supplies	\$87,249.00	\$82,752.00		\$598,046.00
 700 <u>Property</u> 758 Capitalized Technology Software - Original 762 Capitalized Equipment - Replacement 				4,299.00 9,934.00
Total Property				\$14,233.00
800 <u>Other Objects</u> 810 Dues and Fees				2,273.00
Total Other Objects				\$2,273.00
Total 2620 Operation of Buildings Services	\$87,249.00	\$82,752.00		\$3,219,055.00

LEA : 103024753 Highlands SD

Printed 12/30/2024 10:08:51 AM

Page - 33 of 46

General Fund (10)				
2640 Care and Upkeep of Equipment Services	Elementary	<u>Secondary</u>	Federal To	otal
100 Personnel Services – Salaries 100 Personnel Services – Salaries			241,338	3.00
Total Personnel Services – Salaries			\$241,338	3.00
200Personnel Services – Employee Benefits210Group Insurance – Contracted Provider220Social Security Contributions230PSERS Retirement Contributions250Unemployment Compensation260Workers' Compensation			73,022 17,776 82,021 700 1,385	6.00 1.00 0.00
Total Personnel Services – Employee Benefits			\$174,904	1.00
400 Purchased Property Services 430 Repairs and Maintenance Services Total Purchased Property Services			684 \$68 4	4.00 4.00
600 <u>Supplies</u> 610 General Supplies 620 Energy	237.00	219.00	456 9,699	6.00 9.00
Total Supplies	\$237.00	\$219.00	\$10,155	5.00
Total 2640 Care and Upkeep of Equipment Services	\$237.00	\$219.00	\$427,081	00.1

LEA: 103024753 Highlands SD

Printed 12/30/2024 10:08:51 AM

General Fund (10)

2660 Safety and Security Services	Elementary	<u>Secondary</u>	Federal	<u>Total</u>
100 <u>Personnel Services – Salaries</u> 100 Personnel Services – Salaries				262,527.00
Total Personnel Services – Salaries				\$262,527.00
 200 Personnel Services – Employee Benefits 210 Group Insurance – Contracted Provider 220 Social Security Contributions 230 PSERS Retirement Contributions 250 Unemployment Compensation 260 Workers' Compensation 				4,975.00 20,038.00 88,024.00 797.00 1,570.00
Total Personnel Services – Employee Benefits				\$115,404.00
500 <u>Other Purchased Services</u> 530 Communications 580 Travel				1,044.00 190.00
Total Other Purchased Services				\$1,234.00
600 <u>Supplies</u> 610 General Supplies 650 Supplies & Fees – Technology Related	9,139.00	8,436.00		17,575.00 4,487.00
Total Supplies	\$9,139.00	\$8,436.00		\$22,062.00
800 <u>Other Objects</u> 810 Dues and Fees				40.00
Total Other Objects				\$40.00
Total 2660 Safety and Security Services	\$9,139.00	\$8,436.00		\$401,267.00

LEA: 103024753 Highlands SD

General Fund (10)				
2700 Student Transportation Services	Elementary	<u>Secondary</u>	<u>Federal</u>	<u>Total</u>
100 Personnel Services – Salaries 100 Personnel Services – Salaries				21,994.00
Total Personnel Services – Salaries				\$21,994.00
 200 Personnel Services – Employee Benefits 210 Group Insurance – Contracted Provider 220 Social Security Contributions 230 PSERS Retirement Contributions 250 Unemployment Compensation 260 Workers' Compensation 				4,291.00 1,615.00 7,478.00 64.00 193.00
Total Personnel Services – Employee Benefits				\$13,641.00
 300 <u>Purchased Professional and Technical Services</u> 390 Other Purchased Professional and Technical Services 				4,934.00
Total Purchased Professional and Technical Services				\$4,934.00
 500 <u>Other Purchased Services</u> 513 Contracted Carriers 516 Student Transportation Services From the IU 			51,646.00	3,361,682.00 7,107.00
Total Other Purchased Services			\$51,646.00	\$3,368,789.00
600 <u>Supplies</u> 650 Supplies & Fees – Technology Related				5,200.00
Total Supplies				\$5,200.00
Total 2700 Student Transportation Services			\$51,646.00	\$3,414,558.00

LEA: 103024753 Highlands SD

General Fund (10)				
2720 Vehicle Operation Services	<u>Elementary</u>	<u>Secondary</u>	Federal	<u>Total</u>
100 <u>Personnel Services – Salaries</u> 100 Personnel Services – Salaries				21,994.00
Total Personnel Services – Salaries				\$21,994.00
 200 Personnel Services – Employee Benefits 210 Group Insurance – Contracted Provider 220 Social Security Contributions 230 PSERS Retirement Contributions 250 Unemployment Compensation 260 Workers' Compensation 				4,291.00 1,615.00 7,478.00 64.00 193.00
Total Personnel Services – Employee Benefits				\$13,641.00
300 Purchased Professional and Technical Services 390 Other Purchased Professional and Technical Services				4,934.00
Total Purchased Professional and Technical Services				\$4,934.00
 500 <u>Other Purchased Services</u> 513 Contracted Carriers 516 Student Transportation Services From the IU 			51,646.00	3,138,052.00 7,107.00
Total Other Purchased Services			\$51,646.00	\$3,145,159.00
600 <u>Supplies</u> 650 Supplies & Fees – Technology Related				5,200.00
Total Supplies				\$5,200.00
Total 2720 Vehicle Operation Services			\$51,646.00	\$3,190,928.00

LEA : 103024753 Highlands SD

General Fund (10)				
2750 Nonpublic Transportation	<u>Elementary</u>	<u>Secondary</u>	Federal	Total
500 Other Purchased Services				
513 Contracted Carriers				223,630.00
Total Other Purchased Services				\$223,630.00
Total 2750 Nonpublic Transportation				\$223,630.00

Printed 12/30/2024 10:08:51 AM

General Fund (10)

Page - 38 of 46

2800 Support Services – Central	Elementary	<u>Secondary</u>	Federal	Total
100 Personnel Services – Salaries				
100 Personnel Services – Salaries				330,820.00
Total Personnel Services – Salaries				\$330,820.00
200 Personnel Services – Employee Benefits 210 Group Insurance – Contracted Provider 220 Social Security Contributions 230 PSERS Retirement Contributions 250 Unemployment Compensation 260 Workers' Compensation				64,119.00 24,683.00 111,380.00 947.00 2,314.00
Total Personnel Services – Employee Benefits				\$203,443.00
 300 Purchased Professional and Technical Services 340 Technical Services 390 Other Purchased Professional and Technical Services 				4,658.00 150.00
Total Purchased Professional and Technical Services				\$4,808.00
 400 <u>Purchased Property Services</u> 410 Cleaning Services 440 Rentals 				85.00 153,793.00
Total Purchased Property Services				\$153,878.00
500 Other Purchased Services 530 Communications 550 Printing and Binding 580 Travel				17,706.00 7,707.00 1,728.00
Total Other Purchased Services				\$27,141.00
600 Supplies 610 General Supplies 650 Supplies & Fees – Technology Related			47,558.00	48,142.00 351,252.00
Total Supplies			\$47,558.00	\$399,394.00
700 <u>Property</u> 758 Capitalized Technology Software - Original				40,346.00
Total Property				\$40,346.00
Total 2800 Support Services – Central			\$47,558.00	\$1,159,830.00

LEA : 103024753 Highlands SD

Printed 12/30/2024 10:08:51 AM

General Fund (10)

Page - 39 of 46

2810 Planning, Research, Development and Evaluation Services	Elementary	<u>Secondary</u>	Federal	Total
100 Personnel Services – Salaries				
100 Personnel Services – Salaries				83,169.00
Total Personnel Services – Salaries				\$83,169.00
200 Personnel Services – Employee Benefits				
210 Group Insurance – Contracted Provider				10,459.00
220 Social Security Contributions				6,192.00
230 PSERS Retirement Contributions 250 Unemployment Compensation				28,277.00 241.00
260 Workers' Compensation				732.00
Total Personnel Services – Employee Benefits				\$45,901.00
300 Purchased Professional and Technical Services				
340 Technical Services				4,658.00
Total Purchased Professional and Technical Services				\$4,658.00
400 Purchased Property Services				
410 Cleaning Services				85.00
440 Rentals				153,793.00
Total Purchased Property Services				\$153,878.00
500 Other Purchased Services				
530 Communications				16,578.00
580 Travel				1,728.00
Total Other Purchased Services				\$18,306.00
600 <u>Supplies</u>				
610 General Supplies			47 550 00	48,142.00
650 Supplies & Fees – Technology Related Total Supplies			47,558.00 \$47,558.00	351,252.00 \$399,394.00
			φ47, 336.00	\$355,354.00
700 <u>Property</u> 758 Capitalized Technology Software - Original				40,346.00
Total Property				\$40,346.00
Total 2810 Planning, Research, Development and Evaluation Services			\$47,558.00	\$745,652.00

LEA : 103024753 Highlands SD

General Fund (10)				
2820 Information Services	Elementary	<u>Secondary</u>	Federal	<u>Total</u>
500 Other Purchased Services				
530 Communications				1,128.00
550 Printing and Binding				7,707.00
Total Other Purchased Services				\$8,835.00
Total 2820 Information Services				\$8.835.00

LEA : 103024753 Highlands SD

General Fund (10)				
2822 Internal Information Services	Elementary	<u>Secondary</u>	Federal	<u>Total</u>
500 Other Purchased Services				
530 Communications				1,128.00
550 Printing and Binding				7,707.00
Total Other Purchased Services				\$8,835.00
Total 2822 Internal Information Services				\$8,835.00

LEA : 103024753 Highlands SD

Printed 12/30/2024 10:08:51 AM

Page - 42 of 46

General Fund (10)				
2830 Staff Services	Elementary	<u>Secondary</u>	Federal	<u>Total</u>
100 <u>Personnel Services – Salaries</u> 100 Personnel Services – Salaries				193,524.00
Total Personnel Services – Salaries				\$193,524.00
 200 Personnel Services – Employee Benefits 210 Group Insurance – Contracted Provider 220 Social Security Contributions 230 PSERS Retirement Contributions 250 Unemployment Compensation 260 Workers' Compensation 				51,068.00 14,426.00 65,798.00 549.00 1,115.00
Total Personnel Services – Employee Benefits				\$132,956.00
300 Purchased Professional and Technical Services 390 Other Purchased Professional and Technical Services				150.00
Total Purchased Professional and Technical Services				\$150.00
Total 2830 Staff Services				\$326,630.00

LEA: 103024753 Highlands SD

General Fund (10)				
2831 Supervision of Staff Services	Elementary	<u>Secondary</u>	Federal	Total
100 Personnel Services – Salaries				
100 Personnel Services – Salaries				193,524.00
Total Personnel Services – Salaries				\$193,524.00
200 Personnel Services – Employee Benefits				
210 Group Insurance – Contracted Provider				51,068.00
220 Social Security Contributions				14,426.00
230 PSERS Retirement Contributions				65,798.00
250 Unemployment Compensation				549.00
260 Workers' Compensation				1,115.00
Total Personnel Services – Employee Benefits				\$132,956.00
300 Purchased Professional and Technical Services				
390 Other Purchased Professional and Technical Services				150.00
Total Purchased Professional and Technical Services				\$150.00
Total 2831 Supervision of Staff Services				\$326,630.00

LEA: 103024753 Highlands SD

Printed 12/30/2024 10:08:51 AM

Page - 44 of 46

General Fund (10)				
2840 Data Processing Services	Elementary	<u>Secondary</u>	Federal	<u>Total</u>
100 Personnel Services – Salaries				
100 Personnel Services – Salaries				54,127.00
Total Personnel Services – Salaries				\$54,127.00
200 Personnel Services – Employee Benefits				
210 Group Insurance – Contracted Provider				2,592.00
220 Social Security Contributions				4,065.00
230 PSERS Retirement Contributions				17,305.00
250 Unemployment Compensation				157.00
260 Workers' Compensation				467.00
Total Personnel Services – Employee Benefits				\$24,586.00
Total 2840 Data Processing Services				\$78,713.00

LEA : 103024753 Highlands SD

General Fund (10)				
2900 Other Support Services	Elementary	<u>Secondary</u>	Federal	<u>Total</u>
500 Other Purchased Services				
595 IU Payments By Withholding				22,374.00
Total Other Purchased Services				\$22,374.00
Total 2900 Other Support Services				\$22,374.00

2023-2024 PDE-2057 Annual Financial Report - 06/30/2024 Fiscal Year End	Detail of Go	overnmental Fund Expenditur	es and Other Fina	ncing Uses - (EXP)
LEA : 103024753 Highlands SD				
Printed 12/30/2024 10:08:51 AM				Page - 46 of 46
General Fund (10)				
2910 Support Services Not Listed Elsewhere In the 2000 Series	Elementary	<u>Secondary</u>	<u>Federal</u>	<u>Total</u>
500 Other Purchased Services				
595 IU Payments By Withholding				22,374.00
Total Other Purchased Services				\$22,374.00
Total 2910 Support Services Not Listed Elsewhere In the 2000 Series				\$22,374.00

LEA: 103024753 Highlands SD

Printed 12/30/2024 10:08:59 AM	Page - 1 of 3
	-
General Fund (10)	
3000 Operation of Non-Instructional Services	Total
100 <u>Personnel Services – Salaries</u>	000.000.00
100 Personnel Services – Salaries	268,000.00
Total Personnel Services – Salaries	\$268,000.00
200 Personnel Services – Employee Benefits 210 Group Insurance – Contracted Provider 220 Social Security Contributions 230 PSERS Retirement Contributions 250 Unemployment Compensation 260 Workers' Compensation	4,727.00 21,109.00 59,200.00 742.00 1,604.00
Total Personnel Services – Employee Benefits	\$87,382.00
 300 Purchased Professional and Technical Services 330 Other Professional Services 340 Technical Services 350 Security / Safety Services 390 Other Purchased Professional and Technical Services 	41,935.00 19,799.00 4,018.00 50,763.00
Total Purchased Professional and Technical Services	\$116,515.00
400 Purchased Property Services 410 Cleaning Services 430 Repairs and Maintenance Services	583.00 37,591.00
Total Purchased Property Services	\$38,174.00
500 Other Purchased Services 510 Student Transportation Services 520 Insurance – General 530 Communications 550 Printing and Binding 580 Travel	79,246.00 12,850.00 436.00 1,179.00 4,614.00
Total Other Purchased Services	\$98,325.00
600 Supplies 610 General Supplies 650 Supplies & Fees – Technology Related	76,339.00 11,900.00
Total Supplies	\$88,239.00
700 <u>Property</u> 762 Capitalized Equipment - Replacement	80,067.00
Total Property	\$80,067.00
800 <u>Other Objects</u> 810 Dues and Fees	14,433.00
Total Other Objects	\$14,433.00
Total 3000 Operation of Non-Instructional Services	\$791,135.00

Page - 2 of 3

General Fund (10)				
3200 Student Activities	Elementary	<u>Secondary</u>	Federal	<u>Total</u>
100 Personnel Services – Salaries				
100 Personnel Services – Salaries				268,000.00
Total Personnel Services – Salaries				\$268,000.00
200 Personnel Services – Employee Benefits 210 Group Insurance – Contracted Provider 220 Social Security Contributions 230 PSERS Retirement Contributions 250 Unemployment Compensation 260 Workers' Compensation				4,727.00 21,109.00 59,200.00 742.00 1,604.00
Total Personnel Services – Employee Benefits				\$87,382.00
 300 Purchased Professional and Technical Services 330 Other Professional Services 340 Technical Services 390 Other Purchased Professional and Technical Services 				38,935.00 3,200.00 50,763.00
Total Purchased Professional and Technical Services				\$92,898.00
 400 <u>Purchased Property Services</u> 410 Cleaning Services 430 Repairs and Maintenance Services 				583.00 37,591.00
Total Purchased Property Services				\$38,174.00
 500 <u>Other Purchased Services</u> 510 Student Transportation Services 520 Insurance – General 530 Communications 550 Printing and Binding 580 Travel 				79,246.00 12,850.00 436.00 1,179.00 4,614.00
Total Other Purchased Services				\$98,325.00
 600 <u>Supplies</u> 610 General Supplies 650 Supplies & Fees – Technology Related 				62,838.00 11,900.00
Total Supplies				\$74,738.00
700 <u>Property</u> 762 Capitalized Equipment - Replacement				80,067.00
Total Property				\$80,067.00
800 <u>Other Objects</u> 810 Dues and Fees				14,433.00
Total Other Objects				\$14,433.00
Total 3200 Student Activities				\$754,017.00

LEA : 103024753 Highlands SD

Printed 12/30/2024 10:08:59 AM

Page - 3 of 3

General Fund (10)				
3300 Community Services	Elementary	<u>Secondary</u>	Federal	Total
300 Purchased Professional and Technical Services				
330 Other Professional Services			3,000.00	3,000.00
340 Technical Services				16,599.00
350 Security / Safety Services				4,018.00
Total Purchased Professional and Technical Services			\$3,000.00	\$23,617.00
600 <u>Supplies</u>				
610 General Supplies			7,485.00	13,501.00
Total Supplies			\$7,485.00	\$13,501.00
Total 3300 Community Services			\$10,485.00	\$37,118.00

LEA: 103024753 Highlands SD

Printed 12/30/2024 10:09:07 AM	Page - 1 of 4
General Fund (10)	
4000 Facilities Acquisition, Construction and Improvement Services	<u>Total</u>
300 Purchased Professional and Technical Services	
330 Other Professional Services	500.00
Total Purchased Professional and Technical Services	\$500.00
400 Purchased Property Services	
430 Repairs and Maintenance Services	92,071.00
450 Construction Services	1,537,879.00
Total Purchased Property Services	\$1,629,950.00
Total 4000 Facilities Acquisition, Construction and Improvement Services	\$1,630,450.00

2023-2024 PDE-2057 Annual Financial Report - 06/30/2024 Fiscal Year End LEA: 103024753 Highlands SD Printed 12/30/2024 10:09:07 AM

Page - 2 of 4

				-
General Fund (10)				
4200 Existing Site Improvement Services	Elementary	<u>Secondary</u>	Federal	<u>Total</u>
300 Purchased Professional and Technical Services				
330 Other Professional Services				500.00
Total Purchased Professional and Technical Services				\$500.00
Total 4200 Existing Site Improvement Services				\$500.00

2023-2024 PDE-2057 Annual Financial Report - 06/30/2024 Fiscal Year End Detail of Governmental Fund Expenditures and Other Financing Uses - (EXP) LEA : 103024753 Highlands SD Printed 12/30/2024 10:09:07 AM Page - 3 of 4 General Fund (10) 4500 Building Acquisition and Construction Services – Original and Additional **Elementary** Secondary Federal Total 400 Purchased Property Services 430 Repairs and Maintenance Services 92,071.00 \$92,071.00 **Total Purchased Property Services** Total 4500 Building Acquisition and Construction Services - Original and Additional \$92,071.00

LEA : 103024753 Highlands SD

Printed 12/30/2024 10:09:07 AM

Page - 4 of 4

General Fund (10)				
4600 Existing Building Improvement Services	<u>Elementary</u>	<u>Secondary</u>	Federal	<u>Total</u>
400 Purchased Property Services				
450 Construction Services			1,221,880.00	1,537,879.00
Total Purchased Property Services			\$1,221,880.00	\$1,537,879.00
Total 4600 Existing Building Improvement Services			\$1,221,880.00	\$1,537,879.00

LEA : 103024753 Highlands SD	
Printed 12/30/2024 10:09:13 AM	Page - 1 of 5
General Fund (10)	
5000 Other Expenditures and Financing Uses	<u>Total</u>
800 Other Objects	
830 Interest	1,314,706.00
880 Refunds of Prior Years' Receipts	12,544.00
Total Other Objects	\$1,327,250.00
900 Other Uses of Funds	
910 Redemption of Principal	2,602,475.00
Total Other Uses of Funds	\$2,602,475.00
Total 5000 Other Expenditures and Financing Uses	\$3,929,725.00

Page 115

LEA: 103024753 Highlands SD

Printed 12/30/2024 10:09:13 AM

General Fund (10)				
5100 Debt Service / Other Expenditures and Financing Uses	Elementary	<u>Secondary</u>	Federal	<u>Total</u>
800 Other Objects				
830 Interest				1,314,706.00
880 Refunds of Prior Years' Receipts				12,544.00
Total Other Objects				\$1,327,250.00
900 Other Uses of Funds				
910 Redemption of Principal				2,602,475.00
Total Other Uses of Funds				\$2,602,475.00
Total 5100 Debt Service / Other Expenditures and Financing Uses				\$3,929,725.00

LEA : 103024753 Highlands SD

Printed 12/30/2024 10:09:13 AM

General Fund (10)				
5110 Debt Service	Elementary	<u>Secondary</u>	Federal	<u>Total</u>
800 Other Objects				
830 Interest				1,289,783.00
Total Other Objects				\$1,289,783.00
900 Other Uses of Funds				
910 Redemption of Principal				2,445,000.00
Total Other Uses of Funds				\$2,445,000.00
Total 5110 Debt Service				\$3,734,783.00

2023-2024 PDE-2057 Annual Financial Report - 06/30/2024 Fiscal Year End	Detail of Governme	ental Fund Expenditures a	nd Other Financing U	ses - (EXP)
LEA : 103024753 Highlands SD				
Printed 12/30/2024 10:09:13 AM			Pa	age - 4 of 5
General Fund (10)				
5130 Refund of Prior Year Revenues / Receipts	Elementary	Secondary	Federal	<u>Total</u>
800 Other Objects				
880 Refunds of Prior Years' Receipts				12,544.00
Total Other Objects			:	\$12,544.00
Total 5130 Refund of Prior Year Revenues / Receipts			\$	\$12,544.00

LEA : 103024753 Highlands SD

Printed 12/30/2024 10:09:13 AM

Page - 5 of 5

General Fund (10)				
5140 Leases and Other Right-to-Use Arrangements	Elementary	<u>Secondary</u>	Federal	<u>Total</u>
800 Other Objects				
830 Interest				24,923.00
Total Other Objects				\$24,923.00
900 Other Uses of Funds				
910 Redemption of Principal				157,475.00
Total Other Uses of Funds				\$157,475.00
Total 5140 Leases and Other Right-to-Use Arrangements				\$182,398.00

LEA : 103024753 Highlands SD	
Printed 12/30/2024 10:09:09 AM	Page - 1 of 2
Other Capital Projects Fund (39)	
4000 Facilities Acquisition, Construction and Improvement Services	Total
400 Purchased Property Services	
450 Construction Services	20,227,251.00
Total Purchased Property Services	\$20,227,251.00
Total 4000 Facilities Acquisition. Construction and Improvement Services	\$20.227.251.00

LEA : 103024753 Highlands SD

Printed 12/30/2024 10:09:09 AM

Other Capital Projects Fund (39)				
4600 Existing Building Improvement Services	Elementary	<u>Secondary</u>	<u>Federal</u>	<u>Total</u>
400 Purchased Property Services				
450 Construction Services			854,522.00	20,227,251.00
Total Purchased Property Services			\$854,522.00	\$20,227,251.00
Total 4600 Existing Building Improvement Services			\$854,522.00	\$20,227,251.00

Summary of Governmental Fund Expenditures and Other Financing Uses - (EXPGS)

LEA : 103024753 Highlands SD

Printed 12/30/2024 10:09:17 AM

Page - 1 of 3

	<u>General Fund(10)</u>	Student Sponsored Activity Fund(21)	Public Purpose Trust(27)	<u>Other Compt Approved</u> (28)	<u>Athletic / Activity(29)</u>
1000 Instruction					
1100 Regular Programs - Elementary / Secondary	19,488,620.00				
1200 Special Programs - Elementary / Secondary	9,454,857.00				
1300 Vocational Education	484,225.00				
1400 Other Instructional Programs - Elementary / Secondary	158,651.00				
1500 Nonpublic School Programs	38,228.00				
1800 Pre-Kindergarten	569,948.00				
Total Instruction	\$30,194,529.00				
2000 Support Services					
2100 Support Services - Students	2,123,647.00				
2200 Support Services - Instructional Staff	672,033.00				
2300 Support Services - Administration	2,493,434.00				
2400 Support Services - Pupil Health	675,016.00				
2500 Support Services - Business	753,744.00				
2600 Operation and Maintenance of Plant Services	4,214,404.00				
2700 Student Transportation Services	3,414,558.00				
2800 Support Services - Central	1,159,830.00				
2900 Other Support Services	22,374.00				
Total Support Services	\$15,529,040.00				
3000 Operation of Non-Instructional Services					
3200 Student Activities	754,017.00				
3300 Community Services	37,118.00				
Total Operation of Non-Instructional Services	\$791,135.00				
4000 Facilities Acquisition, Construction and Improvement Services					
4200 Existing Site Improvement Services	500.00				
4500 Building Acquisition and Construction Services - Original and Additional	92,071.00				
4600 Existing Building Improvement Services	1,537,879.00				
Total Facilities Acquisition, Construction and Improvement Services	\$1,630,450.00				
5000 Other Expenditures and Financing Uses					
5100 Debt Service / Other Expenditures and Financing Uses	3,929,725.00				
Total Other Expenditures and Financing Uses	\$3,929,725.00				
TOTAL ACTUAL EXPENDITURES & OTHER FINANCING USES	\$52,074,879.00				

LEA: 103024753 Highlands SD

Printed 12/30/2024 10:09:17 AM

Page - 2 of 3

	<u>Capital Reserve (690.</u> Capital Reserve (1431)(32) 1850)(31)	Other Capital Projects Fund(39)	Debt Service(40)	Permanent(90)
1000 Instruction				
1100 Regular Programs - Elementary / Secondary				
1200 Special Programs - Elementary / Secondary				
1300 Vocational Education				
1400 Other Instructional Programs - Elementary / Secondary				
1500 Nonpublic School Programs				
1800 Pre-Kindergarten				
Total Instruction				
2000 Support Services				
2100 Support Services - Students				
2200 Support Services - Instructional Staff				
2300 Support Services - Administration				
2400 Support Services - Pupil Health				
2500 Support Services - Business				
2600 Operation and Maintenance of Plant Services				
2700 Student Transportation Services				
2800 Support Services - Central				
2900 Other Support Services				
Total Support Services				
3000 <u>Operation of Non-Instructional Services</u> 3200 Student Activities				
3300 Community Services				
Total Operation of Non-Instructional Services				
4000 Facilities Acquisition, Construction and Improvement Services 4200 Existing Site Improvement Services				
4500 Building Acquisition and Construction Services - Original and Additional				
4600 Existing Building Improvement Services		20,227,251.00		
Total Facilities Acquisition, Construction and Improvement Services		\$20,227,251.00		
5000 <u>Other Expenditures and Financing Uses</u> 5100 Debt Service / Other Expenditures and Financing Uses				
Total Other Expenditures and Financing Uses				
TOTAL ACTUAL EXPENDITURES & OTHER FINANCING USES		\$20,227,251.00		

LEA : 103024753 Highlands SD

Printed 12/30/2024 10:09:17 AM

Page - 3 of 3

1000 Instruction	
1100 Regular Programs - Elementary / Secondary	19,488,620.00
1200 Special Programs - Elementary / Secondary	9,454,857.00
1300 Vocational Education	484,225.00
1400 Other Instructional Programs - Elementary / Secondary	158,651.00
1500 Nonpublic School Programs	38,228.00
1800 Pre-Kindergarten	569,948.00
Total Instruction	\$30,194,529.00
2000 Support Services	
2100 Support Services - Students	2,123,647.00
2200 Support Services - Instructional Staff	672,033.00
2300 Support Services - Administration	2,493,434.00
2400 Support Services - Pupil Health	675,016.00
2500 Support Services - Business	753,744.00
2600 Operation and Maintenance of Plant Services	4,214,404.00
2700 Student Transportation Services	3,414,558.00
2800 Support Services - Central	1,159,830.00
2900 Other Support Services	22,374.00
Total Support Services	\$15,529,040.00
3000 Operation of Non-Instructional Services	
3200 Student Activities	754,017.00
3300 Community Services	37,118.00
Total Operation of Non-Instructional Services	\$791,135.00
4000 Facilities Acquisition, Construction and Improvement Services	
4200 Existing Site Improvement Services	500.00
4500 Building Acquisition and Construction Services - Original and Additional	92,071.00
4600 Existing Building Improvement Services	21,765,130.00
Total Facilities Acquisition, Construction and Improvement Services	\$21,857,701.00
5000 Other Expenditures and Financing Uses	
5100 Debt Service / Other Expenditures and Financing Uses	3,929,725.00
Total Other Expenditures and Financing Uses	\$3,929,725.00

TOTAL ACTUAL EXPENDITURES & OTHER FINANCING USES

\$72,302,130.00

<u>Total</u>

LEA: 103024753 Highlands SD

Printed 12/30/2024 10:09:28 AM

PSERS Salary Data (Salary Data should relate to the General Fund only)

Amount Description	Amount
Total Salary Base for salaries subject to PSERS withholding	20,314,983.00
Total Federally Funded salaries subject to PSERS withholding	5,943,553.00

Title I Expenditure Data

Amount Description	Amount
Expenditures Funded with Current Title I Funds	993,951.00
Expenditures Funded with Carry over Title I Funds	51,608.00
Total Title I Expenditure Data	\$1,045,559.00

Title IV Revenue Data

Amount Description	Amount
Revenue from Title IV-A-1: Student Support and Academic Enrichment Grants	74,884.00

2023-2024 F	PDE-2057 Annual Financial Report - 06/30/2024 Fiscal Year End	Current Expenditures for Special Education - (CESE)
LEA : 10302	24753 Highlands SD	
Printed 12/3	0/2024 10:09:30 AM	Page - 1 of 1
1.	Current Special Education Expenditures within Function 1000 See list of exclusions in the note below.	7,551,160.00
2.	Current Special Education Expenditures within Function 2000 See list of exclusions in the note below.	2,795,782.00
2A.	<u>Current Special Education Expenditures within Sub-Function 2100</u> This data should also be included in line 2 above. See list of exclusions in the note below.	1,709,961.00
2B.	Current Special Education Expenditures within Sub-Function 2200 This data should also be included in line 2 above. See list of exclusions in the note below.	65,725.00
2C.	<u>Current Special Education Expenditures within Sub-Function 2700</u> This data should also be included in line 2 above. See list of exclusions in the note below.	1,020,096.00
3.	<u>Current Special Education Expenditures within Sub-Function 3100</u> See list of exclusions in the note below.	
4.	Current Special Education Expenditures within Sub-Function 3200 See list of exclusions in the note below.	
Note: The (Current Special Education Expenditure amounts for each line should be calculated as follows:	

- * Include the total expenditures for special education costs from all governmental funds and the food service fund 51 for the function/sub-function requested
- * Exclude data from sub-functions: 1243,1450,1500,1600,1807,2280,2450,2750,2990
- * Exclude data from objects: 322,511,512,516,561,562,564,566,592,593,594,595,596,597,700,830,899

Page - 1 of 1

Benefits for Staff Relative to Collective Bargaining Agreements

	OBJECT	COVERED	NOT COVERED	ΤΟΤΑΙ
10 General Fund	No Self Insurance data to report			
	211 Medical Insurance	3,503,794.00	305,506.00	3,809,300.0
	212 Dental Insurance	180,632.00	17,538.00	198,170.0
	215 Eye Care Insurance			
	216 Prescription Insurance			
	271 Self-Insurance Medical Benefits			
	272 Self-Insurance Dental Benefits			
	275 Self-Insurance Eye Care Benefits			
	276 Self-Insurance Prescription Benefits			
	FUND TOTAL	\$3,684,426.00	\$323,044.00	\$4,007,470.0
50 Enterprise Fund	No Self Insurance data to report			
	211 Medical Insurance			
	212 Dental Insurance			
	215 Eye Care Insurance			
	216 Prescription Insurance			
	271 Self-Insurance Medical Benefits			
	272 Self-Insurance Dental Benefits			
	275 Self-Insurance Eye Care Benefits			
	276 Self-Insurance Prescription Benefits			
	FUND TOTAL			
60 Internal Service Fund	No Self Insurance data to report			
	211 Medical Insurance			
	212 Dental Insurance			
	215 Eye Care Insurance			
	216 Prescription Insurance			
	271 Self-Insurance Medical Benefits			
	272 Self-Insurance Dental Benefits			
	275 Self-Insurance Eye Care Benefits			
	276 Self-Insurance Prescription Benefits			
	FUND TOTAL			
Total of All Funds		\$3,684,426.00	\$323,044.00	\$4,007,470.0

LEA : 103024753 Highlands SD

Printed 12/30/2024 10:09:36 AM

Page - 1 of 1

Function	Special Education (Prior Year)	Nonspecial Education (Prior Year)	Total (Prior Year)	Special Education (Current Year)	Nonspecial Education (Current Year)	Total (Current Year)
2120 Guidance Services	166,084.00	664,337.00	830,421.00	206,287.00	825,149.00	1,031,436.00
2140 Psychological Services	9,743.00	185,115.00	194,858.00	13,848.00	263,119.00	276,967.00
2150 Speech Pathology and Audiology Services						
2160 Social Work Services						
2260 Instruction and Curriculum Development Services	17,792.00	160,126.00	177,918.00	25,471.00	229,236.00	254,707.00
2350 Legal and Accounting Services	9,879.00	88,911.00	98,790.00	7,017.00	133,331.00	140,348.00
2420 Medical Services		510,284.00	510,284.00		319,331.00	319,331.00
2440 Nursing Services	31,745.00	285,701.00	317,446.00	35,568.00	320,117.00	355,685.00
2700 Student Transportation Services	1,133,237.00	2,014,644.00	3,147,881.00	1,229,241.00	2,185,317.00	3,414,558.00
Total	\$1,368,480.00	\$3,909,118.00	\$5,277,598.00	\$1,517,432.00	\$4,275,600.00	\$5,793,032.00

LEA : 103024753 Highlands SD

Printed 12/30/2024 10:09:39 AM

Page - 1 of 3

(PRINCIPAL AMOUNTS ONLY)

GOVERNMENTAL FUNDS/ ACTIVITIES	General Short-Term Obligation Borrowing Bonds/Notes	Authority Building Obligations Arrangements	Extended Term Financing Agreements	Other Long Term Debt/Liabilities	OPEB, Comp Abs, Net Pension Liab	Total
1. Debt at Beginning of Fiscal Year	35,475,000.00	595,905.00			64,086,254.00	100,157,159.00
2. Additional Debt Incurred During Year					19,081.00	19,081.00
3. Retirements and Repayments	2,445,000.00	157,475.00			5,375,055.00	7,977,530.00
4. Debt at End of Fiscal Year	33,030,000.00	438,430.00			58,730,280.00	92,198,710.00
5. Accreted Interest at End Of Fiscal Year						
6. Total Debt and Accreted Interest	33,030,000.00	438,430.00			58,730,280.00	92,198,710.00
7. Current Portion P&I - Due within 1 year	2,985,866.00	182,398.00				3,168,264.00
8. Interest Paid during current fiscal year	1,289,783.00	24,923.00				1,314,706.00

(PRINCIPAL AMOUNTS ONLY)

PROPRIETARY FUNDS	Short-Term Borrowing	General Obligation Bonds/Notes	Authority Building Obligations	Leases, Other Right to Use Arrangements	Extended Term Financing Agreements	Other Long Term Debt/Liabilities	OPEB, Comp Abs, Net Pension Liab	Total
1. Debt at Beginning of Fiscal Year							1,195,616.00	1,195,616.00
2. Additional Debt Incurred During Year							41,485.00	41,485.00
3. Retirements and Repayments								
4. Debt at End of Fiscal Year							1,237,101.00	1,237,101.00
5. Accreted Interest at End Of Fiscal Year								
6. Total Debt and Accreted Interest							1,237,101.00	1,237,101.00
7. Current Portion P&I - Due within 1 year								

8. Interest Paid during current fiscal year

LEA: 103024753 Highlands SD

Printed 12/30/2024 10:09:39 AM

Page - 2 of 3

Total Principal and Interest Payments Made by Your School - All Funds

Function	Fund		Principal (910)	Principal (920)	Interest (830)	Total (Principal +Interest)	
5110	10	General Fund	2,445,000.00		1,289,783.00	3,734,783.00	
5110	20	Special Revenue Funds					
5110	30	Capital Projects Funds					
5110	40	Debt Service Fund					
5110	90	Permanent Fund					
5120	10	General Fund					
5120	20	Special Revenue Funds					
5120	30	Capital Projects Funds					
5120	40	Debt Service Fund					
5140	10	General Fund	157,475.00		24,923.00	182,398.00	
140	20	Special Revenue Funds					
140	30	Capital Projects Funds					
140	40	Debt Service Fund					
140	90	Permanent Fund					
	Total Debt	Payments - Governmental Funds	\$2,602,475.00		\$1,314,706.00	\$3,917,181.00	
unction	Fund		Principal (910)	Principal (920)	Interest (830)	Total (Principal +Interest)	
5110	50	Enterprise Fund					
5110	60	Internal Service Fund					
5120	50	Enterprise Fund					
5120	60	Internal Service Fund					
5140	50	Enterprise Fund					
5140	60	Internal Service Fund					
	Total De	ebt Payments - Proprietary Funds					

LEA : 103024753 Highlands SD

Printed 12/30/2024 10:09:39 AM

Page - 3 of 3

Debt Details Governmental Funds/ Activities			Principal Am	Current Portion			
Debt Category	Debt Issue Date (MM/YYYY)	Debt at Beginning of Fiscal Year	Additions	Reductions / Repayments	Debt at End of Fiscal Year	Due Within One Year (Principal and	Interest Paid During Fiscal Year
General Obligation Bonds/Notes – CIB	06/2023	21,580,000.00			21,580,000.00	1,099,950.00	742,766.00
General Obligation Bonds/Notes – CIB	05/2018	10,425,000.00		5,000.00	10,420,000.00	841,754.00	486,972.00
General Obligation Bonds/Notes – CIB	06/2012	3,470,000.00		2,440,000.00	1,030,000.00	1,044,162.00	60,045.00
Leases and Other Right to Use Arrangements		595,905.00		157,475.00	438,430.00	182,398.00	24,923.00
Other Post-Employment Benefits (OPEB)		9,698,916.00		297,173.00	9,401,743.00	l i i i i i i i i i i i i i i i i i i i	
Net Pension Liability		53,846,928.00		5,077,882.00	48,769,046.00	l .	
Compensated Absences		540,410.00	19,081.00		559,491.00	l i i i i i i i i i i i i i i i i i i i	
Totals for Debt Entered:		\$100,157,159.00	\$19,081.00	\$7,977,530.00	\$92,198,710.00	\$3,168,264.00	\$1,314,706.00
<u>Bond Details</u> <u>Proprietary Funds</u>		Principal Amounts Only				Current Portion	
Debt Category	Debt Issue Date (MM/YYYY)	Debt at Beginning of Fiscal Year	Additions	Reductions / Repayments	Debt at End of Fiscal Year	Due Within One Year (Principal and	Interest Paid During Fiscal Year
Other Post-Employment Benefits (OPEB)		47,544.00	603.00		48,147.00		
Net Pension Liability		1,148,072.00	40,882.00		1,188,954.00	I Contraction of the second	
Totals for Debt Entered:		\$1,195,616.00	\$41,485.00		\$1,237,101.00	l i i i i i i i i i i i i i i i i i i i	

LEA : 103024753 Highlands SD

Printed 12/30/2024 10:09:42 AM

General Fund (10)

Page -	1	of	1
· • 9•		•••	

Section 1: Tuition/Purchased Services as Reported within Expenditure Detail	Amount		
Tuition Reported in General Fund Expenditures 1000-560	5,362,441.00		
Purchased Services in General Fund Expenditures 1000-594 and 1000-597			
Section 1 Total	\$5,362,441.00		
Section 2: Tuition Paid to Institution Types During Fiscal Year	Tuition Paid For Nonspecial Education	Tuition Paid For Special Education	Total
1 1306 Institutions			
2 Institutionalized Children's Programs			
3 Juveniles Incarcerated in Adult Facilities			
4 Residential Treatment Facilities			
5 Other Local Education Agencies		101,850.00	101,850.00
6 Brick and Mortar Charter Schools	287,201.00	502,738.00	789,939.00
7 Cyber Charter Schools	520,449.00	911,036.00	1,431,485.00
8 Career and Technology Centers	483,376.00		483,376.00
9 Approved Private Schools		546,254.00	546,254.00
10 PA Chartered Schools for the Deaf and Blind			
11 Private Residential Rehabilitative Institutions			
12 Juvenile Detention Centers			
13 Special Program Jointures			
14 Other Tuition Not Included Elsewhere In This Section		2,009,537.00	2,009,537.00
Section 2 Total	\$1,291,026.00	\$4,071,415.00	\$5,362,441.00

LEA : 103024753 Highlands SD	
Printed 12/30/2024 10:09:47 AM	Page - 1 of 2
Food Service / Cafeteria Operations Fund (51)	
3000 Operation of Non-Instructional Services	Total
100 Personnel Services – Salaries	
100 Personnel Services – Salaries	434,606.00
Total Personnel Services – Salaries	\$434,606.00
200 Personnel Services – Employee Benefits	
210 Group Insurance – Contracted Provider	22,401.00
220 Social Security Contributions	32,717.00
230 PSERS Retirement Contributions	146,820.00
250 Unemployment Compensation	1,451.00
260 Workers' Compensation	4,193.00
299 All Other Employee Benefits	1,481.00
Total Personnel Services – Employee Benefits	\$209,063.00
300 Purchased Professional and Technical Services	
390 Other Purchased Professional and Technical Services	5,171.00
Total Purchased Professional and Technical Services	\$5,171.00
400 Purchased Property Services	
430 Repairs and Maintenance Services	35,229.00
Total Purchased Property Services	\$35,229.00
600 <u>Supplies</u>	
610 General Supplies	41,134.00
630 Food	709,394.00
650 Supplies & Fees – Technology Related	2,366.00
Total Supplies	\$752,894.00
700 Property	
740 Depreciation	14,085.00
Total Property	\$14,085.00
800 <u>Other Objects</u>	
810 Dues and Fees	928.00
880 Refunds of Prior Years' Receipts	83,061.00
Total Other Objects	\$83,989.00
Total 3000 Operation of Non-Instructional Services	\$1,535,037.00
	• • • • • • • • •

LEA : 103024753 Highlands SD

Printed 12/30/2024 10:09:47 AM

Food Service / Cafeteria Operations Fund (51)

Page - 2 of 2

3100 Food Services	<u>Elementary</u>	<u>Secondary</u>	Federal	<u>Total</u>
100 Personnel Services – Salaries				
100 Personnel Services – Salaries				434,606.00
Total Personnel Services – Salaries				\$434,606.00
200 Personnel Services – Employee Benefits				
210 Group Insurance – Contracted Provider				22,401.00
220 Social Security Contributions				32,717.00
230 PSERS Retirement Contributions				146,820.00
250 Unemployment Compensation				1,451.00
260 Workers' Compensation				4,193.00
299 All Other Employee Benefits				1,481.00
Total Personnel Services – Employee Benefits				\$209,063.00
300 Purchased Professional and Technical Services				
390 Other Purchased Professional and Technical Services				5,171.00
Total Purchased Professional and Technical Services				\$5,171.00
400 Purchased Property Services				
430 Repairs and Maintenance Services				35,229.00
Total Purchased Property Services				\$35,229.00
600 <u>Supplies</u>				
610 General Supplies				41,134.00
630 Food			122,384.00	709,394.00
650 Supplies & Fees – Technology Related				2,366.00
Total Supplies			\$122,384.00	\$752,894.00
700 Property				
740 Depreciation				14,085.00
Total Property				\$14,085.00
800 Other Objects				
810 Dues and Fees				928.00
880 Refunds of Prior Years' Receipts				83,061.00
Total Other Objects				\$83,989.00
Total 3100 Food Services			\$122,384.00	\$1,535,037.00

Summary of Proprietary Fund Expenses and Other Financing Uses - (ICRS)

LEA : 103024753 Highlands SD

Printed 12/30/2024 10:09:51 AM

Page - 1 of 1

	Food Service(51) Child Care Operations(52)	Other Enterprise(58)	Internal Service(60)	Total
3000 <u>Operation of Non-Instructional Services</u> 3100 Food Services	1,535,037.00			1,535,037.00
Total Operation of Non-Instructional Services	\$1,535,037.00			\$1,535,037.00
TOTAL ACTUAL EXPENDITURES & OTHER FINANCING USES	\$1,535,037.00			\$1,535,037.00

LEA: 103024753 Highlands SD

Printed 12/30/2024 10:09:57 AM

Page -	1 0	of	1
--------	-----	----	---

Fund	School	School Number	Local Personnel	Local Nonpersonnel	State Personnel	State Nonpersonnel	Federal Personnel	Federal Nonpersonnel	Total Explanation
10									
	Highlands Early Childhood Center	182	960,250.00	260,229.00	1,623,335.00	439,926.00	625,009.00	64,925.00	3,973,674.00
	Highlands El Sch	191	2,713,749.00	735,429.00	4,587,685.00	1,243,268.00	1,766,329.00	183,483.00	11,229,943.00
	Highlands MS	7202	2,764,777.00	749,258.00	4,673,949.00	1,266,646.00	1,799,542.00	186,933.00	11,441,105.00
	Highlands SHS	5153	3,298,249.00	893,829.00	5,575,802.00	1,511,049.00	2,146,769.00	223,002.00	13,648,700.00
Total			9,737,025.00	2,638,745.00	16,460,771.00	4,460,889.00	6,337,649.00	658,343.00	40,293,422.00